

GemBuilder for C

Version 6.3



INTELLECTUAL PROPERTY OWNERSHIP

This documentation is furnished for informational use only and is subject to change without notice. GemStone Systems, Inc. assumes no responsibility or liability for any errors or inaccuracies that may appear in this documentation.

This documentation, or any part of it, may not be reproduced, displayed, photocopied, transmitted, or otherwise copied in any form or by any means now known or later developed, such as electronic, optical, or mechanical means, without express written authorization from GemStone Systems, Inc.

Warning: This computer program and its documentation are protected by copyright law and international treaties. Any unauthorized copying or distribution of this program, its documentation, or any portion of it, may result in severe civil and criminal penalties, and will be prosecuted under the maximum extent possible under the law.

The software installed in accordance with this documentation is copyrighted and licensed by GemStone Systems, Inc. under separate license agreement. This software may only be used pursuant to the terms and conditions of such license agreement. Any other use may be a violation of law.

Use, duplication, or disclosure by the Government is subject to restrictions set forth in the Commercial Software -Restricted Rights clause at 52.227-19 of the Federal Acquisitions Regulations (48 CFR 52.227-19) except that the government agency shall not have the right to disclose this software to support service contractors or their subcontractors without the prior written consent of GemStone Systems, Inc.

This software is provided by GemStone Systems, Inc. and contributors "as is" and any expressed or implied warranties, including, but not limited to, the implied warranties of merchantability and fitness for a particular purpose are disclaimed. In no event shall GemStone Systems, Inc. or any contributors be liable for any direct, indirect, incidental, special, exemplary, or consequential damages (including, but not limited to, procurement of substitute goods or services; loss of use, data, or profits; or business interruption) however caused and on any theory of liability, whether in contract, strict liability, or tort (including negligence or otherwise) arising in any way out of the use of this software, even if advised of the possibility of such damage.

COPYRIGHTS

This software product, its documentation, and its user interface @ 1986-2008 GemStone Systems, Inc. All rights reserved by GemStone Systems, Inc.

PATENTS

GemStone is covered by U.S. Patent Number 6,256,637 "Transactional virtual machine architecture", Patent Number 6,360,219 "Object queues with concurrent updating", and Patent Number 6,567,905 "Generational Garbage Collector". GemStone may also be covered by one or more pending United States patent applications.

TRADEMARKS

GemStone, **GemBuilder**, **GemConnect**, and the GemStone logos are trademarks or registered trademarks of GemStone Systems, Inc. in the United States and other countries.

UNIX is a registered trademark of The Open Group in the United States and other countries.

Sun, Sun Microsystems, Solaris, and SunOS are trademarks or registered trademarks of Sun Microsystems, Inc. All SPARC trademarks are used under license and are trademarks or registered trademarks of SPARC International, Inc. SPARCstation is licensed exclusively to Sun Microsystems, Inc. Products bearing SPARC trademarks are based upon an architecture developed by Sun Microsystems, Inc.

HP and HP-UX are registered trademarks of Hewlett Packard Company.

Intel and Pentium are registered trademarks of Intel Corporation in the United States and other countries.

Microsoft, MS, Windows, Windows 2000, Windows XP, and Windows 20003 are registered trademarks of Microsoft Corporation in the United States and other countries.

Linux is a registered trademark of Linus Torvalds and others.

Red Hat and all Red Hat-based trademarks and logos are trademarks or registered trademarks of Red Hat, Inc. in the United States and other countries.

AIX and POWER4 are trademarks or registered trademarks of International Business Machines Corporation.

Other company or product names mentioned herein may be trademarks or registered trademarks of their respective owners. Trademark specifications are subject to change without notice. All terms mentioned in this documentation that are known to be trademarks or service marks have been appropriately capitalized to the best of our knowledge; however, GemStone cannot attest to the accuracy of all trademark information. Use of a term in this documentation should not be regarded as affecting the validity of any trademark or service mark.

GemStone Systems, Inc.

1260 NW Waterhouse Avenue, Suite 200 Beaverton, OR 97006

GemStone Systems, Inc.

Preface

About This Manual

This manual describes GemBuilder for C — a set of C functions that provide a bridge between your application's C code and the application's database controlled by GemStone®. These GemBuilder functions provide your C program with complete access to a GemStone database of objects, and to a virtual machine on which to execute GemStone Smalltalk code.

Assumptions

This manual assumes you are familiar with the GemStone Smalltalk programming language, as described in the *GemStone Programming Guide*. In addition, you must know the C programming language, as described in Kernighan and Ritchie's *The C Programming Language* (Prentice Hall, 1978). Finally, you should be familiar with your C compiler, as described in its user documentation.

This manual assumes that the GemStone database system has been correctly installed on your host computer as described in the *System Administration Guide for GemStone/S*, and that your system meets the requirements listed in the *GemStone Installation Guide*.

April 2008

GemStone Systems, Inc.

iii

How This Manual is Organized

Chapter 1, "Introduction," describes the GemBuilder functions in general, and how they are used in application development with GemStone.

Chapter 2, "Building Applications with GemBuilder for C," introduces the two versions of GemBuilder and explains how to build applications that bind to GemBuilder.

Chapter 3, "Writing C Functions To Be Called from GemStone," describes how to implement "user action" routines that can be called from GemStone Smalltalk methods.

Chapter 4, "Compiling and Linking," describes how to compile and link your C applications and user actions, and how to install them in a GemStone environment prior to execution.

Chapter 5, "GemBuilder C Functions — A Reference Guide," provides a detailed description of each GemBuilder function, including: synopsis (syntax), parameters, return value, a general description of what the function does, one or more examples of its use, and a list of related GemBuilder functions.

Conventions

In examples, system output is shown in monospace typeface, while commands you type are shown in **bold** typeface. Place holders that are meant to be replaced with real values are shown in *italic* typeface. For example:

```
% startstone myStone
startstone[Info]:
   GEMSTONE_SYS_CONF=/user1/gemstone/data/system.conf
   GEMSTONE_EXE_CONF=/user1/gemstone/data/system.conf
```

Other Useful Documents

For more information about the GemStone data management system and its development tools, see the *GemStone Programming Guide*. The *System Administration Guide for GemStone/S* provides information on running and administering a GemStone installation.

GemStone Systems, Inc.

April 2008

iv

Technical Support

GemStone provides several sources for product information and support. The product-specific manuals and online help provide extensive documentation, and should always be your first source of information. GemStone Technical Support engineers will refer you to these documents when applicable.

GemStone Web Site: http://support.gemstone.com

GemStone's Technical Support website provides a variety of resources to help you use GemStone products. Use of this site requires an account, but registration is free of charge. To get an account, just complete the Registration Form, found in the same location. You'll be able to access the site as soon as you submit the web form.

The following types of information are provided at this web site:

Help Request allows designated support contacts to submit new requests for technical assistance and to review or update previous requests.

Documentation for GemStone/S is provided in PDF format. This is the same documentation that is included with your GemStone/S product.

Release Notes and **Install Guides** for your product software are provided in PDF format in the Documentation section.

Downloads and **Patches** provide code fixes and enhancements that have been developed after product release. Most code fixes and enhancements listed on the GemStone Web site are available for direct downloading.

Bugnotes, in the Learning Center section, identify performance issues or error conditions that you may encounter when using a GemStone product. A bugnote describes the cause of the condition, and, when possible, provides an alternative means of accomplishing the task. In addition, bugnotes identify whether or not a fix is available, either by upgrading to another version of the product, or by applying a patch. Bugnotes are updated regularly.

TechTips, also in the Learning Center section, provide information and instructions for topics that usually relate to more effective or efficient use of GemStone products. Some Tips may contain code that can be downloaded for use at your site.

Community Links provide customer forums for discussion of GemStone product issues.

Technical information on the GemStone Web site is reviewed and updated regularly. We recommend that you check this site on a regular basis to obtain the

April 2008

GemStone Systems, Inc.

V

latest technical information for GemStone products. We also welcome suggestions and ideas for improving and expanding our site to better serve you.

You may need to contact Technical Support directly for the following reasons:

- Your technical question is not answered in the documentation.
- You receive an error message that directs you to contact GemStone Technical Support.
- You want to report a bug.
- You want to submit a feature request.

Questions concerning product availability, pricing, keyfiles, or future features should be directed to your GemStone account manager.

When contacting GemStone Technical Support, please be prepared to provide the following information:

- Your name, company name, and GemStone/S license number
- The GemStone product and version you are using
- The hardware platform and operating system you are using
- A description of the problem or request
- Exact error message(s) received, if any

Your GemStone support agreement may identify specific individuals who are responsible for submitting all support requests to GemStone. If so, please submit your information through those individuals. All responses will be sent to authorized contacts only.

For non-emergency requests, the support website is the preferred way to contact Technical Support. Only designated support contacts may submit help requests via the support website. If you are a designated support contact for your company, or the designated contacts have changed, please contact us to update the appropriate user accounts.

Email: support@gemstone.com

Telephone: (800) 243-4772 or (503) 533-3503

Requests for technical assistance may also be submitted by email or by telephone. We recommend you use telephone contact only for more serious requests that require immediate evaluation, such as a production system that is nonoperational. In these cases, please also submit your request via the web or email, including pertinent details such error messages and relevant log files.

GemStone Systems, Inc.

If you are reporting an emergency by telephone, select the option to transfer your call to the technical support administrator, who will take down your customer information and immediately contact an engineer.

Non-emergency requests received by telephone will be placed in the normal support queue for evaluation and response.

24x7 Emergency Technical Support

GemStone offers, at an additional charge, 24x7 emergency technical support. This support entitles customers to contact us 24 hours a day, 7 days a week, 365 days a year, if they encounter problems that cause their production application to go down, or that have the potential to bring their production application down. For more details, contact your GemStone account manager.

GemStone Systems, Inc.

vii

viii

- |

GemStone Systems, Inc.

Contents

Chapter 1. Introduction

1.1 GemBuilder Application Overview
Deciding Where to Do the Work
Representing GemStone Objects in C
Smalltalk Access to Objects
Calling C Functions from Smalltalk Methods4
The GemBuilder Functions
1.2 Session Control
Starting and Stopping GemBuilder
Remote Login Setup
Logging In and Out
Transaction Management
Committing a Transaction
Aborting a Transaction
Controlling Transactions Manually
1.3 Representing Objects in C
GemStone-defined Object Mnemonics
Converting Between Special Objects and C Values
Byte-swizzling of Binary Floating-point Values

April 2008

GemStone Systems, Inc.

ix

1.4 Manipulating Objects in GemStone	12
Sending Messages to GemStone Objects	12
Executing Code in GemStone	13
Interrupting GemStone Execution	
Modification of Classes	15
1.5 Manipulating Objects Through Structural Access	
Direct Access to Metadata	
Byte Objects	17
Pointer Objects	
Nonsequenceable Collections (NSC Objects)	20
1.6 Creating Objects	21
1.7 Fetching and Storing Objects	22
Efficient Fetching and Storing with Object Traversal	22
How Object Traversal Works	23
The Object Traversal Functions	
Efficient Fetching And Storing with Path Access	
Path Representations	25
1.8 Nonblocking Functions	26
1.9 Operating System Considerations	27
Interrupt Handling in Your GemBuilder Application	27
Executing Host File Access Methods	28
1.10 Error Handling and Recovery	29
Polling for Errors	29
Error Jump Buffers	
The Call Stack	
GemStone System Errors	
1.11 Garbage Collection	31
1.12 Preparing to Execute GemStone Applications	32
GemStone Environment Variables	33

Chapter 2. Building Applications with GemBuilder for C

35

2.1 GciRpc and GciLnk										•	 •							•		•	35
Use GciRpc for Debugging										•	 •							•		•	36
Use GciLnk for Performance.										•	 •							•		•	36
Multiple GemStone Sessions.	•	•	•	•		•	•	•	•	•	 •	•	•	•	•	•	•	•	•	•	36

GemStone Systems, Inc.

April 2008

X

-

2.2 The GemBuilder Shared Libraries	36
2.3 Binding to GemBuilder at Run Time	37
Building the Application	37
Searching for the Library	38
How UNIX Matches Search Names with Shared Library F	iles.38
How Windows Matches Search Names with DLL Files	38

Chapter 3. Writing C Functions To Be Called from GemStone

A	1
4	
-	_

3.1 Shared User Action Libraries
3.2 How User Actions Work
3.3 Developing User Actions
Write the User Action Functions
Create a User Action Library
The gciua.hf Header File
The Initialization and Shutdown Functions
Compiling and Linking Shared Libraries
Using Existing User Actions in a User Action Library 46
Using Third-party C Code With a User Action Library 47
Loading User Actions
Loading User Action Libraries At Run Time
Specifying the User Action Library
Creating User Actions in Your C Application
Verify That Required User Actions Have Been Installed 49
Write the Code That Calls Your User Actions
Remote User Actions
Limit on Circular Calls Among User Actions and Smalltalk 50
Debug the User Action
3.4 Executing User Actions
Choosing Between Session and Application User Actions 51
Running User Actions with Applications.
With an RPC Application
With a Linked Application
Running User Actions with Gems
Running User Actions with Applications and Gems

GemStone Systems, Inc.

xi

Chapter 4. Compiling and Linking

4.1 Development Environment and Standard Libraries
4.2 Compiling C Source Code for GemStone
The C++ Compiler
Compilation Options
Compilation Command Lines
4.3 Linking C Object Code with GemStone
Risk of Database Corruption
GemStone Link Files
The Linker
Link Options
Command Line Assumptions
Linking Applications That Bind to GemBuilder at Run Time $$. 63
Linking User Actions into Shared Libraries 63

Chapter 5. GemBuilder C Functions — A Reference Guide

xii

GemStone Systems, Inc.

April 2008

GCI_ALIGN
GciAppendBytes
GciAppendChars
GciAppendOops
GciBegin
GCI_BOOL_TO_OOP
GciCallInProgress
GciCheckAuth
GCI_CHR_TO_OOP 100
GciClampedTrav
GciClampedTraverseObjs
GciClassMethodForClass
GciClassNamedSize
GciClearStack
GciCompress
GciCommit
GciContinue
GciContinueWith
GciCreateByteObj
GciCreateOopObj
GciCTimeToDateTime
GciDateTimeToCTime
GciDbgEstablish
GciDirtyObjsInit
GciDirtySaveObjs
GciEnableSignaledErrors
GciEncodedLongToOop
GciErr
GciExecute
GciExecuteFromContext
GciExecuteStr
GciExecuteStrFromContext 143
GciExecuteStrTrav
GciFetchByte
GciFetchBytes
GciFetchChars
GciFetchClass
GciFetchDateTime
GciFetchNamedOop 157

xiii

L

April 2008

xiv

- |

GciLongToOop
GCI_LONG_TO_OOP 224
GciMoreTraversal
GciNbAbort
GciNbBegin
GciNbClampedTrav
GciNbClampedTraverseObjs 232
GciNbCommit
GciNbContinue
GciNbContinueWith
GciNbEnd
GciNbExecute
GciNbExecuteStr
GciNbExecuteStrFromContext
GciNbExecuteStrTrav
GciNbMoreTraversal
GciNbPerform
GciNbPerformNoDebug
GciNbPerformTrav
GciNbStoreTrav
GciNbStoreTravDo
GciNbStoreTravDoTrav 258
GciNbTraverseObjs
GciNewByteObj
GciNewCharObj
GciNewDateTime
GciNewOop
GciNewOops
GciNewOopUsingObjRep
GciNewString
GciNewSymbol
GciNscIncludesOop
GciObjExists
GciObjInCollection
GciObjRepSize
GCI_OOP_IS_BOOL
GCI_OOP_IS_SMALL_INT
GCI_OOP_IS_SPECIAL
GciOopToBool

xv

L

GCI_OOP_TO_BOOL	
GciOopToChr	
GCI_OOP_TO_CHR	285
GciOopToEncodedLong	
GciOopToFlt	288
GciOopToLong	290
GCI_OOP_TO_LONG	
GciOopToUnsignedLong	294
GciPathToStr	296
GciPerform	299
GciPerformNoDebug	301
GciPerformSymDbg	303
GciPerformTrav	305
GciPerformTraverse	307
GciPollForSignal	310
GciPopErrJump	
GciProcessDeferredUpdates	314
GciProduct	
GciPushErrHandler	316
GciPushErrJump	317
GciRaiseException	
GciReleaseAllOops	322
GciReleaseOops	
GciRemoveOopFromNsc	
GciRemoveOopsFromNsc	327
GciReplaceOops	\$29
GciReplaceVaryingOops	331
GciResolveSymbol	
GciResolveSymbolObj	
GciRtlIsLoaded	
GciRtlLoad	
GciRtlUnload	
GciSaveObjs	38
GciSendMsg	339
GciSessionIsRemote	
GciSetErrJump	342
GciSetNet	
GciSetSessionId	
GciSetVaryingSize	348

April 2008

xvi

- |

GciShutdown
GciSoftBreak
GciStoreByte
GciStoreBytes
GciStoreBytesInstanceOf
GciStoreChars
GciStoreIdxOop
GciStoreIdxOops
GciStoreNamedOop
GciStoreNamedOops
GciStoreOop
GciStoreOops
GciStorePaths
GciStoreTrav
GciStoreTravDo
GciStoreTravDoTrav
GciStrKeyValueDictAt
GciStrKeyValueDictAtObj
GciStrKeyValueDictAtObjPut
GciStrKeyValueDictAtPut
GciStrToPath
GciSymDictAt
GciSymDictAtObj
GciSymDictAtObjPut
GciSymDictAtPut
GciTraverseObjs
GciUncompress
GciUnsignedLongToOop
GciUserActionInit
GciUserActionShutdown
GCI_VALUE_BUFF
GciVersion

xvii

L

Appendix A. Reserved OOPs

Appendix B. Network Resource String Syntax415		
B.1 Overview	415	
B.2 Defaults	416	
B.3 Notation	417	
B.4 Syntax		
Appendix C. Linking to Static User Action Code	421	
C.1 Creating the Custom Gem	421	
C.2 Deploying Static User Actions for Custom Gems		
How GemStone Starts Gem Processes		
Starting a Private Custom Gem Under UNIX		
C.3 Name Conflicts with Dynamic User Actions		
Appendix D. GemStone C Statistics Interface	427	
D.1 Developing a GCSI Application	427	
Required Header Files		
The GCSI Shared Library		
Compiling and Linking	428	
Connecting to the Shared Page Cache	428	
The Sample Program	429	
D.2 GCSI Data Types	429	
The Structure for Representing the GCSI Function Result	430	
GcsiAllStatsForMask	432	
GcsiAttachSharedCache		
GcsiAttachSharedCacheForStone	434	
GcsiDetachSharedCache	435	
GcsiFetchMaxProcessesInCache		
GcsiInit		
GcsiShrPcMonStatAtOffset		
GcsiStnStatAtOffset		
GcsiStatsForGemSessionId	440	

xviii

- |

GemStone Systems, Inc.

GcsiStatsForGemSessionWithName	441
GcsiStatsForPgsvrSessionId	442
GcsiStatsForProcessId.	443
GcsiStatsForShrPcMon	444
GcsiStatsForStone	445
GCSI Errors	446

Index

447

GemStone Systems, Inc.

xix

L

XX

- |

GemStone Systems, Inc.

Chapter 1

Introduction

GemBuilder for C is a set of C functions that provide your C application with complete access to a GemStone repository and its programming language, Smalltalk¹. The GemStone object server contains your schema (class definitions) and objects (instances of those classes), while your C program provides the user interface for your GemStone application. The GemBuilder functions allow your C program to access the GemStone repository either through structural access (the C model) or by sending messages (the Smalltalk model). Both of these approaches are discussed in detail later in this chapter.

1.1 GemBuilder Application Overview

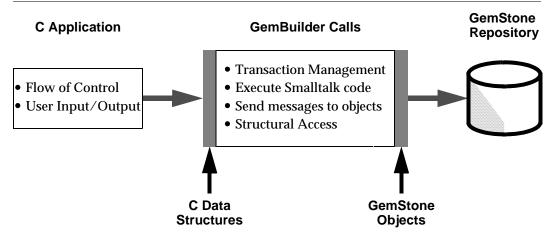
Figure 1.1 illustrates the role of GemBuilder in developing a GemStone application. In effect, developing your GemStone application consists of two separate efforts: creating Smalltalk classes and methods, and writing C code.

April 2008

GemStone Systems, Inc.

^{1.} GemStone embeds a variety of the Smalltalk language within the repository. It is separate from but similar to other varieties of Smalltalk that are sold commercially. Smalltalk serves as the data definition and data manipulation language for GemStone, and provides the repository with its ability to identify, access, and manipulate objects internally. When this manual mentions Smalltalk, it generally is referring to GemStone's internal language.





We recommend the following steps for developing your hybrid application:

Step 1. Define the application's external interface.

Any GemBuilder application must manage its user interface through custom modules written in C.

Step 2. Decide where to perform the work.

Applications that are a hybrid of C functions and Smalltalk classes pose interesting problems to the designer: Where is the best place to perform the application's work? Is it better to import the representation of an object into your C program and perform the work there, or to send a message which invokes a Smalltalk method? In the next section, we'll examine this question in more detail.

Step 3. Implement and debug the application.

After you've developed a satisfactory design, you can implement and test the C-based functions using familiar techniques and tools (editor, C compiler, link editor, debugger). For information about implementing applications, see Chapter 2, "Building Applications with GemBuilder for C."

Step 4. Compile and link the application.

For instructions about compiling and linking your application, please see Chapter 4, "Compiling and Linking." For full details, see your C compiler user documentation.

GemStone Systems, Inc.

Deciding Where to Do the Work

As mentioned above, you will need to decide how much of the application's work to perform in C functions and how much in Smalltalk methods. The following paragraphs discuss both approaches.

Representing GemStone Objects in C

You may choose to implement C functions that access GemStone objects for manipulation in your C program. In such cases, a representation of each object must be imported from GemStone into your C program before the C function is executed. GemBuilder provides functions for importing objects from GemStone to your C program, creating new GemStone objects, directly accessing and modifying the internal contents of objects, and exporting objects to the GemStone repository.

Of course, if you import an object to your C program and modify it, or if you create a new object within your C program, your application must export the new or modified object to GemStone before it can commit the changes to the repository.

Here are some advantages of using GemBuilder structural access functions to modify objects:

- It may be more efficient to perform a function in C than in Smalltalk.
- The function may need to be closely linked with $\rm I/O$ functions for the user interface.
- The function may already exist in a standard library. In this case, the data must be transported from GemStone to that function.

The section "Manipulating Objects Through Structural Access" on page 16 defines exactly how objects are represented in C as address space, and defines the GemBuilder functions for exchanging these structures between GemStone and C.

Smalltalk Access to Objects

In many cases, you will choose to perform your GemStone work directly in Smalltalk. GemBuilder provides C functions for defining and compiling Smalltalk methods for a class, and for sending a message to an object (invoking a Smalltalk method). Here are some advantages of writing a function directly in Smalltalk:

- The integrity of the data encapsulation provided by the object metaphor is preserved.
- Functions in Smalltalk are more easily shared among multiple applications.

GemStone Systems, Inc.

- Functions in Smalltalk may be easier to implement. There is no need to worry about moving objects between C and Smalltalk or about space management.
- The overhead of transporting objects between C and Smalltalk is avoided.
- Classes or methods may already exist which exhibit behavior similar to the desired behavior. Thus, less effort will be required to implement a new function in Smalltalk.

The section "Manipulating Objects in GemStone" on page 12 defines the GemBuilder functions that allow C applications to send Smalltalk messages to objects and execute Smalltalk code.

Calling C Functions from Smalltalk Methods

Even though you may choose to perform your GemStone work in Smalltalk, you may find that you need to access some functions written in C. GemBuilder allows you to link your user-written C functions to a GemStone session process, and subsequently call those functions from Smalltalk. For example, operations that are computationally intensive or are external to GemStone can be written as C functions and called from within a Smalltalk method (whose high-level structure and control is written in Smalltalk). This is similar to the concept of "user-defined primitives" offered by other object-oriented systems. Here are some advantages of calling C functions from Smalltalk:

- For computationally intensive portions of a GemStone operation, C functions may execute faster than the same functions written in Smalltalk.
- Operating system services, or services of other software systems, can be accessed without the overhead of spawning a subprocess. In addition, using C functions to access such services provides greater flexibility for passing arguments and returning results.

Chapter 3, "Writing C Functions To Be Called from GemStone," describes how to implement "user action" routines that can be called from Smalltalk methods, and how to link those routines into a GemBuilder application or a Gem (GemStone session) process.

The GemBuilder Functions

The remainder of this chapter introduces you to many of the GemBuilder C functions.

• First, we'll look at functions used in managing GemStone sessions: logging into (and out of) GemStone, switching between multiple sessions, and committing and aborting transactions.

GemStone Systems, Inc.

April 2008

- Next, we'll look at functions that allow your C program to manipulate objects by sending Smalltalk messages or executing Smalltalk code fragments.
- Finally, we'll examine those functions that perform "structural access" upon the representation of objects within your C program.

1.2 Session Control

All interactions with the GemStone repository monitor occur within the scope of a user's GemStone session, which may encapsulate one or more individual transactions. GemBuilder provides functions for obtaining and managing GemStone repository sessions, such as logging in and logging out, committing and aborting transactions, and connecting to a different session.

Starting and Stopping GemBuilder

The functions **GciInitAppName** and **GciInit** initialize GemBuilder. When it is used, your application should call **GciInitAppName** before calling **GciInit**. Your C application must not call any other GemBuilder functions until it calls **GciInit**.

The function **GciShutdown** logs out all sessions that are connected to the Gem and deactivates GemBuilder. Your C application should call **GciShutdown** before exiting, in order to guarantee that the process deallocates its resources.

Remote Login Setup

There are several ways to prepare for remote login to a GemStone repository:

- 1. First, you use a netldi that is running in guest mode, attached to the Stone process. Guest mode provides easy access in situations where it is not considered necessary to authenticate users in the network environment before permitting them to log in.
- 2. Second, you can use the **kerberos** system for authenticating users. See your kerberos documentation and man pages for details.
- 3. Otherwise, you need to have a .netrc file in your \$HOME directory. This file contains remote login data: the name of your host machine, your login name, and your host machine password, in the following format:

machine host_machine_name username name password passwd

If you will be using more than one host machine, you will need a separate entry in this file for each machine, with each entry on its own line.

GemStone Systems, Inc.

You may also wish to set the GEM_RPCGCI_TIMEOUT configuration parameter in the GemStone configuration file you use when starting a remote Gem. This parameter sets a timeout limit for the remote Gem; if the Gem remains inactive too long, GemStone logs out the session and terminates the Gem process. See the *System Administration Guide for GemStone/S* for more details.

Logging In and Out

Before your C application can perform any useful repository work, it must create a session with the GemStone system by calling **GciLogin**. That function uses the network parameters initialized by **GciSetNet**.

If your application calls **GciLogin** again after you are already logged in, GemBuilder will create an additional, independent, GemStone session for you. Multiple sessions can be attached to the same GemStone repository, or they can be attached to different repositories. The maximum number of sessions that may be logged in at one time depends upon your version of GemStone and the terms of your license agreement.

From the point of view of GemBuilder, only a single session is active at any one time. It is known as the *current session*. Any time you execute code that communicates with the repository, it talks to the current session only. Other sessions are unaffected.

Each session is assigned a number by GemBuilder as it is created. Your application can call **GciGetSessionId** to inquire about the number of the current session, or **GciSetSessionId** to make another session the current one. Your application is responsible for treating each session distinctly.

An application can terminate a session by calling **GciLogout**. After that call returns, the current session no longer exists.

Transaction Management

Committing a Transaction

The GemStone repository proceeds from one stable state to the next by continuously committing transactions. In Smalltalk, the message System commitTransaction attempts to commit changes to the repository. Similarly, when your C application calls the function **GciCommit**, GemStone will attempt to commit any changes to objects occurring within the current session.

A session within a transaction views the repository as it existed when the transaction started. By the time you are ready to commit a transaction, other

GemStone Systems, Inc.

April 2008

sessions or users may have changed the state of the repository through intervening commit operations. Your application can call **GciAlteredObjs** to determine which objects must be reread from the repository in order to make its view current. Then, to reread those objects, use whatever kind of GemBuilder fetch or traversal functions best suits your needs.

If an attempt to commit fails, your application must call **GciAbort** to discard the transaction. If it does not do so, subsequent calls to **GciCommit** will not succeed.

As mentioned earlier, if your C code has created any new objects or has modified any objects whose representation you have imported, those objects must be exported to the GemStone repository in their new state before the transaction is committed. This ensures that the committed repository properly reflects the intended state.

Aborting a Transaction

By calling **GciAbort**, an application can discard from its current session all the changes to persistent objects that were made since the last successful commit or since the beginning of the session (whichever is later). This has exactly the same effect as sending the Smalltalk message

System abortTransaction.

After the application aborts a transaction, it must reread any object whose state has changed.

Controlling Transactions Manually

Under automatic transaction control, a transaction is started when a user logs in to the repository. The transaction then continues until it is either committed or aborted. The call to **GciAbort** or **GciCommit** automatically starts a new transaction when it finishes processing the previous one. Thus, the user is always operating within a transaction.

Automatic transaction control is the default control mode in GemStone. However, there is some overhead associated with transactions that an application can avoid by changing the transaction mode to manual:

```
GciExecuteStr(
    "System transactionMode: #manualBegin", OOP NIL);
```

The transaction mode can also be returned to the automatic default:

```
GciExecuteStr(
    "System transactionMode: #autoBegin", OOP_NIL);
```

April 2008

GemStone Systems, Inc.

In manual mode, the application starts a new transaction manually by calling the **GciBegin** function. The **GciAbort** and **GciCommit** functions complete the current transaction, but do not start a new transaction. Thus, they leave the user session operating outside of a transaction, without its attendant overhead. The session views the repository as it was when the last transaction was completed, or when the mode was last reset, whichever is later.

Since automatic transaction control is the default, a transaction is always started when a user logs in. To operate outside a transaction initially, an application must first set the mode to manual, and then either abort or commit the transaction.

1.3 Representing Objects in C

An important feature of the GemStone data model is its ability to preserve an object's identity distinct from its state. Within GemStone, each object is identified by a unique 32-bit object-oriented pointer, or OOP. Whenever your C program attempts to access or modify the state of a GemStone object, GemStone uses its OOP to identify it. Both the OOP and a representation of the object's state may be imported into an application's C address space.

Within your C program, object identity is represented in variables of type **OopType** (object-oriented pointer). The GemBuilder include file gci.ht defines type **OopType**, along with other types used by GemBuilder functions. For more information, see "GemBuilder Include Files" on page 74.

GemStone-defined Object Mnemonics

The GemBuilder include file gcioop.ht defines C mnemonics for all of the kernel classes in the GemStone repository, as well as the GemStone objects *nil*, *true*, and *false*, and the GemStone error dictionary.

In addition to the predefined objects mentioned above, the GemBuilder include file gcioop.ht also defines the C mnemonic *OOP_ILLEGAL*. That mnemonic represents a value that will never be used to represent any object in the repository. You can thus initialize the state of an OOP variable to OOP_ILLEGAL, and test later in your program to see if that variable contains valid information.

NOTE

Bear in mind that your C program can only use predefined OOPs, or OOPs that it has received from the GemStone. Your C program cannot create new OOPs directly — it must ask GemStone to create new OOPs for it.

GemStone Systems, Inc.

April 2008

Converting Between Special Objects and C Values

Some Smalltalk classes encode their objects' states directly in their OOPs:

- SmallInteger objects (for example, the number 5)
- AbstractCharacter and its subclasses, JISCharacter and Character (for example, the letter 'b')
- Boolean values (true and false)
- Instances of class UndefinedObject (such as nil)

The following GemBuilder functions and macros allow conversion between Character, SmallInteger, or Boolean objects and the equivalent C values:

- **GCI_BOOL_TO_OOP** (MACRO) Convert a C Boolean value to a GemStone Boolean object.
- **GCI_CHR_TO_OOP** (MACRO) Convert a C character value to a GemStone Character object.
- GciLongToOop Find a GemStone object that corresponds to a C long integer.
- **GCI_LONG_TO_OOP** (MACRO) Find a GemStone object that corresponds to a C long integer.
- **GciOopToBool** Convert a Boolean object to a C Boolean value.
- **GCI_OOP_TO_BOOL** (MACRO) Convert a Boolean object to a C Boolean value.
- GciOopToChr Convert a Character object to a C character value.
- **GCI_OOP_TO_CHR** (MACRO) Convert a Character object to a C character value.
- GciOopToLong Convert a Gemstone object to a C long integer value.
- **GCI_OOP_TO_LONG** (MACRO) Convert a GemStone object to a C long integer value.
- **GciUnsignedLongToOop** Find a GemStone object that corresponds to a C unsigned long integer.

In addition, the following functions allow conversion between Float objects and their equivalent C values. Although a Float's OOP does not encode its state, these functions are listed here for your convenience.

April 2008

GemStone Systems, Inc.

GciFltToOop — Convert a C double value to a Float object.

GciOopToFlt — Convert a Float object to a C double value.

The following macros are for testing OOPs:

- **GCI_LONG_IS_SMALL_INT** (MACRO) Determine whether or not a long can be translated into a SmallInteger.
- **GCI_OOP_IS_BOOL** (MACRO) Determine whether or not a GemStone object represents a Boolean value.
- **GCI_OOP_IS_SMALL_INT** (MACRO) Determine whether or not a GemStone object represents a SmallInteger.
- **GCI_OOP_IS_SPECIAL** (MACRO) Determine whether or not a GemStone object has a special representation.

The GemBuilder include file gcioop.ht uses the C mnemonics OOP_TRUE, OOP_FALSE, and OOP_NIL to represent the GemStone objects *true*, *false*, and *nil*, respectively.

In Example 1.1, assume that you have defined a Smalltalk class called Address that represents a mailing address. If the class has five instance variables, the OOPs of one instance of Address can be imported into a C array called *address*. Example 1.1 assumes that this is done in the "intervening code". Finally, assume that the fifth instance variable represents the zip code of the address.

The fifth element of *address* is the OOP of the SmallInteger object that represents the zip code, not the zip code itself. Example 1.1 imports the value of the zip code object to the C variable *zip*.

Example 1.1

10

```
OopType address[5];
long zip;
/* Intervening code goes here, in place of this comment */
zip = GciOopToLong (address[4]);
/* zip now contains a long integer which has the same
value as the GemStone object represented by address[4] */
```

GemStone Systems, Inc.

Byte-swizzling of Binary Floating-point Values

If an application is running on a different machine than its Gem, the byte ordering of binary floating-point values may differ on the two machines. To ensure the correct interpretation of floating values when they are transferred between such machines, the bytes need to be reordered (*swizzled*) to match the machine to which they are transferred. GemBuilder handles all necessary byte swizzling for an application automatically and transparently.

In GemStone, a binary float is an instance of class Float (eight bytes) or SmallFloat (four bytes). The size of binary float objects is fixed by GemStone and cannot be changed. The programmer must supply all the bytes for a binary floating object when creating or storing it.

The following GemBuilder functions provide automatic byte swizzling for binary floats:

- GciClampedTraverseObjs Traverse an array of objects, subject to clamps.
- GciCreateByteObj Create a new byte-format object.
- GciFetchObjInfo Fetch information and values from an object.
- **GciMoreTraversal** Continue object traversal, reusing a given buffer.
- GciNbClampedTraverseObjs Traverse an array of objects, subject to clamps (nonblocking).
- **GciNbMoreTraversal** Continue object traversal, reusing a given buffer (nonblocking).
- **GciNbStoreTrav** Store multiple traversal buffer values in objects (nonblocking).
- GciNbTraverseObjs Traverse an array of GemStone objects (nonblocking).
- GciNewOopUsingObjRep Create a new GemStone object from an existing object report.
- **GciPerformTraverse** First send a message to a GemStone object, then traverse the result of the message.
- GciStoreBytesInstanceOf Store multiple bytes in a byte object.
- **GciStoreTrav** Store multiple traversal buffer values in objects.

GemStone Systems, Inc.

GciStoreTravDo — Store multiple traversal buffer values in objects, execute the specified code, and return the resulting object.

GciTraverseObjs — Traverse an array of GemStone objects.

The following GemBuilder functions raise an error if you pass a binary float object to them:

GciAppendBytes — Append bytes to a byte object.

GciStoreByte — Store one byte in a byte object.

GciStoreBytes — (MACRO) Store multiple bytes in a byte object.

GciStoreChars — Store multiple ASCII characters in a byte object.

The **GciFetchBytes** function does not raise an error if you pass a binary float object to it, but it also does not provide automatic byte swizzling. It is intended primarily for use with other kinds of byte objects, such as strings. If you wish to use it with binary floats, you must perform your own byte swizzling as needed.

1.4 Manipulating Objects in GemStone

GemBuilder provides functions that allow C applications to execute Smalltalk code in the repository and to send messages directly to GemStone objects. This section describes these functions in more detail.

Sending Messages to GemStone Objects

GemBuilder provides two functions, **GciSendMsg** and **GciPerform**, that send a message to a GemStone object. When GemStone receives a message, it invokes and executes the method associated with that message. Thus, the code execution occurs in the repository, not in the application.

Example 1.2 illustrates differences in syntax for these functions. However, each statement would have the same effect when executed: to place *someValue* at *someKey* location within *someDict* object.

12

GemStone Systems, Inc.

Example 1.2

```
OopType someDict, someKey, someValue, someArgList[2];
someArgList[0] = someKey;
someArgList[1] = someValue;
/* Intervening code goes here, in place of this comment */
/* Two statements that have the same effect when executed */
oop = GciSendMsg(someDict, 4, "at:", someKey, "put:",
    someValue);
oop = GciPerform(someDict, "at:put:", someArgList, 2);
```

Each function has its own advantages over the other. The **GciSendMsg** syntax lists the GemStone message elements explicitly, which may make your C code more readable (and therefore easier to maintain). On the other hand, **GciPerform** does not need to piece together the message elements for GemStone, and hence it runs somewhat faster. Nevertheless, your application may need to do the same work itself in order to use **GciPerform**, in which case **GciSendMsg** is the better choice, since it does this work automatically and reliably. Where these tradeoffs are important to your application, your choice may well be determined by how much reuse the program can make of the argument list for **GciPerform**.

Executing Code in GemStone

Your C application can execute Smalltalk code by calling any of the following GemBuilder functions:

- GciExecute Execute a Smalltalk expression contained in a String object.
- **GciExecuteFromContext** Execute a Smalltalk expression contained in a String object as if it were a message sent to another object.
- GciExecuteStr Execute a Smalltalk expression contained in a C string.
- **GciExecuteStrFromContext** Execute a Smalltalk expression contained in a C string as if it were a message sent to an object.

The GemBuilder function **GciExecuteStr** allows your application to send a C string containing Smalltalk code to GemStone for compilation and execution. The Smalltalk code may be a message expression, a statement, or a series of statements; in sum, any self-contained unit of code that you could execute within a Topaz **PrintIt** command.

April 2008

GemStone Systems, Inc.

GemStone uses the specified symbol list argument to bind any symbols contained in the Smalltalk source. If the symbol list is OOP_NIL, GemStone uses the symbol list associated with the currently logged-in user. Example 1.3 demonstrates the use of this GemBuilder function.

Example 1.3

/*
Pass the String to GemStone for compilation and execution.
If it succeeds, return the OOP "objSize" (the size of the
object).
*/
<pre>objSize = GciExecuteStr(" ^ myObject size ", OOP_NIL);</pre>

Your Smalltalk code has the same format as a method, and may include temporaries. In addition, although the circumflex (^) character is used in the above example to return a value after GemStone has executed Smalltalk code (myObject size), the circumflex is not required. GemStone returns the result of the last Smalltalk statement executed.

The other functions work similarly, with variations. Before you call **GciExecute** or **GciExecuteFromContext**, you must create or modify a GemStone String object to contain the Smalltalk text to be executed. The **GciExecuteFromContext** and **GciExecuteStrFromContext** functions execute the Smalltalk code within the context (scope) of a specified GemStone object, which implies that the code can access the object's instance variables.

Interrupting GemStone Execution

GemBuilder provides two ways for your application to handle repository interrupts:

- A *soft break* interrupts the Smalltalk virtual machine only. The only GemBuilder functions that can recognize a soft break are GciSendMsg, GciPerform, GciContinue, GciExecute, GciExecuteFromContext, GciExecuteStr, and GciExecuteStrFromContext.
- A *hard break* interrupts the Gem process itself, and is not trappable through Smalltalk exceptions.

Issuing a soft break may be desirable if, for example, your application sends a message to an object (via **GciSendMsg** or **GciPerform**), and for some reason the invoked Smalltalk method enters an infinite loop.

GemStone Systems, Inc.

In order for GemBuilder functions in your program to recognize interrupts, your program usually needs an interrupt routine that can call the functions **GciSoftBreak** and **GciHardBreak**. Since GemBuilder generally does not relinquish control to an application until it has finished its processing, soft and hard breaks are then initiated from an interrupt service routine. Alternatively, if you are calling the non-blocking GemBuilder functions, you can service interrupts directly within your event loop, while awaiting the completion of a function.

If GemStone is executing when it receives the break, it replies with an error message. If it is not executing, it ignores the break.

Modification of Classes

Some class definitions are more flexible than others. With respect to modification, classes fall into three categories:

- **kernel classes** Predefined kernel classes cannot be modified. You can, however, create a subclass of a kernel class and redefine your subclass's behavior.
- **invariant classes** Once a class has been fully developed, it is normally invariant. Class invariance does not imply that it is impervious to all change. You can add or remove methods, method categories, class variables, or pool variables to any class except a predefined kernel class. You can also create instances of an invariant class.
- **modifiable classes** You can also create specially modifiable classes, a feature that can be useful (for example) while you are defining schema or implementing the classes. You can modify these classes in the same ways as invariant classes, but you can also add or remove named instance variables or change constraints on instance variables. However, you cannot create an instance of a modifiable class. To create an instance, you must first change the class to invariant.

The GemStone Behavior class provides several methods for changing the characteristics of modifiable classes. Use only these predefined methods — *do not use structural access to modify classes*.

GemStone Systems, Inc.

1.5 Manipulating Objects Through Structural Access

As mentioned earlier in this chapter, GemBuilder provides a set of C functions that enable you to do the following:

- Import objects from GemStone to your C program
- Create new GemStone objects
- Directly access and modify the internal contents of objects through their C representations
- Export objects from your C program to the GemStone repository

You may need to use GemBuilder's "structural access" functions for either of two reasons:

• Speed

Because they call on GemStone's internal object manager without using the Smalltalk virtual machine, the structural access functions provide the most efficient possible access to individual objects.

• Generality

If your C application must handle GemStone objects that it did not create, using the structural access functions may be the only way you can be sure that the components of those objects will be accessible to the application. A user might, for example, define a subclass of Array in which at: and at:put: were disallowed or given new meanings. In that case, your C application could not rely on the standard GemStone kernel class methods to read and manipulate the contents of such a collection.

Despite their advantages, you should use these structural access functions *only* if you've determined that Smalltalk message-passing won't do the job at hand. GemBuilder's structural access functions violate the principles of abstract data types and encapsulation, and they bypass the consistency checks encoded in the Smalltalk kernel class methods. If your C application unwisely alters the structure of a GemStone object (by, for example, storing bytes directly into a floating-point number), the object will behave badly and your application will break.

For the same reason, do not use structural access to change the characteristics of modifiable classes. Use **GciSendMsg** to invoke the Smalltalk methods defined under class Behavior for this specific purpose.

For security reasons, the GemStone object AllUsers cannot be modified using structural access. If you attempt to do so, GemStone raises the RT_ERR_OBJECT_PROTECTED error.

GemStone Systems, Inc.

Direct Access to Metadata

Your C program can use GemBuilder's structural access functions to request certain data about an object:

Class

Each object is an instance of some class. The class defines the behavior of its instances. To find an object's class, call **GciFetchClass**.

• Format

GemStone represents the state of an object in one of four different implementations (formats): byte, pointer, NSC (non-sequenceable collection), or special. (These implementations are described in greater detail in the following section.) To find an object's implementation, call **GciFetchObjImpl**.

Size

The function **GciFetchNamedSize** returns the number of named instance variables in an object, while **GciFetchVaryingSize** returns the number of unnamed instance variables in an object. **GciFetchSize** returns the object's complete size (the sum of its named and unnamed variables).

The result of **GciFetchSize** depends on the object's implementation ("format"). For byte objects (such as instances of String or Float), **GciFetchSize** returns the number of bytes in the object's representation. For pointer and NSC objects, this function returns the number of OOPs that represent the object. For "special" objects (such as *nil*, or instances of SmallInteger, Character, and Boolean), the size is always 0.

Byte Objects

GemStone byte objects (for example, instances of class String or Symbol) can be manipulated in C as arrays of characters. The following GemBuilder functions enable your C program to store into, or fetch from, GemStone byte objects such as Strings:

GciAppendBytes — Append bytes to a byte object.

GciAppendChars — Append a C string to a byte object.

GciFetchByte — Fetch one byte from an indexed byte object.

GciFetchBytes — Fetch multiple bytes from an indexed byte object.

GciFetchChars — Fetch multiple ASCII characters from an indexed byte object.

April 2008

GemStone Systems, Inc.

GciStoreByte — Store one byte in a byte object.

GciStoreBytes — (MACRO) Store multiple bytes in a byte object.

GciStoreChars — Store multiple ASCII characters in a byte object.

Although instances of Float are implemented within GemStone as byte objects, use the functions **GciOopToFlt** and **GciFltToOop** to convert between Float objects and their equivalent C values.

Assume that the C variable *suppId* contains an OOP representing an object of class String. Example 1.4 imports that String into the C variable *suppName*:

Example 1.4

long size; OopType suppId; char suppName[MAXLEN + 1]; /* Intervening code goes here, in place of this comment */ size = GciFetchSize(suppId); GciFetchBytes (suppId, 1L, suppName, size); suppName[size] = '\0'; /* suppName now contains the GemStone object referenced by suppId */

Pointer Objects

In your C program, a GemStone pointer object is represented as an array of OOPs. The order of the OOPs within the GemStone pointer object is preserved in the C array. GemStone represents the following kinds of objects as arrays of OOPs:

Objects with Named Instance Variables

Any object with one or more named instance variables is represented as an array of OOPs. You can determine the positional mapping of instance variables to indexes within the OOP array by calling the GemBuilder function **GcilvNameToIdx**. The following GemBuilder functions allow your C program to store into, or fetch from, GemStone pointer objects with named instance variables:

GciFetchNamedOop — Fetch the OOP of one of an object's named instance variables.

GemStone Systems, Inc.

- **GciFetchNamedOops** Fetch the OOPs of one or more of an object's named instance variables.
- GciStoreNamedOop Store one OOP into an object's named instance variable.
- GciStoreNamedOops Store one or more OOPs into an object's named instance variables.

Indexable Objects

Any indexable object not implemented as a byte object is represented as an array of OOPs. The following GemBuilder functions allow your C program to store into, or fetch from, indexable pointer objects:

- **GciFetchVaryingOop** Fetch the OOP of one unnamed instance variable from an indexed pointer object or NSC.
- **GciFetchVaryingOops** Fetch the OOPs of one or more unnamed instance variables from an indexed pointer object or NSC.
- **GciStoreIdxOop** Store one OOP in a pointer object's unnamed instance variable.
- **GciStoreIdxOops** Store one or more OOPs in a pointer object's unnamed instance variables.

In each of the following functions, if the indexable object contains named instance variables, pointers to the named instance variables precede pointers to the indexed instance variables.

GciFetchOop — Fetch the OOP of one instance variable of an object.

GciFetchOops — Fetch the OOPs of one or more instance variables of an object.

GciStoreOop — Store one OOP into an object's instance variable.

GciStoreOops — Store one or more OOPs into an object's instance variables.

Assume that the C variable *currSup* contains an OOP representing an object of class Supplier (which defines seven named instance variables). Example 1.5 imports the state of the Supplier object (that is, the OOPs of its component instance variables) into the C variable *instVar*.

GemStone Systems, Inc.

Example 1.5

```
OopType currSup;
OopType instVar[7];
/* Intervening code goes here, in place of this comment */
GciFetchNamedOops (currSup, 1L, instVar, 7);
/* instVar now contains the OOPs of the seven instance
variables of the GemStone object referenced by currSup
*/
```

Nonsequenceable Collections (NSC Objects)

In addition to byte objects and pointer objects, GemStone exports objects implemented as nonsequenceable collections (NSCs). NSC objects (for example, instances of class Bag, Set, and Dictionary) reference other objects in a manner similar to pointer objects, except that the notion of order is not preserved when objects are added to or removed from the collection.

The following GemBuilder functions allow your C program to store into, or fetch from, GemStone NSC objects:

GciAddOopToNsc — Add an OOP to the unordered variables of a nonsequenceable collection.

GciAddOopsToNsc — Add multiple OOPs to the unordered variables of a nonsequenceable collection.

GciFetchOop — Fetch the OOP of one instance variable of an object.

GciFetchOops — Fetch the OOPs of one or more instance variables of an object.

GciRemoveOopFromNsc — Remove an OOP from an NSC.

GciRemoveOopsFromNsc — Remove one or more OOPs from an NSC.

GciReplaceVaryingOops — Replace all unnamed instance variables in an NSC object.

Note that GemStone preserves the position of objects in an NSC only until the NSC is modified, or until the session is terminated (whichever comes first). Although you may use the functions **GciFetchOops** or **GciFetchOop** (defined for pointer objects) to retrieve the OOPs of an NSC's elements, you must use one of the

GemStone Systems, Inc.

GciAddOopToNsc functions to modify an NSC. (The **GciStoreOop** functions cannot be used with NSCs.)

Assume that the C variable *mySuppSet* contains an OOP representing an object of class SupplierSet (a large set of Supplier objects). Example 1.6 exports the contents of the C variable *newSupp* (a Supplier object) into that SupplierSet:

Example 1.6

1.6 Creating Objects

The following GemBuilder functions allow your C program to create instances of Smalltalk classes:

GciNewOop — Create a new GemStone object.

GciNewOops — Create multiple new GemStone objects.

GciNewOopUsingObjRep — Create a new GemStone object from an existing object report.

Your C application may also create a new object by executing some Smalltalk code that creates new objects as a side-effect.

Once your application has created a new object, it can export the object to the repository by performing the following steps:

Step 1. Modify a previously committed object in the repository so that it references the new object. This may be accomplished with a call to one of the **GciStore...** functions, or by sending a Smalltalk message with the new object as an argument, where the invoked method changes a committed object to reference the new object.

Step 2. Give the new object some meaningful state.

April 2008

GemStone Systems, Inc.

Step 3. Commit a transaction. (As mentioned earlier in this chapter, your C program must first export the object to the GemStone repository before attempting to commit the transaction.)

1.7 Fetching and Storing Objects

Efficient Fetching and Storing with Object Traversal

The functions described in the preceding sections allow your C program to import and export the components of a single GemStone object. When your application needs to obtain information about multiple objects in the repository, it can minimize the number of network calls by using GemBuilder's object traversal functions.

NOTE: If you are using GciLnk (the "linkable" GemBuilder), object traversal will be of little benefit to you. For details, see "GciRpc and GciLnk" on page 35.

Suppose, for example, that you had created a GemStone Employee class like the one in Example 1.7:

Example 1.7

22

GemStone Systems, Inc.

Notice the constraints on Employee's instance variables. Department, name, and address are all constrained to contain instances of other complex classes.

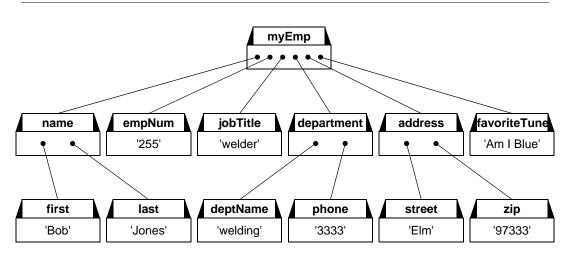
Now imagine that you needed to write C code to make a two-column display of job titles and favorite tunes. By using GemBuilder's "object traversal" functions, you can minimize the number of network fetches and avoid running the Smalltalk virtual machine.

How Object Traversal Works

To understand the object traversal mechanism, think of each GemStone pointer object as the root of a tree (for now, ignore the possibility of objects containing themselves). The branches at the first level go to the object's instance variables, which in turn are connected to their own instance variables, and so on.

Figure 1.2 illustrates a piece of the tree formed by an instance of Employee.





In a single call, GemStone's internal object traversal function walks such a tree post-depth-first to some specified level, building up a "traversal buffer" that is an array of "object reports" describing the classes of the objects encountered and the values of their contents. It then returns that traversal buffer to your application for selective extraction and processing of the contents.

Thus, to make your list of job titles and favorite tunes with the smallest possible amount of network traffic per employee processed, you could ask GemStone to traverse each employee to two levels (the first level is the Employee object itself

April 2008

GemStone Systems, Inc.

and the second level is that object's instance variables). You could then pick out the object reports describing *jobTitle* and *favoriteTune*, and extract the values stored by those reports (*welder* and *Am I Blue* respectively).

This approach would minimize network traffic to a single round trip.

One further optimization is possible: instead of fetching each employee and traversing it individually to level two, you could ask GemStone to begin traversal at the *collection* of employees and to descend three levels. That way, you would get information about the whole collection of employees with just a single call over the network.

The Object Traversal Functions

The function **GciTraverseObjs** traverses object trees rooted at a collection of one or more GemStone objects, gathering object reports on the specified objects into a traversal buffer.

Each object report provides information about an object's identity (its OOP), class, size (the number of instance variables, named plus unnamed), segment, implementation (byte, pointer, NSC, or special), and the values stored in its instance variables.

When the amount of information obtained in a traversal exceeds the amount of available memory, your application can break the traversal into manageable amounts of information by issuing repeated calls to **GciMoreTraversal**. Generally speaking, an application can continue to call **GciMoreTraversal** until it has obtained all requested information.

Your application can call **GciFindObjRep** to scan a traversal buffer for an individual object report. Before it allocates memory for a copy of the object report, your program can call **GciObjRepSize** to obtain the size of the report.

The function **GciStoreTrav** allows you to store values into any number of existing GemStone objects in a single network round trip. That function takes a traversal buffer of object reports as its argument.

The function **GciStoreTravDo** is even more parsimonious of network resources. In a single network round trip, you can store values into any number of existing GemStone objects, then execute some code; the function returns a pointer to the resulting object. That function takes a structure as its argument, which defines traversal buffer of object reports and an execution string or message. After the function has completed, the structure also contains information describing the GemStone objects that have changed.

GemStone Systems, Inc.

April 2008

Efficient Fetching And Storing with Path Access

As you've seen, object traversal is a powerful tool for fetching information about multiple objects efficiently. But writing the code for parsing traversal buffers and object reports may not always be simple. And even if you can afford the memory for importing unwanted information, the processing time spent in parsing that information into object reports may be unacceptable.

Consider the Employee object illustrated in the Figure 1.2. If your job were to extract a list of job titles and favorite tunes from a set of such Employees, it would be reasonable to use GemBuilder's object traversal functions (as described above) to get the needed information. The time spent in building up object reports for the unwanted portions would probably be negligible. Suppose, however, that there were an additional 200 instance variables in each Employee. Then the time used in processing wasted object reports would far exceed the time spent in useful work.

Therefore, GemBuilder provides a set of path access functions that can fetch or store multiple objects at selected positions in an object tree with a single call across the network, bringing only the desired information back. The function **GciFetchPaths** lets you fetch selected components from a large set of objects with only a single network round trip. Similarly, your program can call **GciStorePaths** to store new values into disparate locations within a large number of GemStone objects.

Path Representations

There are two ways of representing a path describing the position of an object to be fetched from within an object tree.

In Smalltalk, the path leading to an Employee's zip code would be expressed as 'address.zip', and the path leading to his favorite tune would simply be 'favoriteTune'.

By contrast, the path access functions also use a non-symbolic form of these paths in which each step along the path is represented by an integral offset from the beginning of an object. The path to an Employee's zip code would be represented by an array containing the integers 5 and 2. The first element, 5, is the offset of the address instance variable, and the second element, 2, is the offset of zip within an Address. The path to an Employee's favorite tune would be represented by a oneelement array containing the integer 6.

Your program can call the **GciPathToStr** and **GciStrToPath** functions to convert between the two path representations.

April 2008

GemStone Systems, Inc.

1.8 Nonblocking Functions

Under most circumstances, when an application calls a GemBuilder function, the operation that the function specifies is completed before the function returns control to the application. That is, the GemBuilder function *blocks* the application from proceeding until the operation is finished. This effect guarantees a strict sequence of execution.

Nevertheless, in most cases a GemBuilder function calls upon GemStone (that is, the Gem) to perform some work. If the Gem and the application are running in different processes, especially on different machines, blocking implies that only one process can accomplish work at a time. GemBuilder's *nonblocking functions* were designed to take advantage of the opportunity for concurrent execution in separate Gem and application processes.

The results of performing an operation through a blocking function or through its nonblocking twin are always the same. The difference is that the nonblocking function does not wait for the operation to complete before it returns control to the session. Since the results of the operation are probably not ready when a nonblocking function returns, all nonblocking functions but one (**GciNbEnd**) return void.

While a nonblocking operation is in progress an application can do any kind of work that does not require GemBuilder. In fact, it can also call a limited set of GemBuilder functions, listed as follows:

GciCallInProgress GciErr GciGetSessionId GciHardBreak GciNbEnd GciSetSessionId GciShutdown GciSoftBreak

If the application first changes sessions, and that session has no nonblocking operation in progress, then the application can call any GemBuilder function, including a nonblocking function. GemBuilder supports one repository request at a time, per session. However, nonblocking functions do not implement threads, meaning that you cannot have multiple concurrent repository requests in progress within a single session. If an application calls any GemBuilder function besides those listed here while a nonblocking operation is in progress in the current session, the error GCI_ERR_OP_IN_PROGRESS is generated.

GemStone Systems, Inc.

April 2008

Once a nonblocking operation is in progress, an application must call **GciNbEnd** at least once to determine the operation's status. Repeated calls are made if necessary, until the operation is complete. When it is complete, **GciNbEnd** hands the application a pointer to the result of the operation, the same value that the corresponding blocking call would have returned directly.

Nonblocking functions are not truly nonblocking if they are called from a linkable GemBuilder session, because the Gem and GemBuilder are part of the same process. However, those functions can still be used in linkable sessions. If they are, **GciNbEnd** must still be called at least once per nonblocking call, and it always indicates that the operation is complete.

All error handling features are supported while nonblocking functions are used. Errors may be signalled either when the nonblocking function is called or later when **GciNbEnd** is called.

1.9 Operating System Considerations

Like your C application, GemBuilder for C is, in itself, a body of C code. Some aspects of the interface must interact with the surrounding operating system. The purpose of this section is to point out a few places where you must code with caution in order to avoid conflicts.

Interrupt Handling in Your GemBuilder Application

Under UNIX, it is important that interrupts be enabled when your code calls GemBuilder functions. Disabling interrupts has the effect of disabling much of the error handling within GemBuilder. Because signal handlers usually disable interrupts during their execution, your application's signal handling code should not call any GemBuilder functions other than **GciCallInProgress**, **GciSoftBreak**, and **GciHardBreak**. These three functions can be called from within an interrupt handler.

When you initialize the GciLnk version of GemBuilder on UNIX platforms, **GciInit** establishes its own handler for SIGIO interrupts. The handler is installed only once and never uninstalled. **GciInit** handles the following signals, treating them as fatal:

SIGQUIT	SIGILL	SIGABRT	SIGBUS
SIGSYS	SIGTERM	SIGXFSZ	SIGXCPU
SIGSEV	SIGEMT	SIGLOST	

April 2008

GemStone Systems, Inc.

The handler for fatal signals is not called during a spinlocks critical region. **GciInit** handles SIGCHLD and SIGFPE and treats them as fatal, unless they already have a signal handler installed. **GciInit** ignores SIGPIPE, SIGHUP, and SIGDANGER, unless they already have a signal handler installed.

You can establish your own handler for SIGIO if you like, but the application needs to coordinate the UNIX signal handlers installed by the application, GemBuilder, and any third-party software compiled into the application.

Observe this precaution: When you call **GciInit** and then call **signal**() to establish your own handler, save the return value of the **signal**() call. This is the address of the GemBuilder SIGIO handler. Then, at any time during the execution of your own SIGIO handler, make sure the GemBuilder handler is invoked. This assures proper and predictable behavior of subsequent GemBuilder calls.

If you install your handler and then call **GciInit**, the GemBuilder handler chains the invocation of your handler with its own.

If all of your application's handlers are installed only once and make an effort to chain to the previously installed handler, the order of their installation should not be significant. If you have third-party signal handlers that do not chain, however, then you should delay the call to **GciInit** until after those handlers are installed. Routinely installing and de-installing a handler is discouraged, because it makes chaining of handlers impossible.

Executing Host File Access Methods

If you use **GciPerform**, **GciSendMsg**, or any of the **GciExecute**... functions to execute a Smalltalk host file access method (as listed below), and you do not supply a full file pathname as part of the method argument, the default directory for the Smalltalk method depends on the version of GemBuilder that you are running.

- With GciLnk, the default directory is the directory in which the Gem (GemStone session) process was started.
- With GciRpc, the default directory is the home directory of the host user account, or the #dir specification of the network resource string.

The affected Smalltalk methods include System class>>performOnServer: and the file accessing methods implemented in GsFile. See the file I/O information in the *GemStone Programming Guide*.

GemStone Systems, Inc.

April 2008

1.10 Error Handling and Recovery

Your C program is responsible for processing any errors generated by GemBuilder function calls. GemStone errors and message creation information are handled by a GemStone language dictionary known as its *error category*. The OOP of this dictionary is available as a mnemonic, OOP_GEMSTONE_ERROR_CAT, that is defined in GemBuilder include file gcioop.ht.

The GemBuilder include file gcierr.ht documents and defines mnemonics for all GemStone errors. Search the file for the mnemonic name or error number to locate an error in the file. The errors are divided into five groups: compiler, runtime (virtual machine), aborting, fatal, and event.

GemBuilder provides functions that allow you to poll for errors or to use error jump buffers. The following paragraphs describe both of these techniques.

Polling for Errors

Each call to GemBuilder can potentially fail for a number of reasons. Your program can call **GciErr** to determine whether the previous GemBuilder call resulted in an error. If so, **GciErr** will obtain full information about the error. If an error occurs while Smalltalk code is executing (in response to **GciPerform**, **GciSendMsg**, or one of the **GciExecute...** functions), your program may be able to continue Smalltalk execution by calling **GciContinue**.

Error Jump Buffers

When your program makes 3 or more GemBuilder calls in sequence, jump buffers provide significantly faster performance than polling for errors.

When your C program calls **setjmp**, the context of the current C environment is saved in a jump buffer designated by your program. Just as your C program can take advantage of the C runtime library's **setjmp/longjmp** error handling mechanism, it can call **GciPushErrJump** to push the jump buffer onto an error jump stack maintained by GemBuilder. The corresponding function **GciPopErrJump** pops buffers from the stack.

When an error occurs during a GemBuilder call, the GemBuilder function causes a **longjmp** to the buffer currently at the top of GemBuilder's error jump stack, and pops that buffer from the stack. At that time, the previous environment is restored.

For functions with local error recovery, your program can call **GciSetErrJump** to temporarily disable the error handling mechanism (and to re-enable error handling afterwards).

April 2008

GemStone Systems, Inc.

Whenever the jump stack is empty, the application must use **GciErr** to poll for any GemBuilder errors.

The **setjmp** and **longjmp** functions are described in your C runtime library documentation.

GciPushErrHandler also pushes a jump buffer onto the stack of GemBuilder jump buffers. The block of code to which a longjmp on this jump buffer will go must call **GciHandleError** instead of **GciErr**. Its jump buffer must be of type GCI_SIG_JMP_BUF_TYPE, and it must be used with the **GCI_SETJMP** and **GCI_LONGJMP** macros instead of **setjmp** and **longjmp**.

For linkable GemBuilder applications, the combination of **GciHandleError** and **GciPushErrHandler** offer performance gains over **GciErr** and **GciPushErrJump**. (See page 197 for an example of this function's use.)

To determine whether the previous GemBuilder function call resulted in an error, your application program can call **GciHandleError**. If an error has occurred, this function provides information about the error and about the state of the GemStone system. The gcierr.ht include file lists the various errors that may be returned by GemBuilder functions.

WARNING:

If you use a long jump call, especially in an interrupt handler, you should be sure that you do not jump around GemBuilder calls; stay within your own code. GemBuilder functions, once entered, must be allowed to complete. Otherwise, GemBuilder could be left in an inconsistent state that can cause your application to fail.

The Call Stack

The Smalltalk virtual machine creates and maintains a *call stack* that provides information about the state of execution of the current Smalltalk expression or sequence of expressions. The call stack includes an ordered list of activation records related to the methods and blocks that are currently being executed. The virtual machine ordinarily clears the call stack before each new expression is executed.

If a soft break or an unexpected error occurs, the virtual machine suspends execution, creates a Process object, and raises an error. The Process object represents both the Smalltalk call stack when execution was suspended and any information that the virtual machine needs to resume execution. If there was no fatal error, your program can call **GciContinue** to resume execution. Call **GciClearStack** instead if there was a fatal error, or if you do not want your program to resume the suspended execution.

GemStone Systems, Inc.

April 2008

GemStone System Errors

If your application receives a GemStone system error while linked with GciLnk, relink your application with GciRpc and run it again with an uncorrupted copy of your repository. Your GemStone system administrator can refer to the repository backup and recovery procedures in the *System Administration Guide for GemStone/S*.

If the error can be reproduced, contact GemStone Customer Support. Otherwise, the error is in your application, and you need to debug your application before using GciLnk again.

1.11 Garbage Collection

GemStone performs automatic garbage collection for all GemStone objects, whether persistent or not. You can find a full discussion of removal of persistent objects in the chapter "GemStone Garbage Collection" in the *System Administration Guide for GemStone/S*.

Before removing any objects, the GemStone garbage collector checks the *export set* in the user session's workspace. Any object in this set is considered to be marked for *saving*. In this context, saving does not mean "writing to disk". Instead, objects are saved from garbage collection and retained for use by the application.

The garbage collector does not remove objects that are in the export set, or objects that are referenced by a persistent object. It also does not remove any additional objects that they refer to, or more objects that those additional objects refer to, and so on.¹ The export set is used to avoid having an unreferenced object disappear from your session before you can create your own reference to it.

If left unguarded, new or temporary objects could be vulnerable to garbage collection, since no other object might reference them. On the other hand, persistent objects must have a reference already when you import them into an application.

A C application can create new objects by using any of the **GciNew...** or **GciCreate...** functions, or by calling the **GciStoreTrav** function with the GCI_STORE_TRAV_CREATE flag. New objects may also be returned from calls to the **GciErr** and **GciHandleError** functions. The application can also send messages

April 2008

GemStone Systems, Inc.

^{1.} Mathematically speaking, the set of saved objects is the transitive closure over references of the union of the export set with all objects that are referenced by at least one persistent object.

to existing GemStone objects and execute code in GemStone by using any of the **GciSendMsg**, **GciPerform...**, or **GciExecute...** functions.

All of these functions return their results to the C application in the form of one or more OOPs (objects), through either return values or output parameters. To protect these result objects from premature garbage collection, GemBuilder *automatically* adds all of them to the export set. However, it adds them only when the application calls the functions; it does not add them when a user action calls the functions.

NOTE

GemBuilder applications with long-running user actions are vulnerable to OOP map bloat. Unless the application exits the user action from time to time (which allows the temporary objects to be scavenged), the temporary object cache will ultimately overflow to POM.

Objects that are created while in a user action call are protected from garbage collection until that user action exits and returns to Smalltalk — even if the objects are created when the user action code invokes a Smalltalk method. The new objects are not added to the export set; they are protected internally and are released as part of the code that unwinds the user action call.

GemBuilder does not automatically add other objects to the export set. It specifically does not add objects that it imports from the repository. The danger of premature removal (by other sessions) of an object that is already persistent is likely to be very small. And if the set becomes larger than is really necessary, garbage tends to accumulate in the repository, and GemStone slows down.

By default, GemBuilder thus strikes a reasonable balance between the need for performance and the preservation of objects needed by an application. The application can improve performance further by calling the **GciRelease...** functions at appropriate times, to reduce the export set's size and permit garbage collection of obsolete temporaries. The application should also be careful to call the **GciSaveObjs** function when it needs to be sure to retain an object that is not already in the export set.

1.12 Preparing to Execute GemStone Applications

The following information includes the requirements and recommendations for preparing your environment to execute C applications for GemStone. Your application may have additional requirements, such as environment variables that it uses.

GemStone Systems, Inc.

GemStone Environment Variables

Anyone who runs a GemStone application or process is responsible for setting the following environment variables:

GEMSTONE — A full pathname to your GemStone installation directory.

PATH — Add the GemStone bin directory to your path.

The following environment variables influence the behavior of GemStone and GemBuilder. You may wish to supply values or defaults for them when you or your users run your application or a Gem.

GEMSTONE_EXE_CONF — (not for RPC applications) A full path to a special GemStone configuration file for an executable, if any. See the *System Administration Guide for GemStone/S* for details.

GEMSTONE_SYS_CONF — (not for RPC applications) A full path to a special GemStone configuration file for your system, if any. See the *System Administration Guide for GemStone/S* for details.

GEMSTONE_NRS_ALL — A network resource string — a means for identifying certain GemStone file and process information. See the *System Administration Guide for GemStone/S* for details.

GEMSTONE_LANG — A means of identifying the language to use for messages. Under UNIX, it is a full pathname to a file containing message text. Under Windows, it is the name of the language, such as "german" or "spanish". See the *System Administration Guide for GemStone/S* for more details.

GCIUSER_DLL — (Windows only) A name or path that identifies a DLL file containing user actions.

GemStone Systems, Inc.

34

- |

GemStone Systems, Inc.

Chapter

Building Applications with GemBuilder for C

This chapter explains how to use GemBuilder to build your C application. Two versions of GemBuilder for C are available to you: GciLnk (the linked version) and GciRpc (the RPC version).

2.1 GciRpc and GciLnk

With GciRpc, your application exists in a process separate from the Gem. The two processes communicate through remote procedure calls. With GciLnk, your application and default Gem (the GemStone session) exist as a single process. Your application is expected to provide the main entry point. You can also run RPC Gems when you use GciLnk.

With GciRpc, because networking software is used for the remote procedure call to the Gem process, there's a fixed overhead (many milliseconds) associated with each GemBuilder call, independent of whatever object access is performed or Smalltalk code is executed.

The function **GciIsRemote** reports whether your application was linked with GciRpc — the "remote procedure call" version of GemBuilder — or GciLnk. The following paragraphs explain some of the differences between these two versions of GemBuilder.

April 2008

GemStone Systems, Inc.

Use GciRpc for Debugging

When debugging a new application, you must use GciRpc. You should use GciLnk *only* after your application has been properly debugged.

When using an RPC Gem, you usually achieve the best performance by using functions such as **GciTraverseObjs**, **GciStoreTrav**, and **GciFetchPaths**. Those functions are designed to reduce the number of network round-trips through remote procedure calls.

Use GciLnk for Performance

You can use the linked, single-Gem configuration to enhance performance significantly. With GciLnk, a GemBuilder function call is a machine-instruction procedure call (with overhead measured in microseconds) rather than a remote call over the network to a different process.

WARNING! Before using GciLnk, debug your C code in a process that does not include a Gem! For more information, see section "Risk of Database Corruption" on page 61.

With GciLnk, you usually achieve the best performance by using the simple **GciFetch**... and **GciStore**... functions instead of the complex object traversal functions. This makes the application easier to write.

However, you can also run RPC Gems under GciLnk, when you login to GemStone multiple times. The complex traversal functions should perform better in those sessions.

Multiple GemStone Sessions

If your application will be running multiple GemStone sessions simultaneously, or if you will need to run your application and the GemStone session on separate machines, then you will need to use either the GciRpc (remote procedure call) version of GemBuilder, or a non-default login session from GciLnk.

2.2 The GemBuilder Shared Libraries

The two versions of GemBuilder are provided as a set of shared libraries. A *shared library* is a collection of object modules that can be bound to an executable at run time. On Windows, shared libraries are known as *dynamically linked libraries*

GemStone Systems, Inc.

April 2008

(DLLs). The contents of a shared library are not copied into the executable. Instead, the library's main function loads all of its functions. Only one copy is loaded into memory, even if multiple client processes use the library at the same time. Thus, they "share" the library.

On UNIX, the GemBuilder library files <code>libgcirpc63.*</code> and <code>libgcilnk63.*</code> reside in <code>\$GEMSTONE/lib</code>. On Windows, the link files <code>gcilnk.lib</code> and <code>gcirpc.lib</code> are in <code>\$GEMSTONE/lib</code>, but the DLL files themselves, <code>gcilw63.dll</code>, <code>gcirw63.dll</code>, and <code>gsw63.dll</code>, are in <code>\$GEMSTONE/bin</code>.

2.3 Binding to GemBuilder at Run Time

Shared libraries are bound to their application at run time. The binding is done by code that is part of the application. If that code is not executed, the shared library is not loaded. With this type of binding, applications can decide at run time which GemBuilder library to use. They can also unbind at run time and rebind to the same or different shared libraries. The code is free to handle a run-time-bind error however it sees fit.

Building the Application

To build an application that run-time-binds to GemBuilder:

1. Include gcirtl.hf (not gci.hf) in the C source code.

However, applications are free to use their own run-time-bind interface instead of gcirtl, which is meant to be used from C. For example, a Smalltalk application would use the mechanism provided by the Smalltalk vendor to call a shared library.

2. Call GciRtlLoad(useRpc, ...) to load the RPC GemBuilder (if useRpc) or the linked GemBuilder (if not useRpc).

 $Call \verb"GciRtlLoad" before any other GemBuilder calls. Call \verb"GciRtlUnload" to unload the current version of GemBuilder.$

3. Link with gcirtlobj.o, not one of the GemBuilder libraries (libgcirpc63.* and libgcilnk63.*).

Chapter 4, "Compiling and Linking," tells how to compile and link your application.

GemStone Systems, Inc.

Searching for the Library

At run time the $\verb"gcirtl"$ code searches for the GemBuilder library in the following places:

- 1. Any directories specified by the application with GciRtlLoad.
- 2. The \$GEMSTONE/lib directory.
- 3. The normal operating system search, as described in the following sections.

How UNIX Matches Search Names with Shared Library Files

The UNIX operating system loader searches the following directories for matching file names, in this order:

1. Any path specified by an environment variable:

LD_LIBRARY_PATH	Solaris
LIBPATH	AIX
LD_LIBRARY_PATH	Linux

- 2. Any path recorded in the executable when it was built.
- 3. The global directory /usr/lib.

How Windows Matches Search Names with DLL Files

Windows treats a search name as a path to the DLL file it is looking for. However, the name as given may be an incomplete path, and Windows must complete it to find the file.

If the search name already has a file extension (even if it is a null extension, "."), then Windows retains the extension. Otherwise, it appends ".dll" as the file extension for the search name. For example, "*pgm*" has no extension and defaults to "*pgm.dll*", while "*pgm.*" has a null extension and is used as given.

If the search name (with extension) is a full path, Windows looks for a file at that full path. Otherwise, it searches a predetermined list of directories for a file of the given file name (with extension). The search succeeds with the first directory that has a file whose pathname matches the search name. It fails if no directory has a match.

Windows searches the following directories for matching file names, in this order:

- 1. The directory from which the current executable was loaded (where the executable file for the current process is located).
- 2. The current directory of the current process.

GemStone Systems, Inc.

- 3. The 32-bit Windows system directory, SYSTEM32.
- 4. The 16-bit Windows system directory, SYSTEM.
- 5. The Windows installation directory.
- 6. The directories that are listed in the PATH environment variable, in order.

The three Windows directories are rarely (if ever) used for anything relating to GemStone. For more information on locating and loading DLLs, consult your Windows documentation for the LoadLibrary C function.

GemStone Systems, Inc.

40

- |

GemStone Systems, Inc.

Chapter **3**

Writing C Functions To Be Called from GemStone

For certain operations, you may choose to write a C function rather than to perform the work in GemStone. For example, operations that are computationally intensive or are external to GemStone can be written as C functions and called from within a Smalltalk method (whose high-level structure and control is written in Smalltalk). This approach is similar to the concept of "user-defined primitives" offered by some other object-oriented systems.

This chapter describes how to implement C user action functions that can be called from GemStone, and how to call those functions from a GemBuilder application or a Gem (GemStone session) process.

3.1 Shared User Action Libraries

Although user actions can be linked directly into an application, they are usually placed in shared libraries so they can be loaded dynamically. The contents of a library are not copied into the executable. Instead, the library's main function loads all of its user actions. Only one copy is loaded into memory, even if multiple client processes use the library at the same time. See Chapter 2, "Building Applications with GemBuilder for C," for more information.

April 2008

GemStone Systems, Inc.

User action libraries are used in two ways: They can be *application user actions*, which are loaded by the application process, or *session user actions*, which are loaded by the session process. The operation that is used to load the library determines which type it is, not any quality of the library itself. Application and Gem executables can load any library.

Application user actions are the traditional GemStone user actions. They are used by the application for communication with the Gem or for an interactive interface to the user.

Session user actions add new functionality to the Gem, something like the traditional custom Gem. The difference here is that you only need one Gem, which can customize itself at run time. It loads the appropriate libraries for the code it is running. The decisions are made automatically within GemStone Smalltalk, rather than requiring the users to decide what Gem they need before they start their session.

3.2 How User Actions Work

Here's a quick overview of the sequence of events when a user action function is executed:

- 1. The Gem or your C application program initiates GemStone Smalltalk execution by calling one of the following functions: GciExecute, GciExecuteStr, GciExecuteStrFromContext, GciSendMsg, GciPerform, or GciContinue.
- 2. Your GemStone Smalltalk code invokes a user action function (written in C) by sending a message of the form: System userAction: aSymbol args

The *args* arguments are passed to the C user action function named *aSymbol*. (You must have already initialized that function before logging in to GemStone. See "Loading User Actions" on page 47.)

3. The C user action function can call any GemBuilder functions and any C functions provided in the application or the libraries loaded by the application (for application user actions), or provided in the libraries loaded by the Gem (for session user actions).

Specifically, the C user action function can call GemBuilder's structural access functions (**GciFetch**... and **GciStore**..., etc.) to read or modify, respectively, any objects that were passed as arguments to the user action.

GemStone Systems, Inc.

If a GemBuilder or other GemStone error is encountered during execution of the user action, control is returned to the Gem or your GemBuilder application as if the error had occurred during the call to **GciExecute** (or whichever GemBuilder function executed the GemStone Smalltalk code in step 1).

4. The C user action function must return an **OopType** as the function result, and must return control directly to the Smalltalk method from which it was called.

NOTE: Results are unpredictable if the C function uses **GCI_LONGJMP** instead of returning control to the GemStone Smalltalk virtual machine.

3.3 Developing User Actions

For your GemStone application to take advantage of user action functions, you do the following:

- **Step 1.** Determine which operations to perform in C user action functions rather than in Smalltalk. Then write the user action functions.
- Step 2. Create a user action library to package the functions.

Step 3. Provide the code to load the user action library.

- If the application is to load the library, add the loading code to your application.
- If the session is to load the library, use the GemStone Smalltalk method System class>>loadUserActionLibrary: for loading.
- **Step 4.** Write the Smalltalk code that calls your user action. Commit it to your GemStone repository.

Step 5. Debug your user action.

The following sections describe each of these steps.

Write the User Action Functions

Writing a C function to install as a user action called from Smalltalk is little different from writing other C functions. However, one important difference exists: user actions cannot reliably retain references to objects they create. The application that called the user action (whether written in C, Java, or Smalltalk) controls the export set—the set of OOPs to save after execution completes. Therefore, make sure your C application treats all argument and result objects of a

April 2008

GemStone Systems, Inc.

user action as temporary objects. Don't save the OOPs in static C variables for use by a subsequent invocation of the user action or by another C function.

Don't rely on **GciSaveObjs** to make the objects persistent. The application that called the user action can still call **GciReleaseOops** on the object that the user action needs to retain (or **GciReleaseAllOops** to release all objects at once).

To make a newly created object a permanent part of the GemStone repository, the user action has two options:

- Store the OOP of the new object into one of the argument objects known to be permanent, such as a collection created by the calling application (for example, a collection created in Smalltalk and committed to the repository).
- Return the OOP of the object as the function result.

After a user action returns, the persistence of the new object is determined by the normal semantics of the calling application.

If you are working in GemBuilder for Smalltalk, you can also explicitly save these user action objects by populating a collection in the user-definable portion of System sessionState using System > sessionStateAt:put:.Your user action can retain references to objects that you add to this collection in this way.

Create a User Action Library

Whether you have one user action or many, the way in which you prepare and package the source code for execution has significant effects upon what uses you can make of user actions at run time. It is important to visualize your intended execution configurations as you design the way in which you package your user actions.

To build a user action library:

- 1. Include gciua.hf in your C source code.
- 2. Define the initialization and shutdown functions.
- 3. Compile with shared library switches.
- 4. Link with gciualib.o and shared library switches.
- 5. Install the library in the \$GEMSTONE/ualib directory.

The gciua.hf Header File

User action libraries must always include the gciua.hf file, rather than the gci.hf file. Using the wrong file causes unpredictable results.

GemStone Systems, Inc.

The Initialization and Shutdown Functions

A user action library must define the initialization function **GciUserActionInit** and the shutdown function **GciUserActionShutdown**.

Defining the Initialization Function

Example 3.1 shows how the initialization function **GciUserActionInit** is defined, using the macro **GCIUSER_ACTION_INIT_DEF**. This macro must call the **GCI_DECLARE_ACTION** macro once for each function in the set of user actions.

Example 3.1

The **GCI_DECLARE_ACTION** macro associates the Smalltalk name of the user action function *userActionName* (a C string) with the C address of that function, *userActionFunction*, and declares the number or arguments that the function takes. A call to the macro looks similar to this:

GCI_DECLARE_ACTION("userActionName", userActionFunction, 1)

The macro expands to a block of C statements that install the user action into a table of such functions that GemBuilder maintains. Once a user action is installed, it can be called from GemStone.

The name of the user action, "*userActionName*", is a case-sensitive, null-terminated string that corresponds to the symbolic name by which the function is called from Smalltalk. The name is significant to 31 characters. It is recommended that the name of the user action be the same as the C source code name for the function, *userActionFunction*.

The last argument to the **GCI_DECLARE_ACTION** macro indicates how many arguments the C function accepts. This value should correspond to the number of arguments specified in the Smalltalk message. When it is 0, the function argument is void. Similarly, a value of 1 means one argument. The maximum number of arguments is 8. Each argument is of type **OopType**.

April 2008

GemStone Systems, Inc.

Your user action library may call **GCI_DECLARE_ACTION** repeatedly to install multiple C functions. Each invocation of **GCI_DECLARE_ACTION** must specify a unique *userActionName*. However, the same *userActionFunction* argument may be used in multiple calls to **GCI_DECLARE_ACTION**.

Defining the Shutdown Function

The shutdown function **GciUserActionShutdown** is defined by the **GCIUSER_ACTION_SHUTDOWN_DEF** macro. **GciUserActionShutdown** is called when the user action library is unloaded. It is provided so the user action library can clean up any system resources it has allocated. Do not make GemBuilder C calls from this function, because the session may no longer exist. In fact, **GciUserActionShutdown** can be left empty. Example 3.2 shows a shutdown definition that does nothing but report that it has been called.

Example 3.2

```
GCIUSER_ACTION_SHUTDOWN_DEF()
{
   /* Nothing needs to be done. */
   fprintf(stderr, "GciUserActionShutdown called.\n");
}
```

Compiling and Linking Shared Libraries

Shared user actions are compiled for and linked into a shared library. See Chapter 4, "Compiling and Linking," for instructions.

Be sure to check the output from your link program carefully. Linking with shared libraries does not require that all entry points be resolved at link time. Those that are outside of each shared library await resolution until application execution time, or even until function invocation time. You may not find out about incorrect external references until run time.

Using Existing User Actions in a User Action Library

With slight modifications, existing user action code can be used in a user action library. You need to include gciua.hf instead of gci.hf. Define a **GciUserActionShutdown**, and a **GciUserActionInit**, if it is not already present. Compile, link, and install according to the instructions for user action libraries.

GemStone Systems, Inc.

Using Third-party C Code With a User Action Library

Third-party C code has to reside in the same process as the C user action code. Link the third-party code into the user action library itself, and then you can call that code. It doesn't matter where you call it from.

Loading User Actions

GemBuilder does not support the loading of any default user action library. Applications and Gems must include code that specifically loads the libraries they require.

Loading User Action Libraries At Run Time

Dynamic run-time loading of user action libraries requires some planning to avoid name conflicts. If an executable tries to load a library with the same name as a library that has already been loaded, the operation fails.

When user actions are installed in a process, they are given a name by which GemBuilder refers to them. These names must be unique. If a user action that was already loaded has the same name as one of the user actions in the library the executable is attempting to load, the load operation fails. On the other hand, if the two libraries contain functions with the same implementation but different names, the operation succeeds.

NOTE

For backward compatibility, an exception to this behavior is made for name conflicts between application user actions and static user actions in custom Gems. The application is allowed to load its user action library, but the static Gem user action is always used. The application user action with the conflicting name is ignored.

Application User Actions

If the application is to load a user action library, implement an application feature to load it. The GemStone interfaces provide a way to load user actions from your application.

- GemBuilder for C applications: the GciLoadUserActionLibrary call
- Topaz applications: the **loadua** command

GemStone Systems, Inc.

• Smalltalk applications using GemBuilder for Smalltalk:

GBSM loadUserActionLibrary: ualib

NOTE Application user actions are deprecated in some versions of GemBuilder for Smalltalk.

The application must load application user actions after it initializes GemBuilder (**GciInit**) and before the user logs into GemStone (**GciLogin**). If the application attempts to install user actions after logging in, an error is returned.

Session User Actions

A linked or RPC Gem process can install and execute its own user action libraries. To cause the Gem to do this, use the

System class>>loadUserActionLibrary: method in your GemStone Smalltalk application code. A session user action library stays loaded until the session logs out.

The session must load its user actions after the user logs into GemStone (**GciLogin**). At that time, any application user actions are already loaded. If a session tries to load a library that the application has already defined, it gets an error. The loading code can be written to handle the error appropriately. Two sessions can load the same user action library without conflict.

Specifying the User Action Library

When writing scripts or committing to the database, you can specify the user action library as a full path or a simple base name. Always use the base name when you need portability. The code that GemBuilder uses to load a user action library expands the base name *ua* to a valid shared library name for the current platform.

For Solaris, AIX and Linux:

• lib**ua**.so

For Windows:

• *ua*.dll

and searches for the file in the following places in the specified order:

- 1. The current directory of the application or Gem.
- 2. The directory the executable is in, if it can be determined.
- 3. The \$GEMSTONE/ualib directory.

GemStone Systems, Inc.

4. The normal operating system search, as described in "Searching for the Library" on page 38.

Creating User Actions in Your C Application

Loading user action libraries at run time is the preferred behavior for GemBuilder applications. For application user actions, however, you have the option to create the user actions directly in your C application, not as part of a library. When you implement user actions this way, include gcirtl.hf or gci.hf in your C source code, instead of gciua.hf. The **GciUserActionInit** and

GciUserActionShutdown functions are not required, but the application must call the **GCI_DECLARE_ACTION** macro once for each function in the set of user actions.

After your application has successfully logged in to GemStone (via **GciLogin**), it may not call **GCI_DECLARE_ACTION**. If your application attempts to install user actions after logging in, an error will be returned.

Verify That Required User Actions Have Been Installed

After logging in to GemStone, your application can test for the presence of specific user actions by sending the following Smalltalk message:

```
System hasUserAction: aSymbol
```

This method returns *true* if your C application has loaded the user action named *aSymbol*, *false* otherwise.

For a list of all the currently available user actions, send this message:

System userActionReport

Write the Code That Calls Your User Actions

Once your application or Gem has a way to access the user action library, your GemStone Smalltalk code invokes a user action function by sending a message to the GemStone system. The message can take one of the following forms:

```
System userAction: aSymbol
System userAction: aSymbol with:arg1 [with:arg2] ...
System userAction: aSymbol withArgs:anArrayOfUpTo8Args
```

You can use the *with* keyword from zero to seven times in a message. The *aSymbol* argument is the name of the user action function, significant to 31 characters. Each method returns the function result.

April 2008

GemStone Systems, Inc.

Notice that these methods allow you to pass up to eight arguments to the C user action function. If you need to pass more than eight objects to a user action, you can create a Collection (for example, an instance of Array), store the objects into the Collection, and then pass the Collection as a single argument object to the C user action function:

| myArray |
myArray := Array new: 10.
"populate myArray, then send the following message"
System userAction: #doSomething with: myArray.

NOTE

You can also call a user action function directly from your C code, as you would any other C function.

Remote User Actions

The user action code that is called can be remote (on a different machine) from the Gem that invokes this method.

Limit on Circular Calls Among User Actions and Smalltalk

From Smalltalk you can invoke a user action, and within the user action you can do a **GciSend**, **GciPerform**, or **GciExecute**, that may in turn invoke another user action. This kind of circular function calling is limited in that no more than 47 user actions may be active at any one time on the current Smalltalk stack. If the limit is exceeded, GemStone raises an error.

Debug the User Action

Even if you intend to use your library only as session user actions, test them first as application user actions with an RPC Gem. As with applications, never debug user actions with linked versions.

WARNING!

Debug your C code in a process that does not include a Gem! For more information, see section "Risk of Database Corruption" on page 61.

Use the instructions for user actions in Chapter 4, "Compiling and Linking," to compile and link the user action library. Then load the user actions from the RPC version of your application or Topaz. To load from Topaz, use the **loadua** command.

GemStone Systems, Inc.

April 2008

3.4 Executing User Actions

User actions can be executed either in the GemBuilder application (client) process or in a Gem (server) process, or in both.

Choosing Between Session and Application User Actions

The distinction between application user actions that execute in the application and session user actions that execute in the Gem is interesting primarily when the two processes are running remotely, or when the application has more than one Gem process.

Remote Application and Gem Processes

When the application and Gem run on different machines and the Gem calls an application user action, the call is made over the network. Computation is done by the application where the application user action is running, and the result is returned across the network. Using a session user action eliminates this network traffic.

On the other hand, for overall efficiency you also need to consider which machine is more suitable for execution of the user action. For example, assume that your application acquires data from somewhere and wishes to store it in GemStone. You could write a user action to create GemStone objects from the data and then store the objects. It might make more sense to execute the user action in the application process rather than transport the raw data to the Gem.

Alternatively, assume there is a GemStone object that could require processing before the application could use it, like a matrix on which you need to perform a Fast Fourier Transform (FFT). If the Gem runs on a more powerful machine than the client, you may wish to run an FFT user action in the Gem process and send the result to your application.

Applications With Multiple Gems

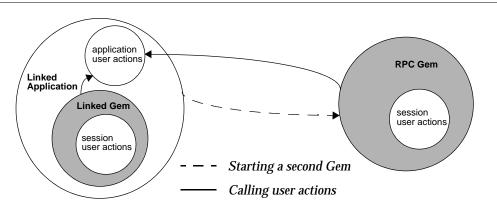
In most situations, session user actions are preferable, because the Gem does not have to make calls to the application. In the case of a linked application, however, an application user action is just as efficient for the linked Gem, because the Gem and application run as one process. Using an application user action guarantees that if any new sessions are created, they will have access to the same user action functions as the first session.

GemStone Systems, Inc.

Every Gem can access its own session user actions and the application user actions loaded by its application. A Gem cannot access another Gem's session user actions, however, even when the Gems belong to the same application.

Although a linked application and its first Gem run in the same process, that process can have session and application user actions, as in Figure 3.1. Application user actions, loaded by the application's loading function, are accessible to all the Gems. Session user actions in the same process, loaded by the System class>loadUserActionLibrary: method, are not accessible to the RPC Gem. Conversely, the RPC Gem's user actions are not accessible to the linked Gem.





The following sections discuss the various possible configurations in detail.

Running User Actions with Applications

User actions can be executed in the user application process under two configurations of GemStone processes. The configurations differ depending upon whether the application is linked or RPC.

With an RPC Application

Figure 3.2 illustrates how various architectural components are distributed among three GemStone processes when a set of user actions executes with an RPC application.

GemStone Systems, Inc.

April 2008

Figure 3.2 Application User Actions and RPC Applications in GemStone Processes

C App + GciRpc + AppUserActions	Gem	Stone]
---------------------------------	-----	-------	---

In this configuration, the application runs in a separate process from any Gem. Each time the application calls a GemBuilder C function, the function uses remote procedure calls to communicate with a Gem. The remote procedure calls are used whether the Gem is running on the same machine as the application, or on another machine across the network.

The user actions run in the same process as the application. If they call GemBuilder functions, those functions also use remote procedure calls to communicate with the Gem.

In this configuration, all your code executes as a GemStone client (on the application side). It can thus execute on any GemStone client platform; it is not restricted to GemStone server platforms. Care should be taken in coding to minimize remote procedure call overhead and to avoid excessive transportation of GemStone data across the network. The following list enumerates some of the conditions in which you may find occasion to use this configuration:

- The application and/or the user action needs to be debugged or tested.
- The user action depends on facilities or implement capabilities for the application environment. Screen management, GUI operations, and control of specialized hardware are possibilities.
- The application acquires data from somewhere and wishes to store it in GemStone. The user action creates the requisite GemStone objects from the data and then commits them to the repository.

NOTE:

You can run RPC Topaz as the C application in this configuration for debugging to perform unit testing of user action libraries. Apply a source-level debugger to the Topaz executable, load the libraries with the Topaz **loadua** command, then call the user actions directly from GemStone Smalltalk.

With a Linked Application

Figure 3.3 illustrates how various architectural components are distributed between two GemStone processes when a set of user actions executes with a linked application.

GemStone Systems, Inc.

Figure 3.3 Session User Actions and Linked Applications in GemStone Processes

C App + GciLnk + SessUserActions + Gem	Stone	
C App + GCILNK + SessUserActions + Gem	Stone	

In this configuration, the application, the user actions, and one Gem all run in the same process (on the same machine). All function calls, from the application to GemBuilder and between GemBuilder and the Gem, are resolved by ordinary C-language linkage, not by remote procedure calls.

Since a Gem is required for each GemStone session, the first session uses the (linked) Gem that runs in your application process. This Gem has the advantages that it does not incur the overhead of remote procedure calls, and may not incur as much network traffic. It has the disadvantage that it must run in the same process as the Gem, so that work cannot be distributed between separate client and server processes. Since the application cannot continue processing while the Gem is at work, the non-blocking GemBuilder functions provide no benefit here.

If a linked application user logs in to GemStone more than once, GemStone creates a new RPC Gem process for each new session. (These sessions would be additions to the configuration of Figure 3.3.) If one of these sessions invokes a user action, the user action executes in the same process as the application. If the user action then calls a GemBuilder function, that call is serviced by the linked Gem, not by the Gem from which the user action was invoked.

In this configuration, your code executes only on GemStone server platforms. It cannot execute on client-only platforms because a Gem is part of the same process. The occasions for using this configuration are much the same as those for running user actions with an RPC application, except that you should not use this one for debugging.

WARNING! **Debug your user actions in a process that does not include a Gem!** For more information, see "Risk of Database Corruption" on page 61.

Running User Actions with Gems

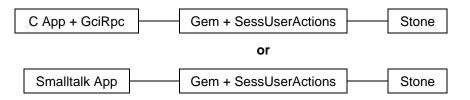
Just as with applications, there are two forms of Gems: linked and RPC. The linked Gem is embedded in the gcilnk library and is only used with linked applications.

Figure 3.4 illustrates how various architectural components are distributed among three GemStone processes when a set of user actions executes with an RPC Gem.

GemStone Systems, Inc.

April 2008

Figure 3.4 Session User Actions and RPC Gems in GemStone Processes



An RPC Gem executes in a separate process that can install and execute its own user actions. The RPC Gem is RPC because it communicates by means of remote procedure calls, through an RPC GemBuilder, with an application in another process.

However, it is also a separate C program. The Gem itself also uses GemBuilder directly, to interact with the database. That is the reason why the RPC Gem is linked with the gcilnk library. The user action in this configuration executes in the same process as the Gem, with the GemBuilder that does *not* use remote procedure calls.

CAUTION

Debug your user actions in a process that does not include a Gem. For more information, see "Risk of Database Corruption" on page 61.

The following list enumerates some of the conditions in which you may find occasion to use this configuration:

- You wish to execute the user action from a Smalltalk application using GemBuilder for Smalltalk. This configuration is required for that purpose.
- You wish the user action to be available to all or many other C applications.
- The user action is called frequently from GemStone. This configuration eliminates network traffic between GemBuilder and GemStone.
- The user action makes many calls to GemBuilder. This configuration avoids remote procedure call overhead.
- You have a GemStone object or objects that you wish to process first, and your application needs the result. The processing may be substantial. Your GemStone server machine may be more powerful than your client machine and could do it more quickly, or it might have specialized software the user action needs. Also, the result might be smaller and could reduce network traffic.

GemStone Systems, Inc.

For example, the user action might retrieve a data matrix and a filter from GemStone, perform a Fast Fourier Transform, and send the result to the application.

Running User Actions with Applications and Gems

Figure 3.5 illustrates how various architectural components are distributed among three GemStone processes when one set of user actions executes with an RPC application and another set of user actions executes with an RPC Gem.

Figure 3.5 RPC Applications and Gems with User Actions in GemStone Processes

C App + GciRpc + AppUserActions	\square	Gem + SessUserActions	∟	Stone

This configuration is a combination of previous configurations. The application and the Gem run in separate processes. User actions in the first set execute in the application process, and user actions in the second set execute in the Gem process.

When user actions are installed in a process, they are given a name by which GemBuilder refers to them. If a user action in the application has the same name as a user action in the Gem, then the one in the Gem is always used, and the one in the application is ignored.

The two types of user actions could also exist in one linked process, as shown in Figure 3.6.

Figure 3.6 Application and Session User Actions in GemStone Processes

C App + GciLnk + AppUserActions + Gem + SessUserActions

In this configuration, the user actions can be loaded as either application or session user actions; it would be the same from the point of view of the linked Gem. Application user actions would be just as efficient as session user actions, because they are part of the Gem process. If a linked application user logs in to GemStone more than once, GemStone creates a new RPC Gem process for each new session, additions to the configuration of Figure 3.6. The RPC Gems do not have access to the linked Gem's session user actions. So it is generally better to load them as application user actions, just in case.

GemStone Systems, Inc.

April 2008

Chapter **Chapter Compiling and Linking**

This chapter describes how to compile and link your C applications and user actions.

The focus is directly on operations for each compiling or linking alternative on each GemStone server platform. It is assumed that you already know which alternatives you want to use, and why, and when. Those topics are part of the application design and code implementation, which are described in other chapters of this manual.

All operations are illustrated as though you are issuing commands at a command-line prompt. You may choose to take advantage of your system's programming aids, such as the UNIX **make** utility and predefined environment variables, to simplify compilation and linking. Whatever you choose, be sure that you designate options and operations that are equivalent to those shown here.

NOTE

Much of the material in this chapter is system-specific and, therefore, subject to change by compiler vendors and hardware manufacturers. Please check your GemStone Release Notes and vendor publications for possible updates.

GemStone Systems, Inc.

4.1 Development Environment and Standard Libraries

Set the GEMSTONE environment variable to your GemStone installation directory. The command lines shown in this chapter assume that this has been done. No other environment variables are required to find the GemStone C libraries.

GemStone requires linking with certain architecture-specific "standard" C libraries on some platforms.¹ The order in which these libraries are specified can be significant; be sure to retain the ordering given in the command lines to follow in this section.

The environment of the supported UNIX platforms is System V. On these platforms, the /usr/bin directory should be present in the PATH environment variable. If /usr/ucb is also present in PATH, then it should come after /usr/bin. The System V "standard" C libraries (*not* Berkeley) should be used in linking.

4.2 Compiling C Source Code for GemStone

The following information includes the requirements and recommendations for compiling C applications or user actions for GemStone. Your C code may have additional requirements, such as compile options or environment variables.

The C++ Compiler

Use a required or recommended C++ compiler to compile your GemStone C application. For supported compilers, see the section entitled "Check the System Requirements?" in the *GemStone Installation Guide* for your platform.

Compilation Options

When you compile, specify each directory that is to be searched for include files separately by repeating the -I option. At a minimum, you should specify the GemStone include directory.

The -c option inhibits the "load and go" operation, so compilation ends when the compiler has produced an object file.

GemStone Systems, Inc.

April 2008

^{1.} The *socket* library in particular contains operating system calls that support TCP/IP sockets. The functions for this purpose sometimes also require functions that are found in yet other system libraries.

For information on most options, please consult your compiler documentation.

Compilation Command Lines

Simple example command lines for compiling C source code on each platform follow.

The first command line for each platform illustrates how to compile a simple application program named *appl*, whose source contains one code file, *appl*.c. Its result is one object file, *appl*.o.

The second command line for each platform illustrates how to compile the user action file *useract*.c. For simplicity, this file is assumed to be a library containing both the source code for one set of user actions and the implementation of the function that installs them all with GemStone. Its result is one object file, *useract*.o. Some platforms require the object files that are put in a user action library to be compiled with special flags.

If you have multiple application or user action files, they should all be compiled under these same basic conditions.

Solaris (Sun):

```
$ CC -mt -D_REENTRANT -D_LARGEFILE64_SOURCE -xildoff
-xarch=v8plus -xchip=ultra2 -I$GEMSTONE/include -c appl.c
-0 appl.0
```

\$ CC -mt -D_REENTRANT -D_LARGEFILE64_SOURCE -xildoff -xarch=v8plus -xchip=ultra2 -I\$GEMSTONE/include -c useract.c -o useract.o

AIX (IBM):

```
$ g++ -fno-strict-aliasing -D_LARGEFILE64_SOURCE
-D_REENTRANT -D_GNU_SOURCE -pthread -Wformat -Wshadow
-mcpu=powerpc -I$GEMSTONE/include -c appl.c -o appl.o
$ g++ -fno-strict-aliasing -D_LARGEFILE64_SOURCE
```

-D_REENTRANT -D_GNU_SOURCE -pthread -Wformat -Wshadow -mcpu=powerpc -I\$GEMSTONE/include -mcpu=powerpc -c *useract*.c -o *useract*.o

GemStone Systems, Inc.

Linux:

\$ g++	-march	1=penti	lum -fno	o-stric	t-alia	sing		
-D_	LARGE	FILE64_	SOURCE	-D_REEN	JTRANT	-D_GNU	J_SOURCE	-Wformat
–Ws	shadow	-I\$GEN	ISTONE / S	include	-с арр	<i>ol</i> .c -o	appl.0	

\$ g++ -march=pentium -fno-strict-aliasing -D_LARGEFILE64_SOURCE -D_REENTRANT -D_GNU_SOURCE -Wformat -Wshadow -I\$GEMSTONE/include -c useract.c -o useract.o

The -D_REENTRANT switch is required.

Windows:

```
C:\> cl /Zi /MD /TP /nologo /DWIN32 /D_CONSOLE /D_DLL /W3 /I%GEMSTONE%\include /c appl.c /Foappl.obj
```

C:\> cl /Zi /MD /TP /nologo /DWIN32 /D_CONSOLE /D_DLL /W3 -DNATIVE /I%GEMSTONE%\include /c useract.c -Fouseract.obj

The /DWIN32 switch is required.

4.3 Linking C Object Code with GemStone

The following information includes the requirements and recommendations for linking C applications or user actions with GemStone. Your code may have additional requirements, such as link options or libraries.

Linking with shared libraries does not require that all entry points be resolved at link time. Those that are outside of each shared library await resolution until application execution time, or even until function invocation time.

NOTE

When you link a user action shared library, be aware of the dangers of incorrect unresolved external references. If you misspell a function call, you may not find out about it until run-time, when your process dies with an unresolved external reference error. Be sure to check your link program's output carefully.

60

GemStone Systems, Inc.

April 2008

Risk of Database Corruption

CAUTION

Debug your C code in a process that does not include a Gem.

Do not log into GemStone in a linked application or run a Gem with your user actions until your C code has been properly debugged.

When your C code executes in the same process as a Gem, it shares the same address space as the GemStone database buffers and object caches that are part of the Gem. If that C code has not yet been debugged, there is a danger that it might use a C pointer erroneously. Such an error could overwrite the Gem code or its data, with unpredictable and disastrous results. It is conceivable that such corruption of the Gem could lead it to perform undesired GemStone operations that might then leave your database irretrievably corrupt. The only remedy then is to restore the database from a backup.

There are three circumstances under which this risk arises:

- You are running your linked application and you have logged into GemStone.
- You are running any linked application and you are executing one of your user actions from the application.
- You are running any Gem, even a remote Gem, and you are executing one of your user actions from the Gem.

To avoid the risk, you must run your C code in some process that does not include a Gem. If the Gem is in a separate process, it has a separate address space that your C code should not be able to access. Use the RPC version of an application, and run any user actions from the application.

If you login to a linked session, GemStone records an entry to that effect in the Gem's system log file, gemsys.log. Check that log file to assure yourself that you are using a correct configuration for debugging.

GemStone Link Files

The following files can be found in the GemStone lib directory.

gcirtlobj.o (UNIX/Linux) Used when run-time-binding GemBuilder.

gcirtl.lib (Windows) Used when run-time-binding GemBuilder.

April 2008

GemStone Systems, Inc.

gciualib.o (UNIX/Linux) Used when building a user action library.

- gciualib.obj (Windows) Used when building a user action library.
- libgcilnk63.so (UNIX/Linux) GemBuilder LNK library.
- gcilnk.lib(Windows) GemBuilder LNK library.
- libgcirpc63.so (UNIX/Linux) GemBuilder RPC library.
- gcirpc.lib (Windows) GemBuilder RPC library

The Linker

On UNIX/Linux, use the same C compiler to link your GemStone C code as you used to compile it.

On Windows, use the link program that comes with the same C compiler that you used to compile your GemStone C code.

Link Options

The $-\circ$ option designates the path of the executable file produced by the link operation.

Be sure to employ at the appropriate times the link option that designates symbolic debugging (often -g).

For information on most options, please consult your linker (compiler) documentation.

Command Line Assumptions

Simple example command lines for linking object code on each platform follow. Each command line illustrates how to link a simple application program named *appl* with one application object file, *appl*. o. Its result is one executable file, *appl* or *appl*. exe, depending on your platform.

User action lines illustrate how to link one user action object file *useract*. \circ with GemStone libraries to produce a user action library.

GemStone Systems, Inc.

April 2008

If you have multiple application or user action files, they should all be linked under the same basic conditions.

Linking Applications That Bind to GemBuilder at Run Time

Solaris (Sun):

```
$ CC -xildoff -i appl.o $GEMSTONE/lib/gcirtlobj.o
    -B dynamic -lc -lpthread -ldl -lrt -lsocket -lnsl -lm
    -o appl
```

AIX (IBM):

```
$ /usr/vac/bin/xlc_r -Wl,-bbigtoc,-bmaxdata:0xD0000000/dsa
appl.o $GEMSTONE/lib/gcirtlobj.o -L/usr/lib/threads
    -lpthreads -lm -lc_r -ldl -Wl,-bstatic,-bh:0 -lsupc++
    -lgcc -lgcc_eh -lgcc_s -o appl
```

Linux:

```
$ g++ appl.o $GEMSTONE/lib/gcirtlobj.o
    -Wl,-Bdynamic,--allow-multiple-definition,--warn-once
    -lpthread -lcrypt -ldl -lc -lm -lrt -o appl
```

Windows

```
C:\> link /DEBUG /OPT:REF /INCREMENTAL:NO /MAP /nologo
appl.obj %GEMSTONE%\lib\gcirtl.lib wsock32.lib
netapi32.lib advapi32.lib comdlg32.lib user32.lib
gdi32.lib kernel32.lib winspool.lib /out:appl.exe
```

Linking User Actions into Shared Libraries

Solaris (Sun):

\$ ld -G -B symbolic -h libuseract.so -i useract.o \$GEMSTONE/lib.gciualib.o -o libuseract.so -B dynamic -lc -lpthread -ldl -lrt -lsocket -lnsl -lm

AIX (IBM):

```
$ /usr/vac/bin/xlc_r -G -Wl,-bbigtoc -q32 useract.o
$GEMSTONE/lib/gciualib.o -o libuseract.so -e
GciUserActionLibraryMain -L/usr/lib/threads -lpthreads
-lm -lc_r -ldl -Wl,-bstatic,-bh:0 -lstdc++ -lsupc++
-lgcc -lgcc_eh -lgcc_s
```

April 2008

GemStone Systems, Inc.

Linux:

\$ g++	-shared	-Wl,-Bs	ymboli	c,-h	lib u a	l.so	useract.o		
\$GI	EMSTONE/	lib/gciu	alib.o	-0	lib us	eract.	SO		
-W]	l , -Bdynar	mic,al	low-mu	ltip	le-de	efini	ition,	-warn-o	nce
-1p	othread -	-lcrypt	-1d1 -	lc -	lm -l	lrt			

Windows

C:\> link /dll /entry:_DllMainCRTStartup@12 /OPT:REF /INCREMENTAL:NO /MAP /nologo wsock32.lib netapi32.lib advapi32.lib comdlg32.lib user32.lib gdi32.lib kernel32.lib winspool.lib /out:useract.dll useract.obj %GEMSTONE%\lib\gciualib.obj

GemStone Systems, Inc.

April 2008

Chapter5666677878887888</tr

This chapter describes the GemBuilder functions that may be called by your C application program.

5.1 Function Summary Tables

Tables 5.1 through 5.9 summarize the GemBuilder C functions and the services that they provide to your application.

GciAbort	Abort the current transaction.
GciAddSaveObjsToReadSet	Add all objects in the export set to the read set of the current transaction.
GciAlteredObjs	Within a given array of cached objects, find those that have changed in the database.
GciBegin	Begin a new transaction.
GciCheckAuth	Gather the current authorizations for an array of database objects.
GciCommit	Write the current transaction to the database.
GciDirtyObjsInit	Begin tracking which objects in the session workspace change.

 Table 5.1 Functions for Controlling Sessions and Transactions

April 2008

GemStone Systems, Inc.

GciDirtySaveObjs	Find all objects in the export set that have changed since the last changes were found.
GciGetSessionId	Find the ID number of the current user session.
GciHardBreak	Interrupt GemStone and abort the current transaction.
GciInit	Initialize GemBuilder.
GciInitAppName	Override the default application configuration file name.
GciInstallUserAction	Associate a C function with a Smalltalk user action.
GciIsRemote	Determine whether the application is running linked or remotely.
GciLoadUserActionLibrary	Load an application user action library.
GciLogin	Start a user session.
GciLogout	End the current user session.
GciNbAbort	Abort the current transaction (nonblocking).
GciNbBegin	Begin a new transaction (nonblocking).
GciNbCommit	Write the current transaction to the database (nonblocking).
GciProcessDeferredUpdates	Process deferred updates to objects that do not allow direct structural update.
GciReleaseAllOops	Mark all imported GemStone OOPs as eligible for garbage collection.
GciReleaseOops	Mark an array of GemStone OOPs as eligible for garbage collection.
GciRtlIsLoaded	Report whether a GemBuilder library is loaded.
GciRtlLoad	Load a GemBuilder library.
GciRtlUnload	Unload a GemBuilder library.
GciSaveObjs	Mark an array of OOPs as ineligible for garbage collection.
GciSessionIsRemote	Determine whether or not the current session is using a Gem on another machine.
GciSetNet	Set network parameters for connecting the user to the Gem and Stone processes.
GciSetSessionId	Set an active session to be the current one.
GciShutdown	Logout from all sessions and deactivate GemBuilder.
GciUserActionInit	Declare user actions for GemStone.
GciUserActionShutdown	Enable user-defined clean-up for user actions.

Table 5.1	Functions for Controlling Sessions and Transactions ((Continued)
-----------	---	-------------

GemStone Systems, Inc.

April 2008

66

- |

CoiCollinDrograge	Determine if a ComPuilder call is sumertly in progress
GciCallInProgress	Determine if a GemBuilder call is currently in progress.
GciClearStack	Clear the Smalltalk call stack.
GciContinue	Continue code execution in GemStone after an error.
GciContinueWith	Continue code execution in GemStone after an error.
GciDbgEstablish	Specify the debugging function for GemBuilder to execute before most calls to GemBuilder functions.
GciEnableSignaledErrors	Establish or remove GemBuilder visibility to signaled errors from GemStone.
GciErr	Prepare a report describing the most recent GemBuilder error.
GciHandleError	Check the previous GemBuilder call for an error.
GciInUserAction	Determine whether or not the current process is executing a user action.
GciNbContinue	Continue code execution in GemStone after an error (nonblocking).
GciNbContinueWith	Continue code execution in GemStone after an error (nonblocking).
GciPollForSignal	Poll GemStone for signal errors without executing any Smalltalk methods.
GciPopErrJump	Discard a previously saved error jump buffer.
GciPushErrHandler	Associate GemBuilder error handling with a jump buffer by pushing a jump buffer onto the stack.
GciPushErrJump	Associate GemBuilder error handling with a jump buffer by pushing a jump buffer onto the stack.
GciRaiseException	Signal an error, synchronously, within a user action.
GciSetErrJump	Enable or disable the current error handler.
GciSoftBreak	Interrupt the execution of Smalltalk code, but permit it to be restarted.

Table 5.3 Functions for Compiling and Executing Smalltalk Code in the Database

GciClassMethodForClass	Compile a class method for a class.
GciExecute	Execute a Smalltalk expression contained in a String object.
GciExecuteFromContext	Execute a Smalltalk expression contained in a String object as if it were a message sent to another object.
GciExecuteStr	Execute a Smalltalk expression contained in a C string.
GciExecuteStrFromContext	Execute a Smalltalk expression contained in a C string as if it were a message sent to an object.
GciInstMethodForClass	Compile an instance method for a class.

April 2008

GemStone Systems, Inc.

GciNbExecute	Execute a Smalltalk expression contained in a String object (nonblocking).
GciNbExecuteStr	Execute a Smalltalk expression contained in a C string (nonblocking).
GciNbExecuteStrFromContext	Execute a Smalltalk expression contained in a C string as if it were a message sent to an object (nonblocking).
GciNbPerform	Send a message to a GemStone object (nonblocking).
GciNbPerformNoDebug	Send a message to a GemStone object, and temporarily disable debugging (nonblocking).
GciPerform	Send a message to a GemStone object.
GciPerformNoDebug	Send a message to a GemStone object, and temporarily disable debugging.
GciPerformSymDbg	Send a message to a GemStone object, using a String object as a selector.
GciPerformTraverse	First send a message to a GemStone object, then traverse the result of the message.
GciSendMsg	Send a message to a GemStone object.

Table 5.3 Functions for Compiling and Executing Smalltalk Code in the Database

Table 5.4 Functions for Accessing Symbol Dictionaries

GciResolveSymbol	Find the OOP of the object to which a symbol name refers, in the context of the current session's user profile.
GciResolveSymbolObj	Find the OOP of the object to which a symbol object refers, in the context of the current session's user profile.
GciSymDictAt	Find the value in a symbol dictionary at the corresponding string key.
GciSymDictAtObj	Find the value in a symbol dictionary at the corresponding object key.
GciSymDictAtObjPut	Store a value into a symbol dictionary at the corresponding object key.
GciSymDictAtPut	Store a value into a symbol dictionary at the corresponding string key.
GciTraverseObjs	Find the value in a symbol KeyValue dictionary at the corresponding string key.
GciStrKeyValueDictAtObj	Find the value in a symbol KeyValue dictionary at the corresponding object key.
GciStrKeyValueDictAtObj Put	Store a value into a symbol KeyValue dictionary at the corresponding object key.
GciStrKeyValueDictAtPut	Store a value into a symbol KeyValue dictionary at the corresponding string key.

GemStone Systems, Inc.

April 2008

68

GciCreateByteObj	Create a new byte-format object.
GciCreateOopObj	Create a new pointer-format object.
GciGetFreeOop	Allocate an OOP.
GciGetFreeOops	Allocate multiple OOPs.
GciNewByteObj	Create and initialize a new byte object.
GciNewCharObj	Create and initialize a new character object.
GciNewDateTime	Create and initialize a new date-time object.
GciNewOop	Create a new GemStone object.
GciNewOops	Create multiple new GemStone objects.
GciNewOopUsingObjRep	Create a new GemStone object from an existing object report.
GciNewString	Create a new String object from a C character string.
GciNewSymbol	Create a new Symbol object from a C character string.

Table 5.5	Functions for Creating and Initializing Objects
-----------	---

Table 5.6 Functions and Macros for Converting Objects and Value	les
---	-----

(MACRO) Convert a C Boolean value to a GemStone Boolean	
(MACRO) Convert a C Boolean value to a GemStone Boolean object.	
(MACRO) Convert a C character value to a GemStone Character object.	
Convert a C date-time representation to GemStone's.	
Convert a GemStone date-time representation to C's.	
Convert a long containing an encoded OOP back to the original OOP.	
Convert the contents of a DateTime object and place the results in a C structure.	
Convert a C double value to a Float object.	
(MACRO) Determine whether or not a long can be translated into a SmallInteger.	
Find a GemStone object that corresponds to a C long integer.	
(MACRO) Find a GemStone object that corresponds to a C long integer.	
(MACRO) Determine whether or not a GemStone object represents a Boolean value.	

April 2008

GemStone Systems, Inc.

GCI_OOP_IS_SMALL_INT	(MACRO) Determine whether or not a GemStone object represents a SmallInteger.
GCI_OOP_IS_SPECIAL	(MACRO) Determine whether or not a GemStone object has a special representation.
GciOopToBool	Convert a Boolean object to a C Boolean value.
GCI_OOP_TO_BOOL	(MACRO) Convert a Boolean object to a C Boolean value.
GciOopToChr	Convert a Character object to a C character value.
GCI_OOP_TO_CHR	(MACRO) Convert a Character object to a C character value.
GciOopToFlt	Convert a Float object to a C double value.
GciOopToEncodedLong	Convert an OOP to a long integer encoded such that the value of the long is representable as a SmallInteger.
GciOopToLong	Convert a Gemstone object to a C long integer value.
GCI_OOP_TO_LONG	(MACRO) Convert a GemStone object to a C long integer value.
GciOopToUnsignedLong	Convert a SmallInteger or LargePositiveInteger object to an unsigned long.
GciUnsignedLongToOop	Find a GemStone object that corresponds to a C unsigned long integer.

Table 5.6 Functions and Macros for Converting Objects and Values (Continued)

Table 5.7 Object Traversal and Path Functions and Macros

GCI_ALIGN	(MACRO) Align an address to a word boundary.
GciClampedTraverseObjs	Traverse an array of objects, subject to clamps.
GciExecuteStrTrav	Execute a string and traverse the result of the execution.
GciFetchPaths	Fetch selected multiple OOPs from an object tree.
GciFindObjRep	Fetch an object report in a traversal buffer.
GCI_IS_REPORT_CLAMPED	(MACRO) Determine whether or not an object was clamped during traversal.
GciMoreTraversal	Continue object traversal, reusing a given buffer.
GciNbClampedTraverseObjs	Traverse an array of objects, subject to clamps (nonblocking).
GciNbExecuteStrTrav	Execute a string and traverse the result of the execution (nonblocking).
GciNbMoreTraversal	Continue object traversal, reusing a given buffer (nonblocking).
GciNbStoreTrav	Store multiple traversal buffer values in objects (nonblocking).
GciNbStoreTravDo	Store multiple traversal buffer values in objects, execute the specified code, and return the resulting object (non-blocking).

GemStone Systems, Inc.

April 2008

70

GciNbStoreTravDoTrav	Combine a GciNbStoreTravDo() call and a GciNbClampedTrav() call into a single function.	
GciNbTraverseObjs	Traverse an array of GemStone objects (nonblocking).	
GciObjRepSize	Find the number of bytes in an object report.	
GciPathToStr	Convert a path representation from numeric to string.	
GciPerformTrav	First send a message to a GemStone object, then traverse the result of the message.	
GciPerformTraverse	First send a message to a GemStone object, then traverse the result of the message.	
GciStorePaths	Store selected multiple OOPs into an object tree.	
GciStoreTrav	Store multiple traversal buffer values in objects.	
GciStoreTravDo	Store multiple traversal buffer values in objects, execute the specified code, and return the resulting object.	
GciStoreTravDoTrav	Combine a GciStoreTravDo() call and a GciClampedTrav() call into a single function.	
GciStrToPath	Convert a path representation from string to numeric.	
GciTraverseObjs	Traverse an array of GemStone objects.	
GCI_VALUE_BUFF	(MACRO) Find a pointer to the value buffer of an object report.	
GciVersion	Return a string that describes the GemBuilder version.	

Table 5.7 Object Traversal and Path Functions and Macros (Continued)

Table 5.8 Structural Access Functions and Macros

GciAddOopToNsc	Add an OOP to the unordered variables of a nonsequenceable collection.
GciAddOopsToNsc	Add multiple OOPs to the unordered variables of a nonsequenceable collection.
GciAppendBytes	Append bytes to a byte object.
GciAppendChars	Append a C string to a byte object.
GciAppendOops	Append OOPs to the unnamed variables of a collection.
GciClassNamedSize	Find the number of named instance variables in a class.
GciFetchByte	Fetch one byte from an indexed byte object.
GciFetchBytes	Fetch multiple bytes from an indexed byte object.
GciFetchChars	Fetch multiple ASCII characters from an indexed byte object.
GciFetchClass	Fetch the class of an object.

April 2008

GemStone Systems, Inc.

GciFetchNamedOop	Fetch the OOP of one of an object's named instance variables.	
GciFetchNamedOops	Fetch the OOPs of one or more of an object's named instance variables.	
GciFetchNamedSize	Fetch the number of named instance variables in an object.	
GciFetchNameOfClass	Fetch the class name object for a given class.	
GciFetchObjImpl	Fetch the implementation of an object.	
GciFetchObjInfo	Fetch information and values from an object.	
GciFetchOop	Fetch the OOP of one instance variable of an object.	
GciFetchOops	Fetch the OOPs of one or more instance variables of an object.	
GciFetchSize	Fetch the size of an object.	
GciFetchVaryingOop	Fetch the OOP of one unnamed instance variable from an indexed pointer object or NSC.	
GciFetchVaryingOops	Fetch the OOPs of one or more unnamed instance variables from an indexed pointer object or NSC.	
GciFetchVaryingSize	Fetch the number of unnamed instance variables in a pointer object or NSC.	
GciHiddenSetIncludesOop	Determines whether the given OOP is present in the specified hidden set.	
GciIsKindOf	Determine whether or not an object is some kind of a given class or class history.	
GciIsKindOfClass	Determine whether or not an object is some kind of a given class.	
GciIsSubclassOf	Determine whether or not a class is a subclass of a given class or class history.	
GciIsSubclassOfClass	Determine whether or not a class is a subclass of a given class.	
GciIvNameToIdx	Fetch the index of an instance variable name.	
GciNscIncludesOop	Determines whether the given OOP is present in the specified unordered collection.	
GciObjExists	Determine whether or not a GemStone object exists.	
GciObjInCollection	Determine whether or not a GemStone object is in a Collection.	
GciRemoveOopFromNsc	Remove an OOP from an NSC.	
GciRemoveOopsFromNsc	Remove one or more OOPs from an NSC.	
GciReplaceOops	Replace all instance variables in a GemStone object.	
GciReplaceVaryingOops	Replace all unnamed instance variables in an NSC object.	
GciSetVaryingSize	Set the size of a collection.	

Table 5.8 Structural Access Functions and Macros (Continued	Table 5.8	Structural Access	Functions and	Macros (Continued)
---	-----------	-------------------	----------------------	--------------------

GemStone Systems, Inc.

April 2008

72

— |

GciStoreByte	Store one byte in a byte object.
GciStoreBytes	(MACRO) Store multiple bytes in a byte object.
GciStoreChars	Store multiple ASCII characters in a byte object.
GciStoreIdxOop	Store one OOP in a pointer object's unnamed instance variable.
GciStoreIdxOops	Store one or more OOPs in a pointer object's unnamed instance variables.
GciStoreNamedOop	Store one OOP into an object's named instance variable.
GciStoreNamedOops	Store one or more OOPs into an object's named instance variables.
GciStoreOop	Store one OOP into an object's instance variable.
GciStoreOops	Store one or more OOPs into an object's instance variables.

Table 5.8 Structural Access Functions and Macros (Continued)

Table 5.9Utility Functions

GciCompress	Compress the supplied data, which can be uncompressed with GciUncompress.
GciGsSocketRead	Read some bytes from an instance of GsSocket.
GciGsSocketWrite	Write some bytes to an instance of GsSocket.
GciUncompress	Uncompress the supplied data, assumed to have been compressed with GciCompress.

GemStone Systems, Inc.

5.2 GemBuilder Include Files

The following include files are provided for use with GemBuilder C functions. These files are in the *\$GEMSTONE/include* directory. For distinctions between the run-time and build-time files, see "Binding to GemBuilder at Run Time" on page 37.

You can include these files in your code. The first three are mutually exclusive.

gcirtl.hf	Forward references to the GemBuilder functions, to be included in code that will bind to GemBuilder at run time. For modules that define user actions, use gciua.hf instead of this file.	
gci.hf	Forward references to the GemBuilder functions, to be included in code that will bind to GemBuilder at build time. For modules that define user actions, use gciua.hf instead of this file.	
gciua.hf	Used instead of gcirtl.hf or gci.hf in modules that define user actions.	
gcifloat.hf	Macros, constants and functions for accessing the bodies of instances of GemStone classes Float and SmallFloat. Optional for code that includes gci.hf and gciua.hf, not used with gcirtl.hf.	
You do not include these files explicitly; they are listed here for your information.		
flag.ht	Contains host-specific C definitions for compilation.	
gci.ht	Defines C types for use by GemBuilder functions. See "GemBuilder Data Types" on page 75.	
gcicmn.ht	Defines common C types and macros used by gcirtl.hf, gci.hf, and gciua.hf.	
gcierr.ht	Defines mnemonics for all GemStone errors.	
gcioc.ht	Defines C mnemonics for sizes and offsets into objects.	
gcioop.ht	Defines C mnemonics for predefined GemStone objects. See Appendix A, "Reserved OOPs," for a list of constants defined in this file.	
gcirtl.ht	Defines C types specific to shared libraries for use by GemBuilder functions. Used by gcirtl.hf.	
gcirtlm.hf	Macros used by gcirtl.hf.	

GemStone Systems, Inc.

April 2008

gciuser.hf	Defines a macro to be used to install user actions. Include gciua.hf instead of this file.
staticua.hf	Included in modules that define static user actions.
version.ht	Defines C mnemonics for version-dependent strings.

5.3 GemBuilder Data Types

April 2008

The following C types are used by GemBuilder functions. The file gci.ht defines each of the GemBuilder types (shown in capital letters below). That file is in the \$GEMSTONE/include directory.

Jump buffer, defined in the set jmp.h file. jmp_buf ArraySizeType An unsigned int. BoolType An int. **ByteType** An unsigned 8-bit integer. **OopType** Object-oriented pointer, a signed 32-bit integer. GciClampedTravArgsSType A structure for clamped traversal arguments. GciDateTimeSType A structure for representing GemStone dates and times. GciDbgFuncType The type of C function called by **GciDbgEstablish**. A GemStone error report (see "The Error Report Structure" on GciErrSType page 76). GciObjInfoSType A GemStone object information report (see "The Object Information Structure" on page 77). GciObjRepHdrSType An object report header (see "The Object Report Header Structure" on page 79). GciObjRepSType An object report (see "The Object Report Structure" on page 78). GciSessionIdType A signed 32-bit integer. 75 GemStone Systems, Inc.

GciUserActionSType

A structure for describing a user action (see "The User Action Information Structure" on page 81.

The Structure for Representing the Date and Time

GemBuilder includes some functions to facilitate access to objects of type DateTime. (These functions also make use of the C representation for time, **time_t**.)

The structured type **GciDateTimeSType**, which provides a C representation of an instance of class DateTime, contains the following fields:

```
typedef struct {
    long year;
    long dayOfYear;
    long milliseconds;
    oopType timeZone;
} GciDateTimeSType;
```

The year value must be less than 1,000,000.

In addition, a C mnemonic supports representation of DateTime objects.

#define GCI_SECONDS_PER_DAY 86400
/* conversion constant */

NOTE: The OOP of the Smalltalk DateTime class is OOP_CLASS_DATE_TIME.

The Error Report Structure

76

An error report is a C structured type named **GciErrSType**. This structure contains the following fields:

ОорТуре	<i>category</i> The OOP of the GemStone error dictionary (OOP_GEMSTONE_ERROR_CAT).
long	<i>number</i> The GemStone error number (a positive integer).
ОорТуре	<i>context</i> The OOP of a Process that provides the state of the virtual machine for use in debugging. This Process can be used as the

GemStone Systems, Inc.

April 2008

	argument to GciContinue or GciClearStack . If the virtual machine was not running, then <i>context</i> is OOP_NIL. If you are not interested in debugging or in continuing from an error, or if the error is not in the runtime error category, your program can ignore this value.
char	<i>message</i> [GCI_ERR_STR_SIZE + 1] The null-terminated string which contains the text of the error message. In this release, GCI_ERR_STR_SIZE is defined to be 300.
ОорТуре	<i>args</i> [GCI_MAX_ERR_ARGS] An optional array of error arguments. In this release, GCI_MAX_ERR_ARGS is defined to be 10.
long	<i>argCount</i> The number of arguments in the args array.
BoolType	<i>fatal</i> TRUE if this error is fatal, FALSE otherwise.

The arguments (*args*) are specific to the error encountered. In the case of a compiler error, this is a single argument — the OOP of an array of error identifiers. Each identifier is an Array with three elements: (1) the error number (a SmallInteger); (2) the offset into the source string at which the error occurred (also a SmallInteger); and (3) the text of the error message (a String). See the gcierr.ht file for a full list of errors and their arguments.

In the case of a fatal error, fatal is set to nonzero (TRUE). Your connection to GemStone is lost, and the current session ID (from **GciGetSessionId**) is reset to GCI_INVALID_SESSION_ID.

The Object Information Structure

Object information is placed in a C structured type named **GciObjInfoSType**. Object information access functions provide information about objects in the database. These functions offer C-style access to much information that would otherwise be available only through calls to GemStone. For more information about the **GciObjInfoSType** structured type, refer to the **GciFetchObjInfo** function on page 166.

long namedSize Number of named instance variables in the object. OopType objId OOP of the object.

April 2008

GemStone Systems, Inc.

ОорТуре	<i>objClass</i> Class of object (see the GciFetchClass function on page 154).	
ОорТуре	<i>segment</i> The object's segment.	
long	<i>objSize</i> Object's total size in bytes or OOPs (see the GciFetchSize function on page 177).	
GciObjHdrBFI	Type <i>objImpl</i> (3 bits): Implementation format.	
GciObjHdrBFI	Type <i>isInvariant</i> (1 bit): Boolean to show if object is invariant at the object leve1.	
GciObjHdrBFType <i>isIndexable</i> (1 bit): Boolean to show if object is indexable.		
GciObjHdrBFType <i>unnamed</i> (11 bits): Reserved for future use.		
The gcioc.ht include file defines four mnemonics that can be of assistance when you are handling the object implementation field: GC_FORMAT_OOP, GC_FORMAT_BYTE, GC_FORMAT_NSC, and GC_FORMAT_SPECIAL. These mnemonics, and no other values, should be used to supply values for the <i>objImpl</i> field, or to test its contents.		

The Object Report Structure

Each object report has two parts: a fixed-size header (as defined in the **GciObjRepHdrSType** structure) and a variable-size value buffer (an array of the values of the object's instance variables):

```
typedef struct {
GciObjRepHdrSType hdr; /* object report header */
union { /* object's value buffer */
ByteType bytes[1];
OopType oops[1];
} u;
} GciObjRepSType;
```

GemStone Systems, Inc.

April 2008

78

The Object Report Header Structure

An object report header is a C structured type named **GciObjRepHdrSType**. This structure holds a general description of an object, and contains the following fields:

long	<i>valueBuffSize</i> Size (in bytes) of the object's value buffer.	
long	<i>namedSize</i> Number of named instance variables in the object.	
long	<i>idxSize</i> Number of indexed instance variables.	
long	<i>firstOffset</i> Offset of first value to fetch or store.	
ОорТуре	<i>objId</i> OOP of the object.	
ОорТуре	<i>oclass</i> Class of object (see the GciFetchClass function on page 154).	
ОорТуре	<i>segment</i> The object's segment.	
long	<i>objSize</i> Object's total size in bytes or OOPs (see the GciFetchSize function on page 177).	
GciObjHdrBFType <i>objImpl</i> (3 bits): Implementation format.		
GciObjHdrBFType <i>isInvariant</i> (1 bit): Boolean to show if object is invariant at the object leve1.		
GciObjHdrBFT	ype <i>isIndexable</i> (1 bit): Boolean to show if object is indexable.	
GciObjHdrBFT	ype <i>unnamed</i> (11 bits): Reserved for future use.	
short	<i>unused</i> Reserved for future use.	

April 2008

GemStone Systems, Inc.

If the specified *idxSize* is inadequate to accommodate the contents of the value buffer (the values in *u.bytes* or *u.oops*), this function will automatically increase *idxSize* (the number of the object's indexed variables) as needed. Of course, if the specified *objClass* is not indexable, then the *idxSize* is ignored.

The *firstOffset* indicates where to begin storing values into the object's array of instance variables. In that array, the object's named instance variables are followed by its unnamed variables. If *firstOffset* is not 1, all instance variables (named or indexed) up to the *firstOffset* will be initialized to nil or 0. The *firstOffset* must be in the range (1, objSize+1).

On input, if the specified segment is OOP_NIL, the object is created in the session's current segment.

The gcioc.ht include file defines four mnemonics that can be of assistance when you are handling the object implementation field (*objImpl*): GC_FORMAT_OOP, GC_FORMAT_BYTE, GC_FORMAT_NSC, and GC_FORMAT_SPECIAL. These mnemonics, and no other values, should be used to supply values for *objImpl*, or to test its contents. However, the gcioc.ht file also defines other mnemonics that can be used in other contexts related to object implementations, indexability, and invariance.

An object's implementation may restrict the number of its named instance variables (*namedSize*) and its indexed instance variables (*idxSize*), as contained in the object report header.

- If the object implementation is GC_FORMAT_OOP, the object can have both named and unnamed instance variables.
- If the object implementation is GC_FORMAT_BYTE, the object can only have indexed instance variables, and its *namedSize* is always zero.
- If the object implementation is GC_FORMAT_NSC, the object can have both named and unnamed instance variables. (The NSC's *idxSize* reports the number of unnamed instance variables, even though they are unordered, not indexed.)
- If the object implementation is GC_FORMAT_SPECIAL, the object cannot have any instance variables, and the number of both its named and unnamed variables is always zero.

An object is invariant "at the class level" if its class was created with the argument instancesInvariant: true, and then only after the object has been committed to the database. The *isInvariant* field of the object report header does not reflect class invariance.

GemStone Systems, Inc.

April 2008

The *isInvariant* field is set (to 1 or true) only when the object itself is invariant ("at the object level"). This can happen in one of two ways:

- The application program sends the message immediateInvariant to the object.
- The application program explicitly sets the *isInvariant* field true in the report header and then uses that report header in a call to **GciStoreTrav**.

Thus, testing the *isInvariant* field of the report header reveals only object-level invariance. If you wish to test an object for both object-level and class-level invariance, you must send the message Object>>isInvariant to the object and check the result.

 Table 5.10 Object Implementation Restrictions on Instance Variables

Object Implementation	Named Instance Variables OK?	Unnamed Instance Variables OK?
0=Pointer	YES	YES (always indexed)
1=Byte	NO	YES (always indexed)
2=NSC	YES	YES (always unordered)
3=Special	NO	NO

For more information about object implementation types, see "Manipulating Objects Through Structural Access" on page 16.

The User Action Information Structure

The structured type **GciUserActionSType** describes a user action function. It defines the following fields:

char	userActionName[GCI_MAX_ACTION_NAME+1]
	The user action name (a case-insensitive, null-terminated string).
	In this release, GCI_MAX_ACTION_NAME is defined to be 31.

long *userActionNumArgs* The number of arguments in the C function.

GciUserActionFType userAction

A pointer to the C user action function.

GemStone Systems, Inc.

unsigned long *userActionFlags* Mainly for internal use. If you use it, set it to 0 before passing a pointer to it.

5.4 Structural Access Functions

The following caution applies to GemBuilder's structural access functions listed in Table 5.8 on page 71:

CAUTION

Exercise caution when using structural access functions. Although they can improve the speed of GemStone database operations, these functions bypass GemStone's message-sending metaphor. That is, structural access functions may bypass any checking that might be coded into your application's methods. In using structural access functions, you implicitly assume full responsibility for safeguarding the integrity of your system.

Note, however, that structural access functions do not bypass checks on constraint violations, authorization violations, or concurrency conflicts.

5.5 UNIX Interrupt Handling

Both versions of GemBuilder (GciLnk and GciRpc) use the SIGIO interrupt handler. If you must install your own interrupt handler (using signal or sigvec), be sure that your application calls the previous interrupt handling routine when done.

CAUTION Do not, under any circumstances, turn off SIGIO.

5.6 Reserved Prefixes

To avoid identifier name conflicts when linking your application, use naming prefixes that distinguish your own identifiers. You should avoid prefixes and identifiers that clash with those that are used in GemStone. GemStone identifier names are subject to change without notice in future releases of GemStone. Your names should differ from them in more than just alphabetic case. For a complete

GemStone Systems, Inc.

April 2008

list of identifier names to avoid, use the UNIX **nm** command on the GemStone object files you use:

```
cd $GEMSTONE/lib
nm gcilnkobj.o gcirpcobj.o gciuser.o gemrpcobj.o
```

In any case, avoid using the following reserved identifier prefixes:

Add Bin	Ass Bm	Auth Cfq	BagPrim Class
Com	DataPg	DatePrim	Dbf
Dnet	DoPrim	Dtime	EUC
Egc	Egs	Err	FindEmpty
Flt	Gci	Gdbg	Gem
Hash	Host	Idx	Int
JIS	Lgc	Lgs	Lom
Lrg	MethPrim	Net	Nsc
Obj	Page	Pom	RDbf
Rep	Root	Scan	Scavenge
Snet	Stn	StrPrim	SysPrim
Tnet	TpSup	Unix	Utl
Ver	Work		

5.7 GemBuilder Function and Macro Reference

This section provides a complete description of each GemBuilder C function that your application can call.

GemStone Systems, Inc.

GciAbort

Abort the current transaction.

Syntax

void GciAbort()

Description

This function causes the GemStone system to abort the current transaction. All changes to persistent objects that were made since the last committed transaction are lost, and the application is connected to the most recent version of the database. Your application must fetch again from GemStone any changed persistent objects, to refresh the copies of these objects in your C program. Use the **GciDirtySaveObjs** function to determine which of the fetched objects were also changed.

This function has the same effect as issuing a hard break, or the function call GciExecuteStr("System abortTransaction", OOP_NIL). For more information, see "Interrupting GemStone Execution" on page 14.

See Also

GciCheckAuth, page 98 GciCommit, page 115 GciNbAbort, page 229 GciNbCommit, page 234

GemStone Systems, Inc.

April 2008

GciAddOopToNsc

Add an OOP to the unordered variables of a nonsequenceable collection.

Syntax

void GciAddOopTo	oNsc(theNsc, theOop)
OopType	theNsc;
OopType	theOop;

Input Arguments

theNsc	The OOP of the NSC.
theOop	The OOP to be added.

Description

This function adds an OOP to the unordered variables of an NSC, using structural access.

Example

```
int i;
OopType oNscObject;
OopType oNum;
oNscObject = GciNewOop(OOP_CLASS_IDENTITY_BAG);
for (i = 0; i < tsize; i ++) {
  oNum = GciLongToOop((long)i);
  GciAddOopToNsc(oNscObject, oNum);
  }
```

See Also

GciAddOopsToNsc, page 86 GciNscIncludesOop, page 273 GciRemoveOopFromNsc, page 325 GciRemoveOopsFromNsc, page 327

April 2008

GemStone Systems, Inc.

GciAddOopsToNsc

Add multiple OOPs to the unordered variables of a nonsequenceable collection.

Syntax

<pre>void GciAddOopsToNsc(theNsc, theOops, numOops)</pre>	
ОорТуре	theNsc;
const OopType	theOops[];
ArraySizeType	numÕops;

Input Arguments

theNsc	The OOP of the NSC.
theOops	An array of OOPs to be added.
numOops	The number of OOPs to add.

Description

This function adds multiple OOPs to the unordered variables of an NSC, using structural access.

Example

```
int i;
OopType anObject;
OopType bigptrs[L_SUB_SIZE];
for (i = 0; i < L_SUB_SIZE; i ++)
bigptrs[i] = GciLongToOop((long)i);
GciAddOopsToNsc(anObject, bigptrs, L_SUB_SIZE);
```

See Also

GciAddOopToNsc, page 85 GciNscIncludesOop, page 273

GemStone Systems, Inc.

April 2008

GciRemoveOopFromNsc, page 325 GciRemoveOopsFromNsc, page 327

GemStone Systems, Inc.

GciAddSaveObjsToReadSet

Add all objects in the export set to the read set of the current transaction.

Syntax

void GciAddSaveObjsToReadSet()

Description

The **GciAddSaveObjsToReadSet** function adds to the read set of the current transaction any objects from the export set that are not already in the read set.

See Also

GciSaveObjs, page 338

88

GemStone Systems, Inc.

April 2008

GciAlteredObjs

Within a given array of cached objects, find those that have changed in the database.

Syntax

BoolType GciAlteredObjs(<i>theOops, numOops, canonicalSymbolBuf, numPairs</i>)		
ОорТуре	theOops[];	
ArraySizeType *	numOops;	
ОорТуре	canonicalSymbolBuf[];	
ArraySizeType *	numPairs;	

Input Arguments

theOops	An array of OOPs of objects that may have changed. These values
	are provided on output.
numOops	Pointer to the maximum number of OOPs in the input array.
canonicalSymbolBuf	An array of oldSymbolOop/canonicalSymbolOop pairs identifying
·	canonical symbol objects that may have changed. These values are
	provided on output.
numPairs	Pointer to the maximum number of pairs in the input array.

Result Arguments

theOops	The resulting array of OOPs of objects that have been modified as a consequence of other transactions since this database session's most recent abort or successful commit.
* numOops	The number of OOPs in the resulting array.
canonicalSymbolBuf	The resulting array of oldSymbolOop/ canonicalSymbolOop pairs describing the canonical symbol objects that have been modified as a consequence of other transactions since this database session's
	most recent abort or successful commit.
* numPairs	The number of pairs in the resulting array.

Return Value

GciAlteredObjs returns TRUE if all the modified objects have been returned, and FALSE otherwise. As long as the function returns FALSE, repeat the call to get the next batch of

April 2008

GemStone Systems, Inc.

altered objects (up to the maximum values allocated in *numOops* and *numPairs*). Unreturned objects persist in the list until the next time **GciAlteredObjs** is called.

Description

Typically, a GemStone C application program caches some database objects in its local object space. After an abort or a successful commit, the user's session is resynchronized with the most recent version of the database. The OOP values previously imported by your C program may no longer accurately represent the corresponding GemStone objects. In such cases, your C program must update its representation of those objects. The function **GciAlteredObjs** permits you to determine which objects your application needs to reread from the database.

Results of the **GciAppend...**, **GciReplace...**, and **GciCreate...** functions are not automatically added to your session's set of modified objects. Results of **GciStore...** are only added to the set of modified objects if the function was called from within a user action.

The application designer must ensure that all the cached objects are placed in the user session's export set. **GciAlteredObjs** only returns changed objects that are in the export set (see **GciSaveObjs**).

NOTE:

GciAlteredObjs removes all OOPs from the user session's set of modified objects, including the objects that were not returned because they are not in the export set.

See Also

GciAbort, page 84 GciCommit, page 115 GciReleaseAllOops, page 322 GciReleaseOops, page 323 GciSaveObjs, page 5-338

GemStone Systems, Inc.

April 2008

GCI_ALIGN

(MACRO) Align an address to a word boundary.

Syntax

char * GCI_ALIGN(theAddress)

Input Arguments

theAddress The address to be aligned.

Result Value

A word-aligned address that is greater than or equal to the input value of *theAddress*.

Description

This macro is used during object traversals to ensure that the value buffer portion of each object report begins at a word boundary, and that the beginning of each object report in a traversal buffer is properly aligned.

Example

```
unsigned char travBuf[1000]; /* assumed to be aligned */
unsigned char * ptr = &travBuf[0];
do {
fillReport(ptr);
ptr += (long)GCI_ALIGN(sizeof(GciObjRepHdrSType) +
        ptr->valueBuffSize);
} while (!done);
```

See Also

GciMoreTraversal, page 226 GciNewOopUsingObjRep, page 268 GciTraverseObjs, page 397

April 2008

GemStone Systems, Inc.

GciAppendBytes

Append bytes to a byte object.

Syntax

<pre>void GciAppendBytes(theObject, numBytes, theBytes)</pre>		
OopType	theObject;	
ArraySizeType	numBytes;	
const ByteType *	theBytes;	

Input Arguments

theObject	A byte object to which bytes are to be appended.
numBytes	The number of bytes to be appended.
theBytes	A pointer to the bytes to be appended.

Result Arguments

theObject The resulting byte object, with the appended bytes.

Description

The **GciAppendBytes** function appends *numBytes* bytes to byte object *theObject*. Its effect is equivalent to GciStoreBytes(x, GciFetchSize(x)+1, theBytes, numBytes).

GciAppendBytes raises an error if *theObject* is a binary float. Binary floats are of a fixed and unchangeable size.

See Also

GciAppendChars, page 93

92

GemStone Systems, Inc.

GciAppendChars

Append a C string to a byte object.

Syntax

```
void GciAppendChars(theObject, aString)
OopType theObject;
const char * aString;
```

Input Arguments

theObject	A byte object to which the string is to be appended.
aString	A pointer to the string to be appended.

Result Arguments

theObject The resulting byte object, with the appended string.

Description

This function appends the characters of *aString* to byte object *theObject*.

See Also

GciAppendBytes, page 92

GemStone Systems, Inc.

GciAppendOops

Append OOPs to the unnamed variables of a collection.

Syntax

<pre>void GciAppendOops(theObject, numOops, theOops)</pre>		
OopType	theObject;	
ArraySizeType	numÕops;	
const OopType*	theOops;	

Input Arguments

theObject	A collection to which additional OOPs are to be added.
numOops	The number of OOPs to be added.
theOops	A pointer to the OOPs to be added.

Result Arguments

theObject The resulting collection, with the added OOPs.

Description

Appends *numOops* OOPs to the unnamed variables of the collection *theObject*. If the collection is indexable, this is equivalent to:

GciStoreOops(theObject, GciFetchSize(theObject)+1, theOops, numOops);

If the collection is an NSC, this is equivalent to:

GciAddOopsToNsc(theObject, theOops, numOops);

If the object is neither indexable nor an NSC, an error is generated.

94

GemStone Systems, Inc.

GciBegin

Begin a new transaction.

Syntax

void GciBegin()

Description

This function begins a new transaction. If there is a transaction currently in progress, it aborts that transaction. Calling **GciBegin** is equivalent to the function call GciExecuteStr("System beginTransaction", OOP_NIL).

See Also

GciAbort, page 84 GciExecuteStr, page 141 GciNbAbort, page 229 GciNbBegin, page 230 GciNbExecuteStr, page 241

GemStone Systems, Inc.

GCI_BOOL_TO_OOP

(MACRO) Convert a C Boolean value to a GemStone Boolean object.

Syntax

OopType GCI_BOOL_TO_OOP(aBoolean)

Input Arguments

aBoolean The C Boolean value to be translated into a GemStone object.

Result Value

The OOP of the GemStone Boolean object that is equivalent to aBoolean.

Description

This macro translates a C Boolean value into the equivalent GemStone Boolean object. A C value of 0 translates to the GemStone Boolean object *false* (represented in your C program as OOP_FALSE). Any other C value translates to the GemStone Boolean object *true* (represented as OOP_TRUE). For more information, see Appendix A, "Reserved OOPs."

Example

#define FALSE 0
#define TRUE 1
OopType theOop;
theOop = GCI_BOOL_TO_OOP(TRUE);

See Also

GciOopToBool, page 282

GemStone Systems, Inc.

April 2008

GciCallInProgress

Determine if a GemBuilder call is currently in progress.

Syntax

BoolType GciCallInProgress()

Return Value

This function returns TRUE if a GemBuilder call is in progress, and FALSE otherwise.

Description

This function is intended for use within interrupt handlers. It can be called any time after **GciInit**.

GciCallInProgress returns FALSE if the process is currently executing within a user action and the user action's code is not within a GemBuilder call. It considers the highest (most recent) call context only.

See Also

GciInUserAction, page 207

GemStone Systems, Inc.

GciCheckAuth

Gather the current authorizations for an array of database objects.

Syntax

<pre>void GciCheckAuth(oopArray, arraySize, authCodeArray)</pre>		
const OopType	oopArray[];	
ArraySizeType	arraySize;	
unsigned char	authCodeArray[];	

Input Arguments

oopArray	An array of OOPs of objects for which the user's authorization level.
	is to be ascertained. The caller must provide these values.
arraySize	The number of OOPs in <i>oopArray</i> .

Result Arguments

authCodeArray	The resulting array, having at least arraySize elements, in which the	
	authorization values of the objects in <i>oopArray</i> are returned as 1-byte	
	integer values.	

Description

GciCheckAuth checks the current user's authorization for each object in *oopArray* up to *arraySize*, returning each authorization code in the corresponding element of *authCodeArray*. The calling context is responsible for allocating enough space to hold the results.

Authorization levels are:

- 1. No authorization
- 2. Read authorization
- 3. Write authorization

Special objects, such as instances of SmallInteger, are reported as having read authorization.

GemStone Systems, Inc.

April 2008

Authorization values returned are those that have been committed to the database; they do not reflect changes you might have made in your local workspace. To query the local workspace, send an authorization query message to a particular segment using the **GciSendMsg** function.

If any member of *oopArray* is not a legal OOP, **GciCheckAuth** generates the error OBJ_ERR_DOES_NOT_EXIST. In that case, the contents of *authCodeArray* are undefined.

GemStone Systems, Inc.

GCI_CHR_TO_OOP

(MACRO) Convert a C character value to a GemStone Character object.

Syntax

OopType GCI_CHR_TO_OOP(aChar)

Input Arguments

aChar The C character value to be translated into a GemStone object.

Result Value

The OOP of the GemStone Character object that is equivalent to aChar.

Description

This macro translates a C character value into the equivalent GemStone Character object. For more information, see Appendix A, "Reserved OOPs."

Example

OopType theOop;

theOop = GCI_CHR_TO_OOP('a');

See Also

GciOopToChr, page 284

100

GemStone Systems, Inc.

GciClampedTrav

Traverse an array of objects, subject to clamps.

Syntax

BoolType GciClampedTrav(*theOops, numOops, travArgs*) const OopType * *theOops*; ArraySizeType *numOops*; GciClampedTravArgsSType **travArgs*;

Input Arguments

theOops numOops travArgs	The number of el	s representing the objects to traverse. ements in <i>theOops.</i> lampedTravArgsSType structure containing the rgument fields:
	ОорТуре	<i>clampSpec</i> The OOP of the Smalltalk ClampSpecification to be used, or OOP_NIL, if the traversal is to operate without clamping.
	long	<i>level</i> Maximum traversal depth. When the level is 1, an object report is written to the traversal buffer for each element in <i>theOops</i> . When the level is 2, an object report is also obtained for the instance variables of each level-1 object. When the level is 0, the number of levels in the traversal is not restricted.
	ArraySizeType	<i>travBuffSize</i> The size of the traversal buffer, in bytes.
	long	<i>retrievalFlags</i> If (<i>retrievalFlags</i> & GCI_RETRIEVE_EXPORT != 0) then OOPs of non-special objects for which an object report header is returned in the traversal buffer are automatically added to the SaveObjectsSet (see GciSaveObjs). The value of <i>retrievalFlags</i> should be given by using the

April 2008

GemStone Systems, Inc.

following GemBuilder mnemonics: GCI_RETRIEVE_DEFAULT GCI_RETRIEVE_EXPORT GCI_CLEAR_EXPORT causes the traversal to clear the export set before it adds any OOPs to the traverse buffer.

Result Arguments

travArgs

Pointer to a **GciClampedTravArgsSType** structure containing the following result argument field:

travBuff

ByteType *

The buffer for the results of the traversal. The first element placed in the buffer is the *actualBufferSize*, a long integer that indicates how many bytes were actually stored in the buffer by this function. The remainder of the traversal buffer consists of a series of object reports, each of which is of type **GciObjRepSType**. You can use the macro GCI_IS_REPORT_CLAMPED to find out if a given object report represents a clamped object. If the report array would be empty, a single object report is created for the object nil.

Return Value

Returns FALSE if the traversal is not yet completed. Returns TRUE if there are no more objects to be returned by subsequent calls to **GciMoreTraversal** (that is, an object report was constructed for each object, minus the special objects).

Description

The **GciClampedTrav** function initiates a traversal of the specified objects, subject to the clamps in the specified ClampSpecification. In order to guarantee that the root object of the traversal will always have an entry in the traversal buffer, the root object is not subject to the specified clamps. Refer to "GciTraverseObjs" on page 397 for a detailed discussion of object traversal.

102

GemStone Systems, Inc.

See Also

GCI_IS_REPORT_CLAMPED, page 211 GciMoreTraversal, page 226 GciSaveObjs, page 338

GemStone Systems, Inc.

GciClampedTraverseObjs

Traverse an array of objects, subject to clamps.

Syntax

BoolType GciClampedTraverseObjs(*clampSpec*, *theOops*, *numOops*, *travBuff*, *travBuffSize*, *laveb*

	level)
ОорТуре	clampSpec;
const OopType	theOops[];
ArraySizeType	numOops;
ByteType	<pre>travBuff[];</pre>
ArraySizeType	travBuffSize;
long	level;
ArraySizeType ByteType ArraySizeType	numOops; travBuff[]; travBuffSize;

Input Arguments

clampSpec	The OOP of the Smalltalk ClampSpecification to be used.
theOops	An array of OOPs representing the objects to traverse.
numOops	The number of elements in <i>theOops</i> .
travBuffSize	The size of the traversal buffer, in bytes.
level	Maximum traversal depth. When the level is 1, an object report is written to the traversal buffer for each element in <i>theOops</i> . When level is 2, an object report is also obtained for the instance variables of each level-1 object. When level is 0, the number of levels in the traversal is not restricted.

Result Arguments

travBuffThe buffer for the results of the traversal. The first element placed in
the buffer is the actualBufferSize, a long integer that indicates how
many bytes were actually stored in the buffer by this function. The
remainder of the traversal buffer consists of a series of object reports,
each of which is of type GciObjRepSType.
You can use the macro GCI_IS_REPORT_CLAMPED to find out if a
given object report represents a clamped object. If the report array
would be empty, a single object report is created for the object nil.

104

GemStone Systems, Inc.

Return Value

Returns FALSE if the traversal is not yet completed. Returns TRUE if there are no more objects to be returned by subsequent calls to **GciMoreTraversal** (that is, an object report was constructed for each object, minus the special objects).

Description

The **GciClampedTraverseObjs** function initiates a traversal of the specified objects, subject to the clamps in the specified ClampSpecification. If you specify OOP_NIL as the *clampSpec* parameter, the function behaves identically to **GciTraverseObjs**. In order to guarantee that the root object of the traversal will always have an entry in the traversal buffer, the root object is not subject to the specified clamps. Refer to the **GciTraverseObjs** function for a detailed discussion of object traversal.

GciClampedTraverseObjs provides automatic byte swizzling for binary floats.

GCI clamped traversal functions are intended primarily for GemStone internal use.

See Also

GCI_IS_REPORT_CLAMPED, page 211 GciTraverseObjs, page 397 GciNbClampedTraverseObjs, page 232 GciNbTraverseObjs, page 260

GemStone Systems, Inc.

GciClassMethodForClass

Compile a class method for a class.

Syntax

void GciClassMethodForClass(source, oclass, category, symbolList)

OopType	source;
ОорТуре	oclass;
OopType	category;
OopType	symbolList;

Input Arguments

source oclass category	The OOP of a Smalltalk string to be compiled as a class method. The OOP of the class with which the method is to be associated. The OOP of a Smalltalk string, which contains the name of the category to which the method is added. If the category is nil
	(OOP_NIL), the compiler will add this method to the category "(as yet unclassified)".
symbolList	The OOP of a GemStone symbol list (that is, an Array of instances of SymbolListDictionary). Smalltalk resolves symbolic references in source code by using symbols that are available from <i>symbolList</i> . A value of OOP_NIL means to use the default symbol list for the current GemStone session (that is, System myUserProfile <i>symbolList</i>).

Description

This function compiles a class method for the given class. You may not compile any method whose selector begins with an underscore (_) character. Such selectors are reserved for use by the GemStone development team as private methods.

In addition, the Smalltalk virtual machine optimizes a small number of selectors. You may not compile any methods with any of those selectors. See the *GemStone Programming Guide* for a list of the optimized selectors.

To *remove* a class method, use **GciExecuteStr** instead.

106

GemStone Systems, Inc.

Example

```
OopType oClass;
OopType oCateg;
OopType oClassMeth;
/* Intervening code goes here, in place of this comment */
oCateg = GciNewOop(OOP_CLASS_STRING);
GciStoreBytes(oCateg, 1L, category, strlen(category));
oClassMeth = GciNewOop(OOP_CLASS_STRING);
GciStoreBytes(oClassMeth, 1L, methodText, strlen(methodText));
GciClassMethodForClass(oClassMeth, oClass, oCateg, OOP_NIL);
```

See Also

GciInstMethodForClass, page 204

GemStone Systems, Inc.

GciClassNamedSize

Find the number of named instance variables in a class.

Syntax

int GciClassNamedSize(*oclass*) OopType *oclass*;

Input Arguments

oclass

The OOP of the class from which to obtain information about instance variables. Appendix A, "Reserved OOPs," lists the OOP of each Smalltalk kernel class.

Return Value

Returns the number of named instance variables in the class. In case of error, this function returns zero.

Description

This function returns the number of named instance variables for the specified class, including those inherited from superclasses.

Example

int cNumIVars; OopType oClass; /* Intervening code goes here, in place of this comment */ cNumIVars = GciClassNamedSize(oClass);

See Also

GciIvNameToIdx, page 214

108

GemStone Systems, Inc.

GciClearStack

Clear the Smalltalk call stack.

Syntax

void GciClearStack(*process*) OopType *process*;

Input Arguments

process

The OOP of a Process object (obtained as the value of the *context* field of an error report returned by **GciErr**).

Description

Whenever a session executes a Smalltalk expression or sequence of expressions, the virtual machine creates and maintains a call stack that provides information about its state of execution. The call stack includes an ordered list of activation records related to the methods and blocks that are currently being executed.

If a soft break or an unexpected error occurs, the virtual machine suspends execution, creates a Process object, and raises an error. The Process object represents both the call stack when execution was suspended and any information that the virtual machine needs to resume execution. If there was no fatal error, your program can call **GciContinue** to resume execution. Call **GciClearStack** instead if there was a fatal error, or if you do not want your program to resume the suspended execution.

Example

The following example presents an application whose control loop determines whether to call **GciExecute** (to process a new user query), **GciContinue** (to resume an interrupted query), or **GciClearStack** (to discard an interrupted query).

GemStone Systems, Inc.

```
/* interrupt handler used to interrupt a query */
static BoolType executingCode = FALSE;
static void sigIntHandler {
      if (executingCode) {
                               /* suspends Smalltalk execution */
            GciSoftBreak();
            /* now do whatever application cleanup is needed */
      }
}
main () {
      /* outer control loop; uses no special error handler */
      static struct sigvec oldSig,newSig;
      GciErrSType
                  errReport;
      struct {
            cmdType
                       id; /* an enumerated type */
            cmdArgsType args; /* whatever the args are */
            } applCmd;
      char
                    cmdCode[300];
      errReport.context = OOP_NIL;
      /* install the interrupt handler */
      newSig.sv mask = -1;
      newSig.sv_onstack = 0;
      newSig.sv_handler = sigIntHandler;
      sigvec(SIGINT, &newSig, &oldSig);
      while (TRUE) {
            getCommand(&applCmd);
            switch (applCmd.id) {
                  case USER_LOGOUT:
                        GciLogout();
                        return;
                                        /* exit application */
                  case USER_QUERY: /* initiate query from user input */
                        parseUserQuery(&applCmd.args,cmdCode);
                        executingCode = TRUE;
                        GciExecute(cmdCode, OOP_NIL);
                        executingCode = FALSE;
                        break;
```

110

GemStone Systems, Inc.

```
case USER_RESUME:
                        /* resume most recent interrupted query */
                        if (errReport.context != OOP_NIL) {
                              executingCode = TRUE;
                              GciContinue(errReport.context);
                              executingCode = FALSE;
                        }
                        break;
                  case USER DISCARD:
                        /* discard most recent interrupted query */
                        if (errReport.context != OOP_NIL) {
                              GciClearStack(errReport.context);
                        }
                        break;
                  /* other cases */
            } /* end switch */
            if ( GciErr(&errReport) &&
                    (errReport.number != RT_ERR_SOFT_BREAK) ) {
                  printErrorMessage(&errReport);
            }
      } /* end while */
} /* end main */
```

See Also

GciContinue, page 116 GciSoftBreak, page 351

GemStone Systems, Inc.

GciCompress

Compress the supplied data, which can be uncompressed with GciUncompress.

Syntax

<pre>int GciCompress(dest, destLen, source, sourceLen)</pre>		
char *	dest;	
unsigned long	destLen;	
const char *	source;	
unsigned long	sourceLen;	

Input Arguments

dest	Pointer to the buffer intended to hold the resulting compressed data.
destLen	Length, in bytes, of the buffer intended to hold the compressed data.
source	Pointer to the source data to compress.
sourceLen	Length, in bytes, of the source data.

Result Arguments

dest

The resulting compressed data.

Return Value

GciCompress returns Z_OK (equal to 0) if the compression succeeded, or various error values if it failed; see the documentation for the compress function in the GNU open source library at http://www.gzip.org.

Description

GciCompress passes the supplied inputs unchanged to the compress function in the GNU open source library Version 1.0.4, and returns the result exactly as the GNU compress function returns it.

112

GemStone Systems, Inc.

Example

{

```
OopType CompressByteArray(OopType byteArray)
      ByteType *inputBuffer, *outputBuffer;
      unsigned long inputSize, outputSize;
      long result;
      OopType resultOop;
      if (!GcilsKindOfClass(byteArray, OOP_CLASS_BYTE_ARRAY) )
            return OOP_NIL; /* error: input arg isn't byteArray */
      inputSize = (unsigned long) GciFetchSize(byteArray);
      outputSize = inputSize;
      inputBuffer = (ByteType *) malloc( (size_t) inputSize);
      outputBuffer = (ByteType *) malloc( (size_t) outputSize);
      if (inputBuffer == NULL || outputBuffer == NULL) {
            resultOop = OOP_NIL;
            goto COMPRESS_BYTE_ARRAY_FAIL;
      }
      inputSize = (unsigned long) GciFetchBytes(byteArray,
            1, /* start at first element */
            inputBuffer,
            (ArraySizeType) inputSize /* max bytes to fetch */ );
      result = GciCompress( (char *) outputBuffer,
            &outputSize,
            /* returns as num bytes in the output buffer */
            (const char *) inputBuffer,
            inputSize);
      if (result != 0) {
            resultOop = GCI_LONG_TO_OOP(result);
            goto COMPRESS_BYTE_ARRAY_FAIL;
                  /* a gzip error, return the error code */
      }
```

April 2008

GemStone Systems, Inc.

See Also

GciUncompress, page 404

114

GemStone Systems, Inc.

GciCommit

Write the current transaction to the database.

Syntax

BoolType GciCommit()

Return Value

Returns TRUE if the transaction committed successfully. Returns FALSE if the transaction fails to commit due to a concurrency conflict or in case of error.

Description

The **GciCommit** function attempts to commit the current transaction to the GemStone database.

GciCommit ignores any commit pending action that may be defined in the current GemStone session state.

Example

```
GciErrSType myError;
/* Call GciCommit and see if there was an error */
if ( !GciCommit() || GciErr(&myError))
printf(
    "GemStone returned error %d when attempting to
        commit.\n", myError.number);
```

See Also

GciAbort, page 84 GciCheckAuth, page 98 GciNbAbort, page 229 GciNbCommit, page 234

April 2008

GemStone Systems, Inc.

GciContinue

Continue code execution in GemStone after an error.

Syntax

OopType GciContinue(*process*) OopType *process*;

Input Arguments

process

The OOP of a Process object (obtained as the value of the *context* field of an error report returned by **GciErr**).

Return Value

Returns the OOP of the result of the Smalltalk code that was executed. Returns OOP_NIL in case of error.

Description

The **GciContinue** function attempts to continue Smalltalk execution sometime after it was suspended. It is most useful for proceeding after GemStone encounters a pause message, a soft break (**GciSoftBreak**), or an application-defined error, since continuation is always possible after these events. Because **GciContinue** calls the virtual machine, the application user can also issue a soft break while this function is executing. For more information, see "Interrupting GemStone Execution" on page 14.

It may also be possible to continue Smalltalk execution if the virtual machine detects a nonfatal error during a **GciExecute**..., **GciSendMsg**, or **GciPerform** call. You may then want to use structural access functions to investigate (or modify) the state of the database before you call **GciContinue**.

Example

See the example for the GciClearStack function on page 109.

116

GemStone Systems, Inc.

See Also

GciClearStack, page 109 GciErr, page 135 GciExecute, page 137 GciNbContinue, page 235 GciNbExecute, page 239 GciSendMsg, page 339

GemStone Systems, Inc.

GciContinueWith

Continue code execution in GemStone after an error.

Syntax

OopType GciContinueWith (process, replaceTopOfStack, args, error)		
ОорТуре	process;	
ОорТуре	replaceTopOfStack;	
long	flags;	
GciErrSType *	error;	

Input Arguments

process	The OOP of a Process object (obtained as the value of the <i>context</i> field
	of an error report returned by GciErr).
replaceTopOfStack	If not OOP_ILLEGAL, replace the top of the Smalltalk evaluation
	stack with this value before continuing. If OOP_ILLEGAL, the
	evaluation stack is not changed.
flags	Flags to disable or permit asynchronous events and debugging in
0	Smalltalk, as defined for GciPerformNoDebug.
error	If not NULL, continue with an error. This argument takes
	precedence over <i>replaceTopOfStack</i> .
0	Flags to disable or permit asynchronous events and debugging in Smalltalk, as defined for GciPerformNoDebug . If not NULL, continue with an error. This argument takes

Return Value

Returns the OOP of the result of the Smalltalk code that was executed. In case of error, this function returns OOP_NIL.

Description

This function is a variant of the **GciContinue** function, except that it allows you to modify the call stack and the state of the database before attempting to continue the suspended Smalltalk execution. This feature is typically used while implementing a Smalltalk debugger.

118

GemStone Systems, Inc.

See Also

GciContinue, page 116 GciErr, page 135 GciExecute, page 137 GciNbContinueWith, page 236 GciNbExecute, page 239 GciPerformNoDebug, page 301

GemStone Systems, Inc.

GciCreateByteObj

Create a new byte-format object.

Syntax

OopType GciCreateByteObj(oclass, objId, values, numValues, clusterId, makePermanent)

OopType	oclass;
OopType	objId;
const ByteType *	values;
ArraySizeType	numValues;
long	clusterId;
BoolType	makePermanent;

Input Arguments

oclass	The OOP of the class of the new object.
objId	The new object's OOP (obtained from GciGetFreeOop), or
-	OOP_ILLEGAL.
values	Array of instance variable values.
numValues	Number of elements in values.
clusterId	ID of the cluster bucket in which to place the object. <i>clusterId</i> may be
	0, meaning use the current cluster bucket (System currentClusterId),
	or a positive integer <=
	GciFetchSize(OOP_ALL_CLUSTER_BUCKETS). Values outside of
	the above range will generate an error.
makePermanent	Flag indicating whether the object is to be permanent or temporary.
	If <i>makePermanent</i> is FALSE, the object is created in temporary object
	space and the garbage collector will make the object permanent only
	if the object is or becomes referenced by another permanent object.
	If <i>makePermanent</i> is TRUE, the object is immediately created as a
	permanent object, thus providing a performance gain by bypassing
	the garbage collector.

Return Value

GciCreateByteObj returns the OOP of the object it creates. The return value is the same as *objId* unless that value is OOP_ILLEGAL, in which case **GciCreateByteObj** assigns and returns a new OOP itself.

GemStone Systems, Inc.

April 2008

Description

Creates a new object using an object identifier (*objId*) previously obtained from **GciGetFreeOop** or **GciGetFreeOops**. This function provides one means of resolving unresolved forward references. See the **GciGetFreeOop** function on page 189 for more information on forward references.

Values are stored into the object starting at the first named instance variable (if any) and continuing to the unnamed (indexed or unordered) variables if *oclass* is indexable or NSC.

If *oclass* is an indexable or NSC class, then *numValues* may be as large or as small as desired. If *oclass* is neither indexable nor NSC, then *numValues* must not exceed the number of named instance variables in the class. If *numValues* is less than number of named instance variables, the size of the object is set to the number of named instance variables and instance variables beyond *numValues* are initialized to zero.

For an indexable object, if *numValues* is greater than zero and *values* is NULL, then the object will be created of size *numValues*, and will be initialized to logical size *numValues*. This is equivalent to new: aSize for classes Array or String. Using this approach, you can avoid allocating a buffer of size *numValues* and simply allow **GciCreateByteObj** to initialize all indexed instance variables to the default value of zero.

GciCreateByteObj provides automatic byte swizzling for binary floats. If *objId* is a binary float, then *numValues* must be the actual size for *oclass*. If it is not, then **GciCreateByteObj** raises an error as a safety check.

See Also

GciCreateOopObj, page 122 GciGetFreeOop, page 189 GciGetFreeOops, page 191

GemStone Systems, Inc.

GciCreateOopObj

Create a new pointer-format object.

Syntax

OopType GciCreateOopObj(oclass, objId, values, numValues, clusterId, makePermanent)

OopType	oclass;
OopType	objId;
const OopType *	values;
ArraySizeType	numValues;
long	clusterId;
BoolType	makePermanent;

Input Arguments

oclass	The OOP of the class of the new object.
objId	The new object's OOP (obtained from GciGetFreeOop), or
-	OOP_ILLEGAL.
values	Array of instance variable values.
numValues	Number of elements in values.
clusterId	ID of the cluster bucket in which to place the object. <i>clusterId</i> may be
	0, meaning use the current cluster bucket (System currentClusterId),
	or a positive integer <=
	GciFetchSize(OOP_ALL_CLUSTER_BUCKETS). Values outside of
	the above range will generate an error.
makePermanent	Flag indicating whether the object is to be permanent or temporary.
	If makePermanent is FALSE, the object is created in temporary object
	space and the garbage collector will make the object permanent only
	if the object is or becomes referenced by another permanent object.
	If <i>makePermanent</i> is TRUE, the object is immediately created as a
	permanent object, thus providing a performance gain by bypassing
	the garbage collector.

Return Value

GciCreateOopObj returns the OOP of the object it creates. The return value is the same as *objId* unless that value is OOP_ILLEGAL, in which case **GciCreateOopObj** assigns and returns a new OOP itself.

GemStone Systems, Inc.

April 2008

1	99	

Description

Creates a new object using an object identifier (*objId*) previously obtained from **GciGetFreeOop** or **GciGetFreeOops**. This function provides one means of resolving unresolved forward references. See "GciGetFreeOop" on page 189 for more information on forward references.

Values are stored into the object starting at the first named instance variable (if any) and continuing to the unnamed (indexed or unordered) instance variables if *oclass* is indexable or NSC. Values may be forward references to objects whose identifiers have been allocated with **GciGetFreeOop**, but for which the objects have not yet been created with **GciCreate**. The caller must initialize any unused elements of *values* to OOP_NIL.

If *oclass* is an indexable or NSC class, then *numValues* may be as large or as small as desired. If *oclass* is neither indexable nor NSC, then *numValues* must not exceed the number of named instance variables in the class. If *numValues* is less than number of named instance variables, the size of the object is set to the number of named instance variables and instance variables beyond *numValues* are initialized to OOP_NIL.

For an indexable object, if *numValues* is greater than zero and *values* is NULL, then the object will be created of size *numValues*, and will be initialized to logical size *numValues*. This is equivalent to new: aSize for classes Array or String. Using this approach, you can avoid allocating a buffer of size *numValues* and simply allow **GciCreateOopObj** to initialize all indexed instance variables to the default value of OOP_NIL.

See Also

GciCreateByteObj, page 120 GciGetFreeOop, page 189 GciGetFreeOops, page 191

GemStone Systems, Inc.

GciCTimeToDateTime

Convert a C date-time representation to GemStone's.

Syntax

BoolType GciCTimeToDateTime(*arg*, *result*) time_t *arg*; GciDateTimeSType * *result*;

Input Arguments

arg The C time value to be converted.

Result Arguments

result A pointer to the C struct in which to place the converted value.

Return Value

Returns TRUE if the conversion succeeds; otherwise returns FALSE.

Description

Converts a **time_t** value to **GciDateTimeSType**. On systems where **time_t** is a signed value, **GciCTimeToDateTime** generates an error if *arg* is negative.

124

GemStone Systems, Inc.

GciDateTimeToCTime

Convert a GemStone date-time representation to C's.

Syntax

Input Arguments

arg An instance of **GciDateTimeSType** to be converted.

Return Value

A C time value of type time_t.

Description

Converts an instance of **GciDateTimeSType** to the equivalent **time_t** value.

GemStone Systems, Inc.

GciDbgEstablish

Specify the debugging function for GemBuilder to execute before most calls to GemBuilder functions.

Syntax

GciDbgFuncType * GciDbgEstablish(*newDebugFunc*) GciDbgFuncType * *newDebugFunc*;

Input Arguments

newDebugFunc A pointer to a C function that will be called before each subsequent GemBuilder call. Note that this function will not be called before any of the following GemBuilder functions or macros: GCI_ALIGN, GCI_BOOL_TO_OOP, GCI_CHR_TO_OOP, GCI_IS_REPORT_CLAMPED, GCI_VALUE_BUFF, GciErr, or GciDbgEstablish itself.

The **newDebugFunc** function is passed a single null-terminated string argument, (of type const char []), the name of the GemBuilder function about to be called.

Return Value

Returns a pointer to the *newDebugFunc* specified in the previous **GciDbgEstablish** call (if any).

Description

This function establishes the name of a C function (most likely a debugging routine) to be called before your program calls any GemBuilder function or macro (except those named above). Before each GemBuilder call, a single argument, a null-terminated string that names the GemBuilder function about to be executed, is passed to the specified *newDebugFunc*.

To disable previous debugging routines, your program can use the following statement:

```
GciDbgEstablish(NULL);
```

126

GemStone Systems, Inc.

Example

```
void traceGciFunct(aMsg)
char aMsg[]; /* the name of the GemBuilder function about to be
called */
{
    printf("%s - Call traced using GciDbgEstablish", aMsg);
}
```

```
GciDbgEstablish(traceGciFunct);
```

See Also

GciErr, page 135

GemStone Systems, Inc.

GciDirtyObjsInit

Begin tracking which objects in the session workspace change.

Syntax

void GciDirtyObjsInit()

Description

GemStone can track which objects in a session change, but doing so has a measurable cost. By default, GemStone does not do it. The **GciDirtyObjsInit** function permits an application to request GemStone to maintain that set of dirty objects when it is needed. Once initialized, GemStone tracks dirty objects until **GciLogout** is executed.

GciDirtyObjsInit must be called before **GciDirtySaveObjs** in order for those functions to operate properly, because they depend upon GemStone's set of dirty objects.

An object is considered dirty (changed) under one or more of the following conditions:

- · A Smalltalk message was sent to the object
- The object was newly created by calling one of the GciCreate... or GciNew... functions
- The object in memory was modified by structural access in a call to one of the **GciStore**... functions
- A change to the object was committed by another transaction since it was read into this one
- The object is persistent, but was modified in a transaction of this session that was aborted (which implies that the modifications were destroyed, thus changing the state of the object in memory)

See Also

GciDirtySaveObjs, page 129

128

GemStone Systems, Inc.

GciDirtySaveObjs

Find all objects in the export set that have changed since the last changes were found.

Syntax

BoolType GciDirtySaveObjs(theOops, numOops)		
OopType	theOops[];	
ArraySizeType *	numOops;	

Input Arguments

numOops The number of objects that can be put into *theOops* buffer.

Result Arguments

theOops	An array of the dirty cached objects found.
numOops	The number of dirty cached objects found.

Return Value

This function returns a C Boolean value indicating whether or not the complete set of dirty objects has been returned in *theOops* in one or more calls. TRUE indicates that the complete set has been returned, and FALSE indicates that it has not.

GemStone Systems, Inc.

Description

GciDirtySaveObjs finds all objects in the session workspace that are in the export set and have also changed since either **GciDirtySaveObjs** or **GciDirtyObjsInit** was last called. An object is considered dirty (changed) under one or more of the following conditions:

- A Smalltalk message was sent to the object.
- The object was changed by a call to any GemBuilder function from within a user action.
- The object was changed by a call to one or more of the following functions: GciStorePaths, GciSymDictAtObjPut, GciSymDictAtPut, GciStrKeyValueDictAtObjPut, or GciStrKeyValueDictAtPut.
- A change to the object was committed by another transaction since it was read by this one.
- The object is persistent, but was modified in the current session before the session aborted the transaction. (When the transaction is aborted, the modifications are destroyed, thus changing the state of the object in memory).

GciDirtySaveObjs must be called only sometime after **GciDirtyObjsInit** has been executed, because it depends upon GemStone's set of dirty objects. The user is expected to call **GciDirtySaveObjs** repeatedly while it returns FALSE, until it finally returns TRUE. When **GciDirtySaveObjs** returns TRUE, it first clears the set of dirty objects.

See Also

"Garbage Collection" on page 31 GciDirtyObjsInit, page 128 GciReleaseAllOops, page 322 GciSaveObjs, page 338

130

GemStone Systems, Inc.

GciEnableSignaledErrors

Establish or remove GemBuilder visibility to signaled errors from GemStone.

Syntax

BoolType GciEnableSignaledErrors(*newState*) BoolType *newState*;

Input Arguments

newState The new state of signaled error visibility: TRUE for visible.

Return Value

This function returns TRUE if signaled errors are already visible when it is called.

Description

GemStone permits selective response to signal errors: RT_ERR_SIGNAL_ABORT, RT_ERR_SIGNAL_COMMIT, and RT_ERR_SIGNAL_GEMSTONE_SESSION. The default condition is to leave them all invisible. GemStone responds to each single kind of signal error only after an associated method of class System has been executed: enableSignaledAbortError, enableSignaledObjectsError, and enableSignaledGemStoneSessionError respectively.

After **GciInit** executes successfully, the GemBuilder default condition also leaves all signal errors invisible. The **GciEnableSignaledErrors** function permits GemBuilder to respond automatically to signal errors. However, GemStone must respond to each kind of error in order for GemBuilder to respond to it. Thus, if an application calls **GciEnableSignaledErrors** with *newState* equal to TRUE, then GemBuilder responds automatically to exactly the same kinds of signal errors as GemStone. If GemStone has not executed any of the appropriate System methods, then this call has no effect until it does.

When enabled, GemBuilder checks for signal errors at the start of each function that accesses the database. It treats any that it finds just like any other errors, through **GciErr** or the **longjmp** mechanism, as appropriate.

April 2008

GemStone Systems, Inc.

Automatic checking for signalled errors incurs no extra runtime cost. The check is optimized into the check for a valid session. However, instead of checking automatically, these errors can be polled by calling the **GciPollForSignal** function.

GciEnableSignaledErrors may be called before calling GciLogin.

See Also

GciErr, page 135 GciPollForSignal, page 310

132

GemStone Systems, Inc.

GciEncodedLongToOop

Convert a long containing an encoded OOP back to the original OOP.

Syntax

OopType GciEncodedLongToOop(*theLong*) long *theLong*;

Input Arguments

theLong The long integer to be converted.

Return Value

The object pointer (OOP), or OOP_ILLEGAL if the supplied long integer is out of range.

Description

Converts an instance of a long integer containing an encoded object pointer (OOP) back to the original OOP. The integer must be in the range -2^{29} to 2^{29} .

OOPS representing nonatomic objects can be represented in 30 bits; the correct mapping operation can convert them to a C long integer without losing the information necessary to reconstitute them.

CAUTION Manipulating objects as OOPs can result in nonexistent object errors, invalid references, and a corrupted database.

GemStone Systems, Inc.

Example

```
OopType EncodedSmallIntToOop(OopType smallIntOop)
{
    long encodedLong;
    if (!GCI_OOP_IS_SMALL_INT(smallIntOop) )
        /* arg must be a small ints */
        return OOP_NIL;
    encodedLong = GCI_OOP_TO_LONG(smallIntOop);
    return GciEncodedLongToOop(encodedLong);
}
```

See Also

GciOopToEncodedLong, page 286

134

GemStone Systems, Inc.

GciErr

Prepare a report describing the most recent GemBuilder error.

Syntax

BoolType GciErr(*errorReport*) GciErrSType * *errorReport*;

Result Arguments

errorReport Address of a GemBuilder error report structure.

Return Value

TRUE indicates that an error has occurred. The *errorReport* parameter has been modified to contain the latest error information, and the internal error buffer in GemBuilder has been cleared. You can only call **GciErr** once for a given error. If **GciErr** is called a second time, the function returns FALSE.

FALSE indicates no error occurred, and the contents of *errorReport* are unchanged.

Description

Your application program can call **GciErr** to determine whether or not the previous GemBuilder function call resulted in an error. If an error has occurred, this function provides information about the error and about the state of the GemStone system. In the case of a fatal error, your connection to GemStone is lost, and the current session ID (from **GciGetSessionId**) is reset to GCI_INVALID_SESSION_ID.

The **GciErr** function is especially useful when error traps are disabled or are not present. See "GciPopErrJump" on page 312 for information about using general-purpose error traps in GemBuilder. The section "The Error Report Structure" on page 76 describes the C structure for error reports.

April 2008

GemStone Systems, Inc.

Example

```
BoolType
            previous;
GciErrSType err;
previous = GciSetErrJump(FALSE); /* disable error jumps */
/* Intervening code goes here, in place of this comment.
   That code makes a GemBuilder function call at its end. */
if (GciErr(&err)) {
if ((err.category == OOP_GEMSTONE_ERROR_CAT) &&
    (err.number == ErrMnem1))
   { /* do something */ }
else if ((err.category == OOP_GEMSTONE_ERROR_CAT) &&
          (err.number == ErrMnem2))
   { /* do something */ }
else
   \{ \ / \mbox{ * do something } \ \ \}
}
else
\{ \ /* \ \text{do something } */ \ \}
GciSetErrJump(previous);
/* reset error jumps to previous condition */
```

See Also

GciClearStack, page 109 GciContinue, page 116 GciExecute, page 137 GciPopErrJump, page 312 GciSendMsg, page 339

136

GemStone Systems, Inc.

GciExecute

Execute a Smalltalk expression contained in a String object.

Syntax

OopType GciExecute(*source*, *symbolList*) OopType *source*; OopType *symbolList*;

Input Arguments

source	The OOP of a String containing a sequence of one or more
	statements to be executed.
symbolList	The OOP of a GemStone symbol list (that is, an Array of instances of
	SymbolListDictionary). The compiler uses the <i>symbolList</i> to resolve
	symbolic references in the code in <i>source</i> . A value of OOP_NIL
	means to use the default symbol list for the current GemStone
	session (that is, System myUserProfile symbolList).

Return Value

Returns the OOP of the execution result. In case of error, this function returns OOP_NIL.

Description

This function sends an expression (or sequence of expressions) to GemStone for execution. This is roughly equivalent to executing the body of a nameless procedure (method).

In most cases, you may find it more efficient to use **GciExecuteStr**. That function takes a C string as its argument, thus reducing the number of network round-trips required to execute the code. With **GciExecute**, you must first convert the source to a String object (see the following example.) If the source is already a String object, however, **GciExecute** will be more efficient.

Because **GciExecute** calls the virtual machine, the user can issue a soft break while this function is executing. For more information, see "Interrupting GemStone Execution" on page 14.

April 2008

GemStone Systems, Inc.

Example

```
strcpy (getSize, " ^ myObject size ");
oString = GciNewOop(OOP_CLASS_STRING);
GciStoreBytes(oString, 1L, getSize, (long)strlen(getSize));
oResponse = GciExecute(oString,OOP_NIL);
```

See Also

GciContinue, page 116 GciErr, page 135 GciExecuteFromContext, page 139 GciExecuteStr, page 141 GciExecuteStrFromContext, page 143 GciNbContinue, page 235 GciNbExecute, page 239 GciNbExecuteStr, page 241 GciNbExecuteStrFromContext, page 243 GciSendMsg, page 339

138

GemStone Systems, Inc.

GciExecuteFromContext

Execute a Smalltalk expression contained in a String object as if it were a message sent to another object.

Syntax

OopType GciExecuteFromContext(source, contextObject, symbolList)OopTypesource;OopTypecontextObject;OopTypesymbolList;

Input Arguments

source	The OOP of a String containing a sequence of one or more
	statements to be executed.
contextObject	The OOP of any GemStone object.
symbolList	The OOP of a GemStone symbol list (that is, an Array of instances of
U	SymbolListDictionary). The compiler uses the <i>symbolList</i> to resolve
	symbolic references in the code in <i>source</i> . A value of OOP_NIL
	means to use the default symbol list for the current GemStone
	session (that is, System myUserProfile symbolList).

Return Value

Returns the OOP of the execution result. In case of error, this function returns OOP_NIL.

Description

This function sends an expression (or sequence of expressions) to GemStone for execution. The source is executed as though *contextObject* were the receiver. That is, the pseudo-variable *self* will have the value *contextObject* during the execution. Messages in the source are executed as defined for *contextObject*.

For example, if *contextObject* is an instance of Association, the *source* can reference the pseudo-variables *key* and *value* (referring to the instance variables of the Association *contextObject*). If any pool dictionaries were available to Association, the *source* could reference them too.

April 2008

GemStone Systems, Inc.

In most cases, you may find it more efficient to use **GciExecuteStrFromContext**. That function takes a C string as its argument, thus reducing the number of network round-trips required to execute the code. With **GciExecuteFromContext**, you must first convert the source to a String object (see the following example.) If the source is already a String object, however, **GciExecuteFromContext** will be more efficient.

Because **GciExecuteFromContext** calls the virtual machine, the user can issue a soft break while this function is executing. For more information, see "Interrupting GemStone Execution" on page 14.

See Also

GciContinue, page 116 GciErr, page 135 GciExecute, page 137 GciExecuteStr, page 141 GciExecuteStrFromContext, page 143 GciNbContinue, page 235 GciNbExecute, page 239 GciNbExecuteStr, page 241 GciNbExecuteStrFromContext, page 243 GciSendMsg, page 339

140

GemStone Systems, Inc.

GciExecuteStr

Execute a Smalltalk expression contained in a C string.

Syntax

OopType GciExecuteStr(*source*, *symbolList*) const char *source*[]; OopType *symbolList*;

Input Arguments

source	A null-terminated string containing a sequence of one or more
	statements to be executed.
symbolList	The OOP of a GemStone symbol list (that is, an Array of instances of
·	SymbolListDictionary). The compiler uses the <i>symbolList</i> to resolve
	symbolic references in the code in <i>source</i> . A value of OOP_NIL
	means to use the default symbol list for the current GemStone
	session (that is, System myUserProfile symbolList).

Return Value

Returns the OOP of the execution result. In case of error, this function returns OOP_NIL.

Description

This function sends an expression (or sequence of expressions) to GemStone for execution.

If the source is already a String object, you may find it more efficient to use **GciExecute**. That function takes the OOP of a String as its argument.

Because **GciExecuteStr** calls the virtual machine, the user can issue a soft break while this function is executing. For more information, see "Interrupting GemStone Execution" on page 14.

GemStone Systems, Inc.

Example

See Also

GciContinue, page 116 GciErr, page 135 GciExecute, page 137 GciExecuteFromContext, page 139 GciExecuteStrFromContext, page 143 GciNbContinue, page 235 GciNbExecute, page 239 GciNbExecuteStr, page 241 GciNbExecuteStrFromContext, page 243 GciSendMsg, page 339

142

GemStone Systems, Inc.

GciExecuteStrFromContext

Execute a Smalltalk expression contained in a C string as if it were a message sent to an object.

Syntax

OopType GciExecuteStrFromContext(source, contextObject, symbolList)const charsource[];OopTypecontextObject;OopTypesymbolList;

Input Arguments

source	A null-terminated string containing a sequence of one or more
	statements to be executed.
contextObject	The OOP of any GemStone object.
symbolList	The OOP of a GemStone symbol list (that is, an Array of instances of
U C	SymbolListDictionary). The compiler uses the <i>symbolList</i> to resolve
	symbolic references in the code in <i>source</i> . A value of OOP_NIL
	means to use the default symbol list for the current GemStone
	session (that is, System myUserProfile symbolList).

Return Value

Returns the OOP of the execution result. In case of error, this function returns OOP_NIL.

Description

This function sends an expression (or sequence of expressions) to GemStone for execution. The source is executed as though *contextObject* were the receiver. That is, the pseudo-variable self will have the value *contextObject* during the execution. Messages in the source are executed as defined for *contextObject*.

For example, if *contextObject* is an instance of Association, the source can reference the pseudo-variables *key* and *value* (referring to the instance variables of the Association *contextObject*). If any pool dictionaries were available to Association, the source could reference them too.

April 2008

GemStone Systems, Inc.

Because **GciExecuteStrFromContext** calls the virtual machine, the user can issue a soft break while this function is executing. For more information, see "Interrupting GemStone Execution" on page 14.

Example

```
OopType oAssoc, oResult ;
/* return the value instance variable of this Association */
oAssoc = GciExecuteStr(
   "Globals associationAt: #UserProfileSet",OOP_NIL);
oResult = GciExecuteStrFromContext(" ^ value ", oAssoc,
OOP_NIL);
```

See Also

GciContinue, page 116 GciErr, page 135 GciExecute, page 137 GciExecuteFromContext, page 139 GciExecuteStr, page 141 GciNbContinue, page 235 GciNbExecute, page 239 GciNbExecuteStr, page 241 GciNbExecuteStrFromContext, page 243 GciSendMsg, page 339

144

GemStone Systems, Inc.

GciExecuteStrTrav

First execute a Smalltalk expression contained in a C string as if it were a message sent to an object, then traverse the result of the execution.

Syntax

BoolType GciExecuteStrTrav(source, contextObject, symbolList, travArgs) const char source[]; OopType contextObject; OopType symbolList; struct * travArgs;

Input Arguments

source contextObject	A null-terminated string containing a sequence of one or more statements to be executed. The OOP of any GemStone object. A value of OOP_ILLEGAL means	
symbolList travArgs	no context. The OOP of a GemStone symbol list (that is, an Array of instances of SymbolDictionary). The compiler uses the <i>symbolList</i> to resolve symbolic references in the code in <i>source</i> . A value of OOP_NIL means to use the default symbol list for the current GemStone session (that is, System myUserProfile <i>symbolList</i>). Pointer to a GciClampedTravArgsSType structure containing the following input argument fields:	
	ОорТуре	<i>clampSpec</i> The OOP of the Smalltalk ClampSpecification to be used, or OOP_NIL, if the traversal is to operate without clamping. Refer to image comments for a description of ClampSpecification.
	long	<i>level</i> Maximum traversal depth. When the level is 1, an object report is written to the traversal buffer for each element in the array of OOPs representing the objects to traverse. When level is 2, an object report is also obtained for the instance variables of each level-1 object. When level is 0,

April 2008

GemStone Systems, Inc.

the number of levels in the traversal is not restricted.

long

retrievalFlags Flags to control object retrieval. The value of retrievalFlags should be given by using the following GemBuilder mnemonics: GCI_RETRIEVE_DEFAULT GCI_RETRIEVE_EXPORT GCI_CLEAR_EXPORT causes the traversal to clear the export set before it adds any OOPs to the traverse buffer.

Result Arguments

travArgs

Pointer to a **GciClampedTravArgsSType** structure containing the following result argument field:

ByteType *

travBuff The buffer for the results of the traversal. The first element placed in the buffer is the *actualBufferSize*, a long integer that indicates how many bytes were actually stored in the buffer by this function. The remainder of the traversal buffer consists of a series of object reports, each of which is of type **GciObjRepSType**.

Return Value

Returns FALSE if the traversal is not yet completed. You can then call **GciMoreTraversal** to proceed. Returns TRUE if there are no more objects to be returned by subsequent calls to **GciMoreTraversal**.

Description

This function is like **GciPerformTrav**, except that it first does a **GciExecuteStr** instead of a **GciPerform**.

146

GemStone Systems, Inc.

See Also

GciExecuteStr, page 141 GciMoreTraversal, page 226 GciPerformTrav, page 305

GemStone Systems, Inc.

GciFetchByte

Fetch one byte from an indexed byte object.

Syntax

ByteType GciFetchByte(theObject, atIndex)		
OopType	theObject;	
long	atIndex;	

Input Arguments

theObject	The OOP of the GemStone byte object.
atIndex	The index into theObject of the element to be fetched. The index of
	the first element is 1.

Return Value

Returns the byte value at the specified index. In case of error, this function returns zero.

Description

This function fetches a single element from a byte object at the specified index, using structural access.

Example

```
OopType oString;
int aNum;
ByteType theChar;
/* Intervening code goes here, in place of this comment */
theChar = GciFetchByte(oString, aNum);
```

148

GemStone Systems, Inc.

See Also

GciFetchBytes, page 150 GciStoreByte, page 352 GciStoreBytes, page 354

GemStone Systems, Inc.

GciFetchBytes

Fetch multiple bytes from an indexed byte object.

Syntax

long GciFetchBytes(the	Object, startIndex, theBytes, numBytes)
OopType	theObject;
long	startIndex;
ByteType	theBytes[];
ArraySizeType	numBytes;

Input Arguments

theObject	The OOP of the GemStone byte object.
startIndex	The index into <i>theObject</i> at which to begin fetching bytes. (The index
	of the first element is 1.) Note that if <i>startIndex</i> is 1 greater than the
	size of the object, this function returns a byte array of size 0, but no
	error is generated.
numBytes	The maximum number of bytes to return.

Result Arguments

theBytes The array of fetched bytes

Return Value

Returns the number of bytes fetched. (This may be less than *numBytes*, depending upon the size of *theObject*.) In case of error, this function returns zero.

Description

This function fetches multiple elements from a byte object starting at the specified index, using structural access. A common application of **GciFetchBytes** would be to fetch a text string.

GciFetchBytes permits *theObject* to be a binary float, but it does not provide automatic byte swizzling. In that case, you must provide your own byte swizzling as needed.

GemStone Systems, Inc.

April 2008

Alternatively, you can call **GciFetchObjInfo** instead, and that function will provide any necessary byte swizzling.

Example

This example illustrates a C function that incrementally processes a GemStone String of arbitrary size, while using a limited amount of C memory space.

```
#define BUF_SIZE 5000
static char displayBuff[BUF_SIZE];
void displayByteObject(oObject)
OopType oObject;
{
int
         fetchAmount;
         longIdx;
long
ArraySizeType fetchIncrement;
BoolType done = FALSE;
fetchIncrement = BUF_SIZE - 1;
longIdx = 1L;
fetchAmount =
   GciFetchBytes(oObject,longIdx,displayBuff,fetchIncrement);
done = (fetchAmount == 0); /* done if object is of size zero */
while (!done) {
   displayBuff[fetchAmount] = '\0';
   printf("%s",displayBuff);
   if (fetchAmount < fetchIncrement)</pre>
      break; /* because object was shorter than previous limit */
   /* advance fetch position and perform next fetch */
   longIdx += fetchAmount;
   fetchAmount = GciFetchBytes(oObject, longIdx, displayBuff,
                              fetchIncrement);
   done = (fetchAmount == 0); /* done if longIdx was past end */
} /* end while */
}
```

April 2008

GemStone Systems, Inc.

See Also

GciFetchByte, page 148 GciFetchObjInfo, page 166 GciStoreByte, page 352 GciStoreBytes, page 354

152

- |

GemStone Systems, Inc.

GciFetchChars

Fetch multiple ASCII characters from an indexed byte object.

Syntax

long GciFetchChars(<i>theObject</i> , <i>startIndex</i> , <i>cString</i> , <i>maxSize</i>)		
ОорТуре	theObject;	
long	startIndex;	
char *	cString;	
ArraySizeType	maxSize;	

Input Arguments

theObject	The OOP of a text object.
startIndex	The index of the first character to retrieve.
maxSize	Maximum number of characters to fetch.

Result Arguments

cString Pointer to the location in which to store the returned string.

Return Value

Returns the number of characters fetched.

Description

Equivalent to **GciFetchBytes**, except that it is assumed that *theObject* contains ASCII text. The bytes fetched are stored in memory starting at *cString*. At most *maxSize* - 1 bytes will be fetched from the object, and a 0 character will be stored in memory following the bytes fetched. The function returns the number of characters fetched, excluding the null terminator character, which is equivalent to strlen(cString) if the object does not contain any null characters. If an error occurs, the function result is 0, and the contents of *cString* are undefined.

See Also

GciFetchBytes, page 150

April 2008

GemStone Systems, Inc.

GciFetchClass

Fetch the class of an object.

Syntax

OopType GciFetchClass(*theObject*) OopType *theObject*;

Input Arguments

theObject The OOP of the specified object.

Return Value

Returns the OOP of the object's class. In case of error, this function returns OOP_NIL.

The GemBuilder include file gcioop.ht defines a C constant for each of the Smalltalk kernel classes. Those C constants are listed in Appendix A, "Reserved OOPs."

Description

The **GciFetchClass** function obtains the class of an object from GemStone. The GemBuilder session must be valid when **GciFetchClass** is called, unless theObject is an instance of one of the following classes: Boolean, Character, JisCharacter, SmallInteger, or UndefinedObject.

Example

```
OopType oString;
OopType oResponse;
OopType oClass;
/* Intervening code goes here, in place of this comment */
oResponse = GciExecute(oString, OOP_NIL);
oClass = GciFetchClass(oResponse);
```

GemStone Systems, Inc.

April 2008

See Also

GciFetchNamedSize, page 161 GciFetchObjImpl, page 163 GciFetchSize, page 177 GciFetchVaryingSize, page 184

GemStone Systems, Inc.

GciFetchDateTime

Convert the contents of a DateTime object and place the results in a C structure.

Syntax

Input Arguments

datetimeObj OOP of the object to fetch.

Result Arguments

result C pointer to the structure for the returned object.

Description

Fetches the contents of a DateTime object into the specified C result. Generates an error if *datetimeObj* is not an instance of DateTime. The value that *result* points to is undefined if an error occurs.

156

GemStone Systems, Inc.

GciFetchNamedOop

Fetch the OOP of one of an object's named instance variables.

Syntax

OopType GciFetchNamedOop(*theObject, atIndex*) OopType *theObject;* long *atIndex;*

Input Arguments

theObject	The OOP of the GemStone object.
atIndex	The index into <i>theObject</i> 's named instance variables of the element to
	be fetched. The index of the first named instance variable is 1.

Return Value

Returns the OOP of the specified named instance variable. In case of error, this function returns OOP_NIL.

Description

This function fetches the contents of an object's named instance variable at the specified index, using structural access.

GemStone Systems, Inc.

Example

In the following example, assume that you've defined the class Component and populated the set AllComponents, as shown in the example for the **GciFetchVaryingOop** function on page 179.

```
OopType aComponent;
OopType theName;
/* C constants to match Smalltalk class definition */
#define COMPONENT_OFF_PARTNUMBER 1L
#define COMPONENT OFF NAME
                                 2L
#define COMPONENT_OFF_COST
                                 3T.
/* retrieve a random instance of class Component */
aComponent = GciExecuteStr(
               "AllComponents select:[i|i.partnumber = 1234]");
/* fetch the name instance variable of aComponent */
the Name = GciFetchNamedOop(aComponent, COMPONENT_OFF_NAME);
/* fetch named instance variable without knowing its offset at
compile time */
theName = GciFtechNamedOop(aComponent,
            GciIvNameToIdx(GciFetchClass(aComponent), "name"));
```

See Also

158

GciFetchNamedOops, page 159 GciFetchVaryingOop, page 179 GciFetchVaryingOops, page 182 GciIvNameToIdx, page 214 GciStoreIdxOop, page 360 GciStoreIdxOops, page 362 GciStoreNamedOop, page 364 GciStoreNamedOops, page 366

GemStone Systems, Inc.

GciFetchNamedOops

Fetch the OOPs of one or more of an object's named instance variables.

Syntax

<pre>long GciFetchNamedOops(theObject, startIndex, theOops, numOops)</pre>		
ОорТуре	theObject;	
long	startIndex;	
ОорТуре	theOops[];	
ArraySizeType	numÕops;	

Input Arguments

theObject	The OOP of the source GemStone object.
startIndex	The index into <i>theObject</i> 's named instance variables at which to
	begin fetching. (The index of the first named instance variable is 1.)
	Note that if <i>startIndex</i> is 1 greater than the number of the object's
	named instance variables, this function returns an array of size 0, but
	no error is generated.
numOops	The maximum number of elements to return.

Result Arguments

theOops The array of fetched OOPs.

Return Value

Returns the number of OOPs fetched. (This may be less than *numOops*, depending upon the size of *theObject*.) In case of error, this function returns zero.

Description

This function uses structural access to fetch multiple values from an object's named instance variables, starting at the specified index.

GemStone Systems, Inc.

Example

In the following example, assume that you've defined the class Component and populated the set AllComponents, as shown in the example for the **GciFetchVaryingOop** function on page 179.

See Also

GciFetchNamedOop, page 157 GciFetchVaryingOop, page 179 GciIvNameToIdx, page 214 GciStoreIdxOop, page 360 GciStoreNamedOop, page 364

160

GemStone Systems, Inc.

GciFetchNamedSize

Fetch the number of named instance variables in an object.

Syntax

long GciFetchNamedSize(*theObject*) OopType *theObject*;

Input Arguments

theObject The OOP of the specified object.

Return Value

Returns the number of named instance variables in *theObject*. In case of error, this function returns zero.

Description

This function returns the number of named instance variables in a GemStone object. See the example for the **GciFetchNamedOops** function on page 159.

GemStone Systems, Inc.

GciFetchNameOfClass

Fetch the class name object for a given class.

Syntax

OopType GciFetchNameOfClass(*aClass*) OopType *aClass*

Input Arguments

aClass

The OOP of a class.

Return Value

The OOP of the class's name, or OOP_NIL if an error occurred.

Description

Given the OOP of a class, this function returns the object identifier of the String object that is the name of the class.

162

GemStone Systems, Inc.

GciFetchObjImpl

Fetch the implementation of an object.

Syntax

long GciFetchObjImpl(*theObject*) OopType *theObject*;

Input Arguments

theObject The OOP of the specified object.

Return Value

Returns an integer representing the implementation type of *theObject* (0=pointer, 1=byte, 2=NSC, or 3=special). In case of error, the return value is undefined.

Description

This function obtains the implementation of an object (pointer, byte, NSC, special) from GemStone. For more information about implementation types, see "Direct Access to Metadata" on page 17.

Example

```
long imp;
OopType theObj;
imp = GciFetchObjImpl(theObj);
```

See Also

GciFetchClass, page 154 GciFetchNamedSize, page 161 GciFetchSize, page 177 GciFetchVaryingSize, page 184

April 2008

GemStone Systems, Inc.

GciFetchObjectInfo

Fetch information and values from an object.

Syntax

BoolType GciFetchC	bjInfo(<i>theObject</i> , <i>args</i>)
OopType	theObject;
struct *	args;

Input Arguments

theObject args	Pointer to an inst	OOP of any object with byte, pointer, or NSC format. ointer to an instance of GciFetchObjInfoArgsSType with the ollowing input argument fields:	
	long	<pre>startIndex The offset in the object at which to start fetching, using GciFetchOops or GciFetchBytes semantics. startIndex is ignored if bufSize == 0 or buffer == NULL.</pre>	
	ArraySizeType	<i>bufSize</i> The size in bytes of the buffer, maximum number of elements fetched for a byte object. For an OOP object, the maximum number of elements fetched for an OOP object will be <i>bufSize/4</i> . If greater than zero, and if a Float or BinaryFloat is being fetched, it must be large enough to fetch the complete object.	
	long	<i>retrievalFlags</i> If (<i>retrievalFlags</i> & GCI_RETRIEVE_EXPORT) != 0 then if <i>theObject</i> is non-special, <i>theObject</i> is automatically added to the SaveObjectsSet (see the GciSaveObjs function).	

164

- |

GemStone Systems, Inc.

Result Arguments

args

Pointer to an instance of **GciFetchObjInfoArgsSType** with the following result argument fields:

struct *	<i>info</i> Pointer to an instance of GciObjInfoSType ; may be NULL.
ByteType *	<i>buffer</i> Pointer to an area where byte or OOP values will be returned; may be NULL.
ArraySizeType	<i>numReturned</i> Number of logical elements (bytes or OOPs) returned in buffer. Remember that the size of (OopType) is 4 bytes.

If either *info* or *buffer* is NULL, that portion of the result is not filled in.

Return Value

TRUE if successful, FALSE if an error occurs.

Description

This function fetches information and values from an object starting at the specified index using structural access. If either *info* or *buffer* is NULL, then that part of the result is not filled in. If *numReturned* is NULL, then *buffer* will not be filled in.

See Also

GciFetchOops, page 170 GciFetchBytes, page 150 GciSaveObjs, page 338

GemStone Systems, Inc.

GciFetchObjInfo

Fetch information and values from an object.

Syntax

BoolType GciFetchObjInfo(*theObject*, *startIndex*, *bufSize*, *info*, *buffer*, *numReturned*)

OopType	theObject;	
long	startIndex;	
ArraySizeType	bufSize;	
GciObjInfoSType *	info;	
ByteType *	buffer;	
ArraySizeType *	numReturned;	

Input Arguments

theObject startIndex	OOP of any object with byte, pointer, or NSC format. The index into <i>theObject</i> at which to begin fetching elements. (The
Startmutz	index of the first element is 1.) If the start index is 1 greater than the
	size of the object, this function returns an array of size 0, but no error
	is generated.
bufSize	The size in bytes of the buffer, maximum number of elements
	fetched for a byte object. For an OOP object, the maximum number of elements fetched for an OOP object will be <i>bufSize</i> /4.

Result Arguments

info	Pointer to an instance of GciObjInfoSType; may be NULL.
buffer	Pointer to an area where byte or OOP values will be returned; may
	be NULL.
numReturned	Number of logical elements (bytes or OOPs) returned in buffer. Remember that the sizeof(OopType) is 4 bytes.

Return Value

TRUE if successful, FALSE if an error occurs. If an error occurs, *info*, *buffer*, and *numReturned* are undefined.

166

GemStone Systems, Inc.

Description

This function fetches information and values from an object starting at the specified index using structural access. If either *info* or *buffer* is NULL, then that part of the result is not filled in. If *numReturned* is NULL, then *buffer* will not be filled in.

GciFetchObjInfo provides automatic byte swizzling for binary floats. If *theObject* is a binary float, then *startIndex* must be one and *bufSize* must be the actual size for the class of *theObject*. If either of these conditions are not met, then **GciFetchObjInfo** raises an error as a safety check.

GemStone Systems, Inc.

GciFetchOop

Fetch the OOP of one instance variable of an object.

Syntax

OopType GciFetchC	<pre>Dop(theObject, atIndex)</pre>
OopType	theObject;
long	atIndex;

Input Arguments

theObject	The OOP of the source object.
atIndex	The index into <i>theObject</i> of the OOP to be fetched. The index of the
	first OOP is 1.

Return Value

Returns the OOP at the specified index of the source object. In case of error, this function returns OOP_NIL.

Description

This function fetches the OOP of a single instance variable from any object at the specified index, using structural access. It does not distinguish between named and unnamed instance variables. Indices are based at the beginning of the object's array of instance variables. In that array, any existing named instance variables are followed by any existing unnamed instance variables.

168

GemStone Systems, Inc.

Example

In the following example, assume that you've defined the class Component and populated the set AllComponents, as shown in the example for the **GciFetchVaryingOop** function on page 179.

```
OopType aComponent;
OopType theName;
OopType aSubComponent;
/* C constant to match Smalltalk class definition */
#define COMPONENT_OFF_NAME 2
/* retrieve a random instance of class Component */
aComponent = GciExecuteStr(
               "AllComponents select:[i|i.partnumber = 1234]");
/* Two ways to fetch the name instance variable of aComponent */
theName = GciFetchOop(aComponent, COMPONENT_OFF_NAME);
theName = GciFetchNamedOop(aComponent, COMPONENT_OFF_NAME);
/* Two ways to fetch the 3rd element of aComponent's partsList,
without knowing exactly how many named instance variables exist
*/
aSubComponent =
   GciFetchOop(aComponent,GciFetchNamedSize(aComponent) + 3);
aSubComponent = GciFetchVaryingOop(aComponent, 3);
```

See Also

GciFetchOops, page 170 GciStoreOop, page 368 GciStoreOops, page 370

GemStone Systems, Inc.

GciFetchOops

Fetch the OOPs of one or more instance variables of an object.

Syntax

<pre>long GciFetchOops(theObject, startIndex, theOops, numOops)</pre>		
ОорТуре	theObject;	
long	startIndex;	
ОорТуре	theOops[];	
ArraySizeType	numOops;	

Input Arguments

theObject	The OOP of the source object.
startIndex	The index into <i>theObject</i> at which to begin fetching OOPs. The index
	of the first OOP is 1. If <i>startIndex</i> is 1 greater than the size of the
	object, this function returns an array of size 0, but no error is
	generated.
numOops	The maximum number of OOPs to return.

Result Arguments

theOops The array of fetched OOPs.

Return Value

Returns the number of OOPs fetched. (This may be less than *numOops*, depending upon the size of *theObject*.) In case of error, this function returns zero.

Description

This function fetches the OOPs of multiple instance variables from any object starting at the specified index, using structural access. It does not distinguish between named and unnamed instance variables. Indices are based at the beginning of the object's array of instance variables. In that array, any existing named instance variables are followed by any existing unnamed instance variables.

GemStone Systems, Inc.

April 2008

Example

In the following example, assume that you've defined the class Component and populated the set AllComponents, as shown in the example for the **GciFetchVaryingOop** function on page 179.

```
ОорТуре
              aComponent;
ОорТуре
              oArray[10];
ArraySizeType namedSize;
/* Retrieve a random instance of class Component */
aComponent = GciExecuteStr(
            "AllComponents select:[i|i.partnumber = 1234]");
namedSize = GciFetchNamedSize(aComponent);
/* Two ways to fetch first 5 elements of aComponent's partsList */
GciFetchOops(aComponent, namedSize + 1L, oArray, 5);
GciFetchVaryingOops(aComponent, 1L, oArray, 5);
/* Fetch the named instance variables PLUS
the first 5 elements of partsList */
GciFetchOops(aComponent, 1L, oArray, namedSize + 5);
/* oArray[0..namedSize-1] are named instVar values,
```

oArray[namedSize] is first indexed instVar value */

See Also

GciFetchOop, page 168 GciFetchVaryingOop, page 179 GciStoreOop, page 368 GciStoreOops, page 370

GemStone Systems, Inc.

GciFetchPaths

Fetch selected multiple OOPs from an object tree.

Syntax

BoolType GciFetchPaths(theOops, numOops, paths, pathSizes, numPaths, results)

const OopType	theOops[];
ArraySizeType	numOops;
const long	paths[];
const long	pathSizes[];
ArraySizeType	numPaths;
ОорТуре	results[];

Input Arguments

theOops	A collection of OOPs from which you want to fetch.
numOops	The size of <i>theOops</i> .
paths	An array of integers. This one-dimensional array contains the
-	elements of all constituent paths, laid end to end.
pathSizes	An array of integers. Each element of this array is the length of the
-	corresponding path in the <i>paths</i> array (that is, the number of
	elements in each constituent path).
numPaths	The number of paths in the <i>paths</i> array. This should be the same as
	the number of integers in the <i>pathSizes</i> array.

Result Arguments

results An array containing the OOPs that were fetched.

Return Value

Returns TRUE if all desired objects were successfully fetched. Returns FALSE if the fetch on any path fails for any reason.

172

GemStone Systems, Inc.

Description

This function allows you to fetch multiple OOPs from selected positions in an object tree with a single GemBuilder call, importing only the desired information from the database.

This function is most useful with applications that are linked with GciRpc (the "remote procedure call" version of GemBuilder). If your application will be linked with GciLnk (the "linkable" GemBuilder), you'll usually achieve best performance by using the simple **GciFetch**... and **GciStore**... functions instead. For more information, see "GciRpc and GciLnk" on page 35.

Each path in the *paths* array is itself an array of integers. Those integers are offsets that specify a path from which to fetch objects. In each path, a positive integer *x* refers to an offset within an object's named instance variables (see **GciFetchNamedOop**), while a negative integer *-x* refers to an offset within an object's indexed instance variables (see **GciFetchVaryingOop**). The **GciStrToPath** function allows you to convert path information from its string representation, in which each element is the name of an instance variable, to the equivalent element of this paths array.

From each object in *theOops*, this function fetches the object pointed to by each element of the paths array, and stores the fetched object into the results array. The *results* array contains (numOops * numPaths) elements, stored in the following order:

```
[0,0]..[0,numPaths-1]..
[1,0]..[1,numPaths-1]..
[numOops-1,0]..[numOops-1,numPaths-1]
```

That is, all paths are first applied in order to the first element of *theOops*. This step is repeated for each subsequent object, until all paths have been applied to all elements of *theOops*. The result for object i and path j is represented as:

results[((i-1) * numPaths) + (j-1)]

If the fetch on any path fails for any reason, the result of that fetch is reported in the results array as OOP_ILLEGAL. Because some path-fetching errors do not necessarily invalidate the remainder of the information fetched, the system will then attempt to continue its fetching with the remaining paths and objects.

This ability to complete a fetching sequence despite errors means that your application won't be slowed by a round-trip to GemStone on each fetch to check for errors. Instead, after a fetch is complete, you can cycle through the result and deal selectively at that time with any errors you find.

April 2008

GemStone Systems, Inc.

The appropriate response to an error in path fetching depends both upon the error itself and on your application. Here are some of the reasons why a fetch might not succeed:

- The user had no read authorization for some object in the path. The seriousness of this depends on your application. In some applications, you may simply wish to ignore the inaccessible data.
- The path was invalid for the object to which it was applied. This can happen if the object from which you're fetching is not of the correct class, or if the path itself is faulty for the class of the object.
- The path was valid but simply not filled out for the object being processed. This would be the case, for example, if you attempted to access *address.zip* when an Employee's Address instance variable contained only *nil*. This is probably the most common path fetching error, and may require only that the application program detect the condition and display some suitable indication to the user that a field is not yet filled in with meaningful data.

Examples

Example 1: Calling sequence for a single object and a single path

```
OopType anOop;  /* the OOP to use as the root of the path */
long aPath[5]; /* the path itself */
long aSize;  /* the size of the path */
OopType result;
GciFetchPaths (&anOop, 1, aPath, &aSize, 1, &result);
```

Example 2: Calling sequence for multiple objects with a single path

```
OopType oops[3]; /* the OOPs to use as roots of the path */
ArraySizeType numOops; /* the number of objects */
long aPath[5]; /* the path itself */
long aSize; /* the size of the path */
OopType results[5];
```

GciFetchPaths (oops, numOops, aPath, &aSize, 1, results);

GemStone Systems, Inc.

April 2008

Example 3: Calling sequence for a single object with multiple paths

```
OopType anOop;  /* the OOP to use as the root of the path */
long paths[50]; /* the paths, stored end-to-end in the array */
long sizes[5]; /* the sizes of the paths */
ArraySizeType numPaths; /* the number of paths */
OopType results[5];
GciFetchPaths (&anOop, 1, paths, sizes, numPaths, results);
```

Example 4: Calling sequence for multiple objects with multiple paths

```
OopType oops[3]; /* the OOPs to use as roots of the path */
ArraySizeType numOops; /* the number of objects */
long paths[50]; /* the paths, stored end-to-end in the array */
long sizes[5]; /* the sizes of the paths */
ArraySizeType numPaths; /* the number of paths */
OopType results[3*5];
/* results for each path for oop1, then for oop2,etc. */
GciFetchPaths (oops, numOops, paths, sizes, numPaths, results);
```

GemStone Systems, Inc.

Example 5: Integrated Code

In the following example, assume that you've defined the class Component and populated the set AllComponents, as shown in the example for the **GciFetchVaryingOop** function on page 179.

```
OopType aComponent;
OopType oSourceObjs[10];
OopType oResults[10];
OopType theName;
long
       pathSizes[10];
        paths[10];
long
/* retrieve a random instance of class Component */
aComponent = GciExecuteStr(
            "AllComponents select:[i|i.partnumber = 1234]");
/* fetch name instVar of 5th element of aComponent's partsList */
oSourceObjs[0] = aComponent;
paths[0] = -5;
paths[1] = GcilvNameToIdx(GciFetchClass(aComponent), "name");
pathSizes[0] = 2;
GciFetchPaths(oSourceObjs, 1, paths, pathSizes, 1, oResults);
theName = oResults[0];
```

See Also

GciPathToStr, page 296 GciStorePaths, page 373 GciStrToPath, page 390

176

GemStone Systems, Inc.

GciFetchSize

Fetch the size of an object.

Syntax

long GciFetchSize(*theObject*) OopType *theObject*;

Input Arguments

theObject The OOP of the specified object.

Return Value

Returns the size of *theObject*. In case of error, this function returns zero.

Description

This function obtains the size of an object from GemStone.

The result of this function depends on the object's implementation (see **GciFetchObjImpl**). For byte objects, this function returns the number of bytes in the object. (For Strings, this is the number of Characters in the String; for Floats, the size is 23.) For pointer objects, this function returns the number of named instance variables (**GciFetchNamedSize**) plus the number of indexed instance variables, if any (**GciFetchVaryingSize**). For NSC objects, this function returns the cardinality of the collection. For special objects, the size is always zero.

This differs somewhat from the result of executing the Smalltalk method Object>>size, as shown in Table 5.11:

GemStone Systems, Inc.

Implementation	Object>>size (Smalltalk)	GciFetchSize
0=Pointer	Number of indexed elements in the object (0 if not indexed)	Number of indexed elements PLUS number of named instance variables
1=Byte	Number of indexed elements in the object	Same as Smalltalk message "size"
2=NSC	Number of elements in the object	Same as Smalltalk message "size"
3=Special	0	0

 Table 5.11
 Differences in Reported Object Size

Example

```
long itsSize;
OopType oIndexedObject;
oIndexedObject = GciNewOop(OOP_CLASS_STRING);
/* Intervening code goes here, in place of this comment */
itsSize = GciFetchSize(oIndexedObject);
```

See Also

GciFetchClass, page 154 GciFetchNamedSize, page 161 GciFetchObjImpl, page 163 GciFetchVaryingOop, page 179

178

GemStone Systems, Inc.

GciFetchVaryingOop

Fetch the OOP of one unnamed instance variable from an indexed pointer object or NSC.

Syntax

OopType GciFetchVaryingOop(*theObject, atIndex*) OopType *theObject*; long *atIndex*;

Input Arguments

theObject	The OOP of the pointer object or NSC.
atIndex	The index of the OOP to be fetched. The index of the first unnamed
	instance variable's OOP is 1.

Return Value

Returns the OOP of the unnamed instance variable at index *atIndex*. In case of error, this function returns OOP_NIL.

Description

This function fetches the OOP of a single unnamed instance variable at the specified index, using structural access. The numerical index of any unordered variable of an NSC can change whenever the NSC is modified.

NOTE

Certain NSC classes — specifically, Set, Bag, and RcIdentityBag— are internally implemented so that the indexed portion of the NSC does not hold the collection elements. You cannot use GciFetchVaryingOop to fetch from instances of these classes.

GemStone Systems, Inc.

Example

In the following example, assume that you've executed the following Smalltalk code to define the class Component and to populate the set AllComponents:

```
! Topaz command to define the class Component run
Array subclass: #Component
instVarNames: #(#partNumber #name #cost
                "indexed variables form the partsList")
classVars: #()
poolDictionaries: #()
inDictionary: UserGlobals
constraints: #[#[#partNumber, SmallInteger]
               #[#name, String],
               #[#cost, Number]]
isInvariant: false
Ŷ
run
UserGlobals at: #AllComponents put: Set new
Ŷ
run
!
populate AllComponents with other Smalltalk code
!
Ŷ
Now execute this C code.
OopType aComponent;
OopType aSubComponent;
/* retrieve a random instance of class Component */
aComponent = GciExecuteStr(
            "AllComponents select:[i|i.partnumber = 1234]");
```

/* fetch 3rd element of aComponent's parts list */
aSubComponent = GciFetchVaryingOop(aComponent, 3);

See Also

GciFetchNamedOop, page 157 GciFetchNamedOops, page 159 GciFetchVaryingOops, page 182

GemStone Systems, Inc.

GciStoreIdxOop, page 360 GciStoreIdxOops, page 362 GciStoreNamedOop, page 364 GciStoreNamedOops, page 366

GemStone Systems, Inc.

GciFetchVaryingOops

Fetch the OOPs of one or more unnamed instance variables from an indexed pointer object or NSC.

Syntax

long GciFetchVaryingOops(*theObject, startIndex, theOops, numOops*) OopType *theObject*; long *startIndex*; OopType *theOops*[]; ArraySizeType *numOops*;

Input Arguments

theObject	The OOP of the pointer object or NSC.
startIndex	The index of the first OOP to be fetched. The index of the first
	unnamed instance variable's OOP is 1. Note that if <i>startIndex</i> is 1
	greater than the number of <i>theObject</i> 's unnamed instance variables,
	this function returns an array of size 0, but no error is generated.
numOops	Maximum number of elements to return.

Result Arguments

theOops The array of fetched OOPs.

Return Value

Returns the number of OOPs fetched. (This may be less than *numOops*, depending upon the size of *theObject*.) In case of error, this function returns zero.

182

GemStone Systems, Inc.

Description

This function fetches the OOPs of multiple unnamed instance variables beginning at the specified index, using structural access. The numerical index of any unordered variable of an NSC can change whenever the NSC is modified.

NOTE

Certain NSC classes — specifically, Set, Bag, and RcIdentityBag— are internally implemented so that the indexed portion of the NSC does not hold the collection elements. You cannot use GciFetchVaryingOops to fetch from instances of these classes.

Example

In the following example, assume that you've defined the class Component and populated the set AllComponents, as shown in the example for the **GciFetchVaryingOop** function on page 179.

See Also

GciFetchNamedOop, page 157 GciFetchNamedOops, page 159 GciFetchVaryingOop, page 179 GciStoreIdxOop, page 360 GciStoreIdxOops, page 362 GciStoreNamedOop, page 364 GciStoreNamedOops, page 366

April 2008

GemStone Systems, Inc.

GciFetchVaryingSize

Fetch the number of unnamed instance variables in a pointer object or NSC.

Syntax

long GciFetchVaryingSize(*theObject*) OopType *theObject*;

Input Arguments

theObject The OOP of the specified object.

Return Value

Returns the number of unnamed instance variables in *theObject*. In case of error, this function returns zero.

Description

The **GciFetchVaryingSize** function obtains from GemStone the number of indexed variables in an indexable object or the number of unordered variables in an NSC.

Example

In the following example, assume that you've defined the class Component and populated the set AllComponents, as shown in the example for the **GciFetchVaryingOop** function on page 179.

GemStone Systems, Inc.

April 2008

See Also

GciFetchClass, page 154 GciFetchNamedSize, page 161 GciFetchObjImpl, page 163 GciFetchSize, page 177 GciSetVaryingSize, page 348

GemStone Systems, Inc.

GciFindObjRep

Fetch an object report in a traversal buffer.

Syntax

GciObjRepHdrSType *	GciFindObjRep(<i>travBuff</i> , <i>theObject</i>)
const ByteType	travBuff[];
OopType	theObject;

Input Arguments

travBuff	A traversal buffer returned by a call to GciTraverseObjs .
theObject	The OOP of the object to find.

Return Value

Returns a pointer to an object report within the traversal buffer. In case of error, this function returns NULL.

Description

This function locates an object report within a traversal buffer that was previously returned by **GciTraverseObjs**. If the report is not found within the buffer, this function generates the error GCI_ERR_TRAV_OBJ_NOT_FOUND.

NOTE

This function is most useful with applications that are linked with GciRpc (the "remote procedure call" version of GemBuilder). If your application will be linked with GciLnk (the "linkable" GemBuilder), you'll usually achieve best performance by using the simple **GciFetch**... and **GciStore**... functions rather than object traversal. For more information, see "GciRpc and GciLnk" on page 35.

186

GemStone Systems, Inc.

Example

```
theReport = GciFindObjRep(myBuff, myObj);
if (GciErr(&myErr)) {
   /* Handle the error */
}
else {
   /* Go ahead with your work */
}
```

See Also

GciMoreTraversal, page 226 GciObjRepSize, page 277 GciTraverseObjs, page 397

GemStone Systems, Inc.

GciFltToOop

Convert a C double value to a Float object.

Syntax

OopType GciFltToOop(*aReal*) double *aReal*;

Input Arguments

aReal

The floating point value to be translated into an object.

Return Value

Returns the OOP of the GemStone Float object that corresponds to the C value. In case of error, this function returns OOP_NIL.

Description

This function translates a C double precision value into the equivalent GemStone Float object.

Example

```
char unitPrice[MAXLEN + 1]; /* Price of the part */
OopType thePriceOop; /* The OOP of a product's price */
printf("Unit Price = ");
fflush(stdout);
getString(unitPrice, MAXLEN);
thePriceOop = GciFltToOop(atof(unitPrice));
```

See Also

188

GciOopToFlt, page 288

GemStone Systems, Inc.

GciGetFreeOop

Allocate an OOP.

Syntax

OopType GciGetFreeOop()

Return Value

Returns an unused object identifier (OOP).

Description

Allocates an object identifier without creating an object.

The object identifier returned from this function remains allocated to the Gci session until the session calls **GciLogout** or until the identifier is used as an argument to a function call.

If an object identifier returned from **GciGetFreeOop** is used as a value in a **GciStore**... call before it is used as the *objId* argument of a **GciCreate**... call, then an unresolved forward reference is created in object memory. This is a reference to an object that does not yet exist. This forward reference must be satisfied by using the identifier as the *objId* argument to a **GciCreate**... call before a **GciCommit** can be successfully executed.

If **GciCommit** is attempted prior to satisfying all unresolved forward references, an error is generated and **GciCommit** returns FALSE. In this case, **GciCreate** can be used to satisfy the forward references and **GciCommit** can be attempted again. **GciAbort** removes all unsatisfied forward references from the session's object space, just as it removes any other uncommitted modifications.

GemStone Systems, Inc.

As long as it remains an unresolved forward reference, the identifier returned by **GciGetFreeOop** can be used only as a parameter to the following function calls, under the given restrictions:i

• As the *objID* of the object to be created

GciCreateByteObj

- As the *objID* of the object to be created, or as an element of the value buffer GciCreateOopObj
- As an element of the value buffer only
 - GciStoreOop GciStoreIdxOop GciStoreIdxOops GciStoreIdxOops GciStoreNamedOops GciStoreTrav GciAppendOops GciAddOopToNsc GciAddOopsToNsc GciNewOopUsingObjRep
- As an element of *newValues* only GciStorePaths

See Also

GciCreateByteObj, page 120 GciCreateOopObj, page 122 GciGetFreeOops, page 191

190

GemStone Systems, Inc.

GciGetFreeOops

Allocate multiple OOPs.

Syntax

void GciGetFreeOop	os(count, resultOops);
long	count;
OopType *	resultOops;

Input Arguments

count The number of OOPS to allocate.

Result Arguments

resultOops An array to hold the returned OOPs.

Return Value

Returns an unused object identifier (OOP).

Description

Allocates object identifiers without creating objects.

If an object identifier returned from **GciGetFreeOops** is used as a value in a **GciStore**... call before it is used as the *objId* argument of a **GciCreate**... call, then an unresolved forward reference is created in object memory. This is a reference to an object that does not yet exist. This forward reference must be satisfied by using the identifier as the *objId* argument to a **GciCreate**... call before a **GciCommit** can be successfully executed.

If **GciCommit** is attempted prior to satisfying all unresolved forward references, an error is generated and **GciCommit** returns false. In this case, **GciCreate** can be used to satisfy the forward references and **GciCommit** can be attempted again. **GciAbort** removes all unsatisfied forward references from the session's object space, just as it removes any other uncommitted modifications.

April 2008

GemStone Systems, Inc.

As long as it remains an unresolved forward reference, the identifier returned by **GciGetFreeOops** can be used only as a parameter to the following function calls, under the given restrictions:

• As the *objID* of the object to be created

GciCreateByteObj

- As the *objID* of the object to be created, or as an element of the value buffer GciCreateOopObj
- As an element of the value buffer, only
 - GciStoreOop GciStoreIdxOop GciStoreIdxOops GciStoreIdxOops GciStoreNamedOops GciStoreTrav GciAppendOops GciAddOopToNsc GciAddOopsToNsc GciNewOopUsingObjRep
- As an element of *newValues*, only GciStorePaths

See Also

GciCreateByteObj, page 120 GciCreateOopObj, page 122 GciGetFreeOop, page 189

192

GemStone Systems, Inc.

GciGetSessionId

Find the ID number of the current user session.

Syntax

GciSessionIdType GciGetSessionId()

Return Value

Returns the session ID currently being used for communication with GemStone. Returns GCI_INVALID_SESSION_ID if there is no session ID (that is, if the application is not logged in).

Description

This function obtains the unique session ID number that identifies the current user session to GemStone. An application can have more than one active session, but only one current session.

The ID numbers assigned to your application's sessions are unique within your application, but bear no meaningful relationship to the session IDs assigned to other GemStone applications that may be executing at the same time or accessing the same database.

Example

```
GciSessionIdType SessionID;
GciLogout();
SessionID = GciGetSessionId();
if (SessionID != GCI_INVALID_SESSION_ID){
/* do something */
}
```

See Also

GciLogin, page 218 GciSetSessionId, page 347

April 2008

GemStone Systems, Inc.

GciGsSocketRead

Read some bytes from an instance of GsSocket.

Syntax

long GciGsSocketRead(socketOop, theBytes, numBytes, millisecondsToWait)

OopType	socketOop;	
const ByteType	theBytes[];	
ArraySizeType	numBytes;	
long	millisecondsToWait;	
-		

Input Arguments

The OOP of the GsSocket object.
The array to hold the bytes read from the socket.
Size of <i>theBytes</i> buffer (in bytes).
The number of seconds to wait for the socket to be ready to read (if
the socket is non-blocking and the read would block). A value of 0
says not to wait, just to return 0 if there's no data to read. A value of
-1 says to wait forever.

Return Value

Returns the number of bytes read from the socket. A negative return value indicates an error. Zero means that there was no data to read on a non-blocking socket within the timeout period.

Description

This function reads some bytes to an instance of GsSocket. The GsSocket must already be connected such that it can perform reads.

If the socket is non-blocking and no data is available to be read, *millisecondsToWait* specifies the maximum time to wait for data to arrive on the socket. -1 means wait forever and 0 means do not wait.

This function may only be called from the linkable GCI interface (that is, from a gem). It is not available from the RPC GCI.

GemStone Systems, Inc.

April 2008

GemBuilder C Functions — A Reference Guide

See Also

GciGsSocketWrite, page 196

GemStone Systems, Inc.

GciGsSocketWrite

Write some bytes to an instance of GsSocket.

Syntax

<pre>long GciGsSocketWrite(socketOop, theBytes, numBytes)</pre>	
ОорТуре	socketOop;
const ByteType	theBytes[];
ArraySizeType	numBytes;

Input Arguments

socketOop	The OOP of the GsSocket object.
theBytes	The array of bytes to be written.
numBytes	The number of bytes to write.

Return Value

Returns the number of bytes written to the socket. A negative return value indicates an error.

Description

This function writes some bytes to an instance of GsSocket. The GsSocket must already be connected such that it can accept writes.

This function may only be called from the linkable GCI interface (that is, from a Gem). It is not available from the RPC GCI.

See Also

GciGsSocketRead, page 194

196

GemStone Systems, Inc.

GciHandleError

Check the previous GemBuilder call for an error.

Syntax

BoolType GciHandleError(*errorReport*) GciErrSType * *errorReport*

Result Arguments

errorReport Pointer to a GemBuilder error report structure.

Return Value

This function returns a boolean. TRUE indicates that an error occurred, in which case *errorReport* contains the latest error information. FALSE indicates that no error occurred, in which case the contents of *errorReport* are undefined.

Description

Your application program can call **GciHandleError** to determine whether the previous GemBuilder function call resulted in an error. If an error has occurred, this function provides information about the error and about the state of the GemStone system.

For linkable GemBuilder applications, the combination of **GciHandleError** and **GciPushErrorHandler** offer performance gains over **GciErr** and **GciPushErrorHandler**. This function must be called (rather than **GciErr**) if **GciPushErrorHandler** has been used to register a jump buffer. If **GciPushErrorHandler** is used but you do not call **GciHandleError** to service the longjmp, as shown in the example, unpredictable results will occur.

April 2008

GemStone Systems, Inc.

Example

```
void main()
{
      /* Intervening code goes here, in place of this comment */
      GCI_SIG_JMP_BUF_TYPE jumpBuf1;
      GciErrSType
                            theGciError;
      /* Intervening code goes here, in place of this comment */
      if (!GciInit()) exit; /* add code here to back out gracefully
*/
      if (GCI_SETJMP(jumpBuf1)) {
            if ( GciHandleError(&theGciError) )
                  /* <== do FIRST THING after GCI LONGJMP */
                  /* code here for user's own analysis of the error
*/
            else
                  printf("No error found by error handler\n");
                  /* or take some other action you prefer */
      }
      GciPushErrHandler(jumpBuf1);
      /* Intervening code goes here, in place of this comment */
      GciSetNet(...);
      GciLogin(...);
      /* Intervening code goes here, in place of this comment */
      GciLogout(...);
}
```

See Also

GciPushErrHandler, page 316

198

GemStone Systems, Inc.

GciHardBreak

Interrupt GemStone and abort the current transaction.

Syntax

void GciHardBreak()

Description

GciHardBreak sends a hard break to the current user session (set by the last **GciLogin** or **GciSetSessionId**), which interrupts Smalltalk execution.

All GemBuilder functions can recognize a hard break, so the users of your application can terminate Smalltalk execution. For example, if your application sends a message to an object (via **GciSendMsg** or **GciPerform**), and for some reason the invoked Smalltalk method enters an infinite loop, the user can interrupt the application.

In order for GemBuilder functions in your program to recognize interrupts, your program will need an interrupt routine that can call the functions **GciSoftBreak** and **GciHardBreak**. Since GemBuilder does not relinquish control to an application until it has finished its processing, soft and hard breaks must be initiated from an interrupt service routine.

If GemStone is executing when it receives the break, it replies with the error message RT_ERR_HARD_BREAK. Otherwise, it ignores the break.

If GemStone is executing any of the following methods of class Repository, then a hard break terminates the entire session, not just Smalltalk execution:

```
fullBackupTo:
restoreFromBackup(s):
markForCollection
objectAudit
auditWithLimit:
repairWithLimit:
pagesWithPercentFree
```

See Also

GciSoftBreak, page 351

GemStone Systems, Inc.

GciHiddenSetIncludesOop

Determines whether the given OOP is present in the specified hidden set.

Syntax

BoolType GciHidden	nSetIncludesOop(<i>theOop</i> , <i>hiddenSetId</i>)
oopType	theOop;
long	hiddenSetId;

Input Arguments

theOop	The OOP to search for.
hiddenSetId	The index to the hidden set to search.

Return Value

True if the OOP was found; false otherwise.

Description

The Gem holds objects in a number of sets ordinarily hidden from the user. **GciHiddenSetIncludesOop** allows you to pass in an index to a specified hidden set to determine if the set includes an specific object. Indexes to the hidden sets are provided in Table 5.12 below.

Index	Hidden Set	Index	Hidden Set
1	ExportedObjs	21	PlaceHolderObjs
2	NoRollbackObjs	22	GciDirtyObjs
3	NotConnectedObjs	23	NscsWithNewIdxs
4	NewPomObjs	24	NewObjsWithDepTags
5	DeadObjs	25	NotifySet
6	ClusteredOops	26	Reserved1
7	RcReadSet	27	Reserved2

Table 5.12 Hidden Set Indexes

200

GemStone Systems, Inc.

Index	Hidden Set	Index	Hidden Set
8	ReadSet	28	Reserved3
9	WriteSet	29	CommitReleaseLocksSet
10	SaveReadSetUnion	30	CommitOrAbortReleaseLocksSet
11	SaveWriteSetUnion	31	ObjsCreated
12	SaveWrittenObjs	32	ObjsDisposed
13	ReadWriteConflicts	33	NewSymbolSet
14	WriteReadConflicts	34	GcCandidates
15	WriteWriteconflicts	35	ObjsWithWeakRefs
16	ReadExclLockConflicts	36	WriteLockWriteSubset
17	WriteReadLockConflicts	37	NewDataPages
18	WriteWriteLockConflicts	38	StrongReadSet
19	RefPomObjs	39	PureExportSet
20	AllocatedGciOops	40	TrackedObjects

Table 5.12 Hidden Set Indexes (Continued)

Example

```
OopType ExportSetContainsOop(OopType anOop)
{
    BoolType result;
    result = GciHiddenSetIncludesOop(anOop, 1 /* export set */);
    if (result)
        return OOP_TRUE;
    else
        return OOP_FALSE;
}
```

GemStone Systems, Inc.

Gcilnit

Initialize GemBuilder.

Syntax

BoolType GciInit()

Return Value

The function **GciInit** returns TRUE or FALSE to indicate successful or unsuccessful initialization of GemBuilder.

Description

The **GciInit** function initializes GemBuilder. Among other things, it establishes the default GemStone login parameters.

If your C application program is linkable, you may wish to call the **GciInitAppName** function, which you must do before you call **GciInit**. After **GciInitAppName**, you *must* call **GciInit** before calling any other GemBuilder functions. Otherwise, GemBuilder behavior will be unpredictable.

When GemBuilder is initialized on UNIX and Linux platforms, it establishes its own handler for SIGIO interrupts. See "Interrupt Handling in Your GemBuilder Application" on page 27 for information on **GciInit**'s handling of interrupts and pointers on making GemBuilder, application, and third-party handlers work together,

See Also

GciInitAppName, page 203

202

GemStone Systems, Inc.

GcilnitAppName

Override the default application configuration file name.

Syntax

void GciInitAppName(*applicationName*, *logWarnings*) const char * *applicationName*; BoolType *logWarnings*;

Input Arguments

applicationName	The application's name, as a character string.
logWarnings	If TRUE, causes the configuration file parser to print any warnings
	to standard output at executable startup.

Description

The **GciInitAppName** function affects only linkable applications. It has no effect on RPC applications. If you do not call this function *before* you call **GciInit**, it will have no effect.

A linkable GemBuilder application reads a configuration file called *applicationName*.conf when **GciInit** is called. This file can alter the behavior of the underlying GemStone session. For complete information, please see the *System Administration Guide for GemStone/S*.

A linkable GemBuilder application uses defaults until it calls this function (if it does) and reads the configuration file (which it always does). For linkable GemBuilder applications, the default application name is *gci*, so the default executable configuration file is gci.conf. The *applicationName* argument overrides the default application name with one of your choice, which causes your linkable GemBuilder application to read its own executable configuration file.

The *logWarnings* argument determines whether or not warnings that are generated while reading the configuration file are written to standard output. If your application does not call **GciInitAppName**, the default log warnings setting is FALSE. The *logWarnings* argument resets the default for your application, which is used in the absence of a LOG_WARNINGS entry in the configuration file, or until that entry is read.

April 2008

GemStone Systems, Inc.

GciInstMethodForClass

Compile an instance method for a class.

Syntax

void GciInstMethodForClass(source, oclass, category, symbolList)

OopType	source;
ОорТуре	oclass;
ОорТуре	category;
OopType	symbolList;

Input Arguments

source oclass category	The OOP of a Smalltalk string to be compiled as an instance method. The OOP of the class with which the method is to be associated. The OOP of a Smalltalk string which contains the name of the category to which the method is added. If the category is nil
	(OOP_NIL), the compiler will add this method to the category "as yet unclassified".
symbolList	The OOP of a GemStone symbol list (that is, an Array of instances of SymbolListDictionary). Smalltalk resolves symbolic references in source code using symbols that are available from <i>symbolList</i> . A value of OOP_NIL means to use the default symbol list for the current GemStone session (that is, System myUserProfile symbolList).

Description

This function compiles an instance method for the given class.

In addition, the Smalltalk virtual machine optimizes a small number of selectors. You may not compile any methods with any of those selectors. See the *GemStone Programming Guide* for a list of the optimized selectors.

To remove a class method, use GciExecuteStr instead.

204

GemStone Systems, Inc.

Example

```
OopType oClass;
OopType oCateg;
OopType oClassMeth;
/* Intervening code goes here, in place of this comment */
oCateg = GciNewOop(OOP_CLASS_STRING);
GciStoreBytes(oCateg, lL, category, strlen(category));
oInstMeth = GciNewOop(OOP_CLASS_STRING);
GciStoreBytes(oInstMeth, lL, methodText, strlen(methodText));
GciInstMethodForClass(oInstMeth, oClass, oCateg, OOP_NIL);
```

See Also

GciClassMethodForClass, page 106

GemStone Systems, Inc.

GciInstallUserAction

Associate a C function with a Smalltalk user action.

Syntax

void GciInstallUserAction(userAction)
 GciUserActionSType * userAction;

Input Arguments

userAction A pointer to a C structure that describes the user-written C function.

Description

This function associates a user action name (declared in Smalltalk) with a user-written C function. Your application must call **GciInstallUserAction** before beginning any GemStone sessions with **GciLogin**. This function is typically called from **GciUserActionInit**. For more information, see Chapter 3, "Writing C Functions To Be Called from GemStone."

See Also

"The User Action Information Structure" on page 81 GciUserActionShutdown, page 409

206

GemStone Systems, Inc.

GcilnUserAction

Determine whether or not the current process is executing a user action.

Syntax

BoolType GciInUserAction()

Return Value

This function returns TRUE if it is called from within a user action, and FALSE otherwise.

Description

This function is intended for use within interrupt handlers. It can be called any time after **GciInit**.

GciInUserAction returns FALSE if the process is currently executing within a GemBuilder call that was made from a user action. It considers the highest (most recent) call context only.

See Also

GciCallInProgress, page 97

GemStone Systems, Inc.

GcilsKindOf

Determine whether or not an object is some kind of a given class or class history.

Syntax

BoolType GciIsKind	Of(anObj, givenClass)
OopType	anObj;
OopType	givenClass;

Input Arguments

anObj	The object whose kind is to be checked.
givenClass	A class or class history to compare with the object's kind.

Return Value

GciIsKindOf returns TRUE when the class of *anObj* or any of its superclasses is in the class history of *givenClass*. It returns FALSE otherwise.

Description

GciIsKindOf performs structural access that is equivalent to the isKindOf: method of the Smalltalk class Object. It compares *anObj*'s class and superclasses to see if any of them are in a given class history. When *givenClass* is simply a class (which is typical), **GciIsKindOf** uses *givenClass*'s class history. When *givenClass* is itself a class history, **GciIsKindOf** uses *givenClass* directly.

Since **GciIsKindOf** does consider class histories, it *can* help to support schema modification by simplifying checks on the relationship of types when they can change over time. To accomplish a similar operation without seeing the effects of class histories, use the **GciIsKindOfClass** function.

See Also

GcilsKindOfClass, page 209 GcilsSubclassOf, page 212 GcilsSubclassOfClass, page 213

GemStone Systems, Inc.

April 2008

GcilsKindOfClass

Determine whether or not an object is some kind of a given class.

Syntax

BoolType GciIsKindOfClass(*anObj*, *givenClass*) OopType *anObj*; OopType *givenClass*;

Input Arguments

anObj	The object whose kind is to be checked.
givenClass	A class to compare with the object's kind.

Return Value

GciIsKindOfClass returns TRUE when the class of *anObj* or any of its superclasses is *givenClass*. It returns FALSE otherwise.

Description

GciIsKindOfClass performs structural access that is equivalent to the *isKindOf*: method of the Smalltalk class Object. It compares *anObj*'s class and superclasses to see if any of them are the *givenClass*.

Since **GciIsKindOfClass** does *not* consider class histories, it *cannot* help to support schema modification. To accomplish a similar operation when the relationship of types can change over time, use the **GciIsKindOf** function.

See Also

GcilsKindOf, page 208 GcilsSubclassOf, page 212 GcilsSubclassOfClass, page 213

April 2008

GemStone Systems, Inc.

GcilsRemote

Determine whether the application is running linked or remotely.

Syntax

BoolType GciIsRemote()

Return Value

Returns TRUE if this application is running with GciRpc (the remote procedure call version of GemBuilder). Returns FALSE if this application is running with GciLnk (that is, if GemBuilder is linked with your GemStone session).

Description

This function reports whether the current application is using the GciRpc (remote procedure call) or GciLnk (linkable) version of GemBuilder.

210

GemStone Systems, Inc.

GCI_IS_REPORT_CLAMPED

(MACRO) Determine whether or not an object was clamped during traversal.

Syntax

GCI_IS_REPORT_CLAMPED(theObjectReport)

Input Arguments

theObjectReport A pointer to an object report (assumed to be type GciObjRepSType*).

Result Value

A C Boolean value. The return value is TRUE if *theObjectReport* represents an object that was clamped during object traversal, and FALSE otherwise.

Description

This macro checks *theObjectReport* to see if it represents an object that was clamped during object traversal.

See Also

GciClampedTraverseObjs, page 104

GemStone Systems, Inc.

GcilsSubclassOf

Determine whether or not a class is a subclass of a given class or class history.

Syntax

BoolType GciIsSubc	lassOf(aClass, givenClass)
OopType	aClass;
OopType	givenClass;

Input Arguments

aClass	The class that is to be checked.
givenClass	A class or class history to compare with the first class.

Return Value

GciIsSubclassOf returns TRUE when *aClass* or any of its superclasses is in the class history of *givenClass*. It returns FALSE otherwise.

Description

GciIsSubclassOf performs structural access that is equivalent to the isSubclassOf: method of the Smalltalk class Behavior. It compares *aClass* and *aClass*'s superclasses to see if any of them are in a given class history. When *givenClass* is simply a class (which is typical), **GciIsSubclassOf** uses *givenClass*'s class history. When *givenClass* is itself a class history, **GciIsSubclassOf** uses *givenClass* directly.

Since **GciIsSubclassOf** does consider class histories, it *can* help to support schema modification by simplifying checks on the relationship of types when they can change over time. To accomplish a similar operation without seeing the effects of class histories, use the **GciIsSubclassOfClass** function.

See Also

212

GcilsKindOf, page 208 GcilsKindOfClass, page 209 GcilsSubclassOfClass, page 213

GemStone Systems, Inc.

GcilsSubclassOfClass

Determine whether or not a class is a subclass of a given class.

Syntax

BoolType GciIsSubclassOf(*aClass, givenClass*) OopType *aClass;* OopType *givenClass;*

Input Arguments

aClass	The class that is to be checked.
givenClass	A class to compare with the first class.

Return Value

GciIsSubclassOf returns TRUE when *aClass* or any of its superclasses is *givenClass*. It returns FALSE otherwise.

Description

GciIsSubclassOfClass performs structural access that is equivalent to the isSubclassOf: method of the Smalltalk class Behavior. It compares *aClass* and *aClass*'s superclasses to see if any of them are the *givenClass*.

Since **GciIsSubclassOfClass** does *not* consider class histories, it *cannot* help to support schema modification. To accomplish a similar operation when the relationship of types can change over time, use the **GciIsSubclassOf** function.

See Also

GcilsKindOf, page 208 GcilsKindOfClass, page 209 GcilsSubclassOf, page 212

April 2008

GemStone Systems, Inc.

GcilvNameToldx

Fetch the index of an instance variable name.

Syntax

int GciIvNameToIdx	(oclass, instVarName)
OopType	oclass;
const char	<pre>instVarName[];</pre>

Input Arguments

oclass	The OOP of the class from which to obtain information about	
	instance variables.	
instVarName	The instance variable name to search for.	

Return Value

Returns the index of *instVarName* into the array of named instance variables for the specified class. Returns 0 if the name is not found or if an error is encountered.

Description

This function searches the array of instance variable names for the specified class (including those inherited from superclasses), and returns the index of the specified instance variable name. This index could then be used as the *atIndex* parameter in the **GciFetchNamedOop** or **GciStoreNamedOop** function call.

Example

int vInd;

vInd = GcilvNameToIdx(OOP_CLASS_USER_PROFILE, "password");

214

GemStone Systems, Inc.

See Also

GciClassNamedSize, page 108 GciFetchNamedOop, page 157 GciFetchNamedOops, page 159 GciStoreNamedOop, page 364 GciStoreNamedOops, page 366

GemStone Systems, Inc.

GciLoadUserActionLibrary

Load an application user action library.

Syntax

BoolType GciLoadUserActionLibrary(uaLibraryName, mustExist, libHandlePtr, infoBuf[],

	infoBufSize)
const char *	uaLibraryName[];
BoolType	mustExist;
void **	libHandlePtr;
char	infoBuf[];
ArraySizeType	infoBufSize;

Input Arguments

uaLibraryName	The name and location of the user action library file (a null-
	terminated string).
mustExist	A flag to make the library required or optional.
libHandlePtr	A variable to store the status of the loading operation.
infoBuf	A buffer to store the name of the user action library or an error
	message.
infoBufSize	The size of <i>infoBuf</i> .
infoBufSize	The size of <i>infoBuf</i> .

Return Value

A C Boolean value. If an error occurs, the return value is FALSE, and the error message is stored in *infoBuf*, unless *infoBuf* is NULL. Otherwise, the return value is TRUE, and the name of the user action library is stored in *infoBuf*.

Description

This function loads a user action shared library at run time. If *uaLibraryName* does not contain a path, then a standard user action library search is done. The proper prefix and suffix for the current platform are added to the basename if necessary. For more information, see Chapter 3, "Writing C Functions To Be Called from GemStone."

If a library is loaded, *libHandlePtr* is set to a value that represents the loaded library, if *libHandlePtr* is not NULL. If *mustExist* is TRUE, then an error is generated if the library can

GemStone Systems, Inc.

not be found. If *mustExist* is FALSE, then the library does not need to exist. In this case, TRUE is returned and *libHandlePtr* is NULL if the library does not exist and non-NULL if it exists.

See Also

GciInstallUserAction, page 206 GciInUserAction, page 207 GciUserActionShutdown, page 409

GemStone Systems, Inc.

GciLogin

Start a user session.

Syntax

<pre>void GciLogin(gemstoneUsername, gemstonePassword)</pre>	
const char	gemstoneUsername[];
const char	gemstonePassword[];

Input Arguments

gemstoneUsername	The user's GemStone user name (a null-terminated string).
gemstonePassword	The user's GemStone password (a null-terminated string).

Description

The GemStone system is much like a time-shared computer system in that the user must log in before any work may be performed. This function creates a user session and its corresponding transaction workspace.

This function uses the current network parameters (as specified by **GciSetNet**) to establish the user's GemStone session.

218

GemStone Systems, Inc.

Example

```
char * StoneName;
char * HostUserId;
char * HostPassword;
char * GemService;
char * gsUserName;
char * gsPassword;
StoneName
             = "!tcp@alf!gemserver41";
HostUserId = "newtoni";
HostPassword = "gravity";
GemService = "!tcp@lichen!gemnetobject";
gsUserName = "isaac newton";
gsPassword = "pomme";
if (!GciInit()) exit; /* required before first GemBuilder login */
GciSetNet(StoneName, HostUserId, HostPassword, GemService);
GciLogin(gsUserName, gsPassword);
```

See Also

GciGetSessionId, page 193 GciLogout, page 220 GciSetNet, page 344 GciSetSessionId, page 347

GemStone Systems, Inc.

GciLogout

End the current user session.

Syntax

void GciLogout()

Description

This function terminates the current user session (set by the last **GciLogin** or **GciSetSessionId**), and allows GemStone to release all uncommitted objects created by the application program in the corresponding transaction workspace. The current session ID is reset to GCI_INVALID_SESSION_ID, indicating that the application is no longer logged in. (See "GciGetSessionId" on page 193 for more information.)

See Also

GciGetSessionId, page 193 GciLoadUserActionLibrary, page 216 GciSetSessionId, page 347

220

GemStone Systems, Inc.

GCI_LONG_IS_SMALL_INT

(MACRO) Determine whether or not a long can be translated into a SmallInteger.

Syntax

GCI_LONG_IS_SMALL_INT(aLong)

Input Arguments

aLong

The C long value to be translated into an object. The C long must be in the range of the GemStone SmallInteger class (-2^{30} to 2^{30} - 1 inclusive).

Result Value

A C Boolean value. The return value is TRUE if *aLong* can be represented as a small integer, and FALSE otherwise.

Description

This macro tests a long to see if *aLong* is representable as a SmallInteger.

See Also

GCI_OOP_IS_BOOL, page 279 GCI_OOP_IS_SMALL_INT, page 280 GCI_OOP_IS_SPECIAL, page 281

GemStone Systems, Inc.

GciLongToOop

Find a GemStone object that corresponds to a C long integer.

Syntax

OopType GciLongToOop(*aLong*) long *aLong*;

Input Arguments

aLong The C long integer to be translated into an object.

Return Value

The **GciLongToOop** function returns the OOP of a GemStone object whose value is equivalent to the C long integer value of *aLong*.

Description

The **GciLongToOop** function translates the C long integer value *aLong* into a GemStone object that has the same value.

If the value is in the range -1073741824 .. 1073741823, the resulting object is a SmallInteger. If the value is in the range -2147483648 .. -1073741825, the resulting object is a LargeNegativeInteger. If the value is in the range 1073741824 .. 2147483647, the resulting object is a LargePositiveInteger.

Example

OopType theZipCodeOop;

```
printf("Zip Code = ");
fflush(stdout);
getString(zip, MAXLEN);
theZipCodeOop = GciLongToOop(atol(zip));
```

GemStone Systems, Inc.

April 2008

See Also

GCI_LONG_TO_OOP, page 224 GciOopToLong, page 290 GCI_OOP_TO_LONG, page 292 GciUnsignedLongToOop, page 407

GemStone Systems, Inc.

GCI_LONG_TO_OOP

(MACRO) Find a GemStone object that corresponds to a C long integer.

Syntax

OopType GCI_LONG_TO_OOP(aLong)

Input Arguments

aLong The C long integer to be translated into an object.

Result Value

The **GCI_LONG_TO_OOP** macro returns the OOP of a GemStone object whose value is equivalent to the C long integer value of *aLong*.

Description

The **GCI_LONG_TO_OOP** macro translates the C long integer value *aLong* into a GemStone object that has the same value.

If the value is in the range -1073741824 .. 1073741823, the resulting object is a SmallInteger. If the value is in the range -2147483648 .. -1073741825, the resulting object is a LargeNegativeInteger. If the value is in the range 1073741824 .. 2147483647, the resulting object is a LargePositiveInteger.

Example

OopType theZipCodeOop;

```
printf("Zip Code = ");
fflush(stdout);
getString(zip, MAXLEN);
theZipCodeOop = GCI_LONG_TO_OOP(atol(zip));
```

GemStone Systems, Inc.

April 2008

See Also

GciLongToOop, page 222 GciOopToLong, page 290 GCI_OOP_TO_LONG, page 292 GciUnsignedLongToOop, page 407

GemStone Systems, Inc.

GciMoreTraversal

Continue object traversal, reusing a given buffer.

Syntax

BoolType GciMoreTrav	versal(<i>travBuff</i> , <i>travBuffSize</i>)
ByteType	travBuff[];
ArraySizeType	travBuffSize;

Input Arguments

travBuffSize The number of bytes allocated to the traversal buffer.

Result Arguments

travBuff A buffer in which the results of the traversal will be placed.

Return Value

Returns FALSE if the traversal is not yet completed, but further traversal would cause the *travBuffSize* to be exceeded. If the *travBuffSize* is reached before the traversal is complete, you can continue to call **GciMoreTraversal** to proceed from the point where *travBuffSize* was exceeded.

Returns TRUE if there are no more objects to be returned by subsequent calls to **GciMoreTraversal**.

Description

When the amount of information obtained in a traversal exceeds the amount of memory available to the buffer (as specified with *travBuffSize*), your application can call **GciMoreTraversal** repeatedly to break the traversal into manageable amounts of information. The information returned by this function begins with the object report

226

GemStone Systems, Inc.

following where the previous unfinished traversal left off. The level value is retained from the initial **GciTraverseObjs** call.

NOTE

This function is most useful with applications that are linked with GciRpc (the "remote procedure call" version of GemBuilder). If your application will be linked with GciLnk (the "linkable" GemBuilder), you'll usually achieve best performance by using the simple **GciFetch**... and **GciStore**... functions rather than object traversal. For more information, see "GciRpc and GciLnk" on page 35.

Generally speaking, an application can continue to call **GciMoreTraversal** until it has obtained all requested information.

Naturally, GemStone will not continue an incomplete traversal if there is any chance that changes to the database in the intervening period might have invalidated the previous report or changed the connectivity of the objects in the path of the traversal. Specifically, GemStone will refuse to continue a traversal if, in the interval before attempting to continue, you:

- Modify the objects in the database directly by calling any of the **GciStore**... or **GciAdd**... functions;
- Call one of the Smalltalk message-sending functions **GciSendMsg**, **GciPerform**, **GciContinue**, or any of the **GciExecute**... functions.
- Abort your transaction, thus invalidating any subsequent information from that traversal.

Any attempt to call **GciMoreTraversal** after one of these events will generate an error.

Note that this holds true across multiple GemBuilder applications sharing the same GemStone session. Suppose, for example, that you were holding on to an incomplete traversal buffer and the user moved from the current application to another, did some work that required executing Smalltalk code, and then returned to the original application. You would be unable to continue the interrupted traversal.

If you attempt to call **GciMoreTraversal** when no traversal is underway, this function will generate the error GCI_ERR_TRAV_COMPLETED.

During the entire sequence of **GciTraverseObjs** and **GciMoreTraversal** calls that constitute a traversal, any single object report will be returned exactly once. Regardless of the connectivity of objects in the GemStone database, only one report will be generated for any non-special object.

The section "Organization of the Traversal Buffer" on page 398 describes the organization of traversal buffers in detail.

GciMoreTraversal provides automatic byte swizzling for binary floats.

April 2008

GemStone Systems, Inc.

Example

BoolType atEnd; more = GciTraverseObjs(oopList, numOops, buff1, maxSz, level); /* insert code here that uses GciFindObjRep to search the buffer for desired information */ while (!atEnd) { /* and you want more information */ atEnd = GciMoreTraversal(buff2, maxSz); /* Intervening code goes here, in place of this comment */ }

See Also

GCI_ALIGN, page 91 GciFindObjRep, page 186 GciNbMoreTraversal, page 247 GciNbTraverseObjs, page 260 GciObjRepSize, page 277 GciTraverseObjs, page 397

228

GemStone Systems, Inc.

GciNbAbort

Abort the current transaction (nonblocking).

Syntax

void GciNbAbort()

Description

The **GciNbAbort** function is equivalent in effect to **GciAbort**. However, **GciNbAbort** permits the application to proceed with non-GemStone tasks while the transaction is aborted, and **GciAbort** does not.

See Also

GciAbort, page 84 GciCheckAuth, page 98 GciCommit, page 115 GciNbCommit, page 234

GemStone Systems, Inc.

GciNbBegin

Begin a new transaction (nonblocking).

Syntax

void GciNbBegin()

Description

The **GciNbBegin** function is equivalent in effect to **GciBegin**. However, **GciNbBegin** permits the application to proceed with non-GemStone tasks while a new transaction is started, and **GciBegin** does not.

See Also

GciAbort, page 84 GciBegin, page 95 GciExecuteStr, page 141 GciNbAbort, page 229 GciNbExecuteStr, page 241

230

GemStone Systems, Inc.

GciNbClampedTrav

Traverse an array of objects, subject to clamps (nonblocking).

Syntax

<pre>void GciNbClampedTrav(theOops, numOops, travBuff, level)</pre>		
const OopType *	theOops;	
ArraySizeType	numOops;	
struct *	travArgs;	

Input Arguments

theOops	An array of OOPs representing the objects to traverse.
numÖops	The number of elements in <i>theOops</i> .
travArgs	Pointer to a GciClampedTravArgsSType structure. See
-	GciClampedTrav for documentation on the fields in <i>travArgs</i> .

Result Arguments

travArgs

Pointer to a **GciClampedTravArgsSType** structure containing the result argument field *travBuff*.

Return Value

The **GciNbClampedTrav** function, unlike **GciClampedTrav**, does not have a return value. However, when the traversal operation is complete, you can access a value identical in meaning to the return value of **GciClampedTrav** by using the argument to **GciNbEnd**.

Description

The **GciNbClampedTrav** function is equivalent in effect to **GciClampedTrav**. However, **GciClampedTrav** permits the application to proceed with non-GemStone tasks while a traversal is carried out, and **GciClampedTrav** does not.

See Also

GciClampedTrav, page 101

April 2008

GemStone Systems, Inc.

GciNbClampedTraverseObjs

Traverse an array of objects, subject to clamps (nonblocking).

Syntax

void GciNbClampedTraverseObjs(clampSpec, theOops, numOops, travBuff, level)

OopType	clampSpec;
const OopType	theOops[];
ArraySizeType	numOops;
ByteType	travBuff[];
long	level;

Input Arguments

clampSpec	The OOP of the Smalltalk ClampSpecification to be used. Refer to image comments for a description of ClampSpecification.
theOops	An array of OOPs representing the objects to traverse.
numÕops	The number of elements in <i>theOops</i> .
level	Maximum traversal depth. When the level is 1, an object report is written to the traversal buffer for each element in <i>theOops</i> . When level is 2, an object report is also obtained for the instance variables of each level-1 object. When level is 0, the number of levels in the traversal is not restricted.

Result Arguments

travBuff The buffer for the results of the traversal. The first element placed in the buffer is the *actualBufferSize*, a long integer that indicates how many bytes were actually stored in the buffer by this function. The remainder of the traversal buffer consists of a series of object reports, each of which is of type GciObjRepSType. You can use the macro GCI_IS_REPORT_CLAMPED to find out if a given object report represents a clamped object. If the report array would be empty, a single object report is created for the object nil.

232

GemStone Systems, Inc.

Return Value

The **GciNbClampedTraverseObjs** function, unlike **GciClampedTraverseObjs**, does not have a return value. However, when the traversal operation is complete, you can access a value identical in meaning to the return value of **GciClampedTraverseObjs** by using the argument to **GciNbEnd**.

Description

The **GciNbClampedTraverseObjs** function is equivalent in effect to **GciClampedTraverseObjs**. However, **GciNbClampedTraverseObjs** permits the application to proceed with non-GemStone tasks while the traversal is completed, and **GciClampedTraverseObjs** does not.

GciNbClampedTraverseObjs provides automatic byte swizzling for binary floats.

GCI clamped traversal functions are intended primarily for GemStone internal use.

See Also

GciClampedTraverseObjs, page 104 GCI_IS_REPORT_CLAMPED, page 211 GciNbTraverseObjs, page 260 GciTraverseObjs, page 397

GemStone Systems, Inc.

GciNbCommit

Write the current transaction to the database (nonblocking).

Syntax

void GciNbCommit()

Return Value

The **GciNbCommit** function, unlike **GciCommit**, does not have a return value. However, when the commit operation is complete, you can access a value identical in meaning to the return value of **GciCommit** by using the argument to **GciNbEnd**.

Description

The **GciNbCommit** function is equivalent in effect to **GciCommit**. However, **GciNbCommit** permits the application to proceed with non-GemStone tasks while the transaction is committed, and **GciCommit** does not.

See Also

GciAbort, page 84 GciCheckAuth, page 98 GciCommit, page 115 GciNbAbort, page 229

234

GemStone Systems, Inc.

GciNbContinue

Continue code execution in GemStone after an error (nonblocking).

Syntax

void GciNbContinue(*process*) OopType *process*;

Input Arguments

process

The OOP of a Process object (obtained as the value of the *context* field of an error report returned by **GciErr**).

Return Value

The **GciNbContinue** function, unlike **GciContinue**, does not have a return value. However, when the continued operation is complete, you can access a value identical in meaning to the return value of **GciContinue** by using the argument to **GciNbEnd**.

Description

The **GciNbContinue** function is equivalent in effect to **GciContinue**. However, **GciNbContinue** permits the application to proceed with non-GemStone tasks while the operation continues, and **GciContinue** does not.

See Also

GciClearStack, page 109 GciContinue, page 116 GciErr, page 135 GciExecute, page 137 GciNbExecute, page 239 GciSendMsg, page 339

April 2008

GemStone Systems, Inc.

GciNbContinueWith

Continue code execution in GemStone after an error (nonblocking).

Syntax

<pre>void GciNbContinueWith (process, replaceTopOfStack, flags, error)</pre>		
ОорТуре	process;	
ОорТуре	replaceTopOfStack;	
long	flags;	
GciErrSType *	error;	

Input Arguments

The OOP of a Process object (obtained as the value of the context field
of an error report returned by GciErr).
If not OOP_ILLEGAL, replace the top of the Smalltalk evaluation
stack with this value before continuing. If OOP_ILLEGAL, the
evaluation stack is not changed.
Flags to disable or permit asynchronous events and debugging in
Smalltalk, as defined for GciPerformNoDebug.
If not NULL, continue with an error. This argument takes
precedence over replaceTopOfStack.

Description

The **GciNbContinueWith** function is equivalent in effect to **GciContinueWith**. However, **GciNbContinueWith** permits the application to proceed with non-GemStone tasks while the operation continues, and **GciContinueWith** does not.

See Also

GciContinue, page 116 GciContinueWith, page 118 GciErr, page 135 GciExecute, page 137 GciNbExecute, page 239 GciPerformNoDebug, page 301

GemStone Systems, Inc.

April 2008

236

GciNbEnd

Test the status of nonblocking call in progress for completion.

Syntax

GciNbProgressEType GciNbEnd(*result*) void ** result;

Input Arguments

result

The address at which **GciNbEnd** should place a pointer to the result of the nonblocking call when it is complete.

Return Value

The **GciNbEnd** function returns an enumerated type. Its value is GCI_RESULT_READY if the outstanding nonblocking call has completed execution and its result is ready, GCI_RESULT_NOT_READY if the call is not complete and there has been no change since the last inquiry, and GCI_RESULT_PROGRESSED if the call is not complete but progress has been made towards its completion.

Description

Once an application calls a nonblocking function, it must call **GciNbEnd** at least once, and must continue to do so until that nonblocking function has completed execution. The intent of the return values is to give the scheduler a hint about whether it is calling **GciNbEnd** too often or not often enough.

Once an operation is complete, the next call to **GciNbEnd** returns GCI_RESULT_READY and a pointer to the results. Subsequent calls return OOP_REMOTE_NIL, until you call a nonblocking function again. It is an error to call **GciNbEnd** before you call any nonblocking functions at all. Use the **GciCallInProgress** function to determine whether or not there is a GemBuilder call currently in progress.

GemStone Systems, Inc.

Example

```
void * myResult;
GciNbExecuteStr("aKeyValueDictionary keys sortAscending: `'");
do {
    yield_to_other_tasks();
} while (GciNbEnd(&myResult) != GCI_RESULT_READY);
return *(OopType *)myResult;
```

See Also

GciCallInProgress, page 97

238

- |

GemStone Systems, Inc.

GciNbExecute

Execute a Smalltalk expression contained in a String object (nonblocking).

Syntax

void GciNbExecute(*source, symbolList*) OopType *source*; OopType *symbolList*;

Input Arguments

source	The OOP of a String containing a sequence of one or more
	statements to be executed.
symbolList	The OOP of a GemStone symbol list (that is, an Array of instances of
•	SymbolListDictionary). The compiler uses the <i>symbolList</i> to resolve
	symbolic references in the code in <i>source</i> . A value of OOP_NIL
	means to use the default symbol list for the current GemStone
	session (that is, System myUserProfile symbolList).

Return Value

The **GciNbExecute** function, unlike **GciExecute**, does not have a return value. However, when the executed operation is complete, you can access a value identical in meaning to the return value of **GciExecute** by using the argument to **GciNbEnd**.

Description

The **GciNbExecute** function is equivalent in effect to **GciExecute**. However, **GciNbExecute** permits the application to proceed with non-GemStone tasks while the Smalltalk expression is executed, and **GciExecute** does not.

See Also

GciContinue, page 116 GciErr, page 135 GciExecute, page 137

April 2008

GemStone Systems, Inc.

GciExecuteFromContext, page 139 GciExecuteStr, page 141 GciExecuteStrFromContext, page 143 GciNbContinue, page 235 GciNbExecuteStr, page 241 GciNbExecuteStrFromContext, page 243 GciSendMsg, page 339

240

GemStone Systems, Inc.

GciNbExecuteStr

Execute a Smalltalk expression contained in a C string (nonblocking).

Syntax

void GciNbExecuteS	Str(source, symbolList)
const char	source[];
OopType	symbolList;

Input Arguments

source	A null-terminated string containing a sequence of one or more
	statements to be executed.
symbolList	The OOP of a GemStone symbol list (that is, an Array of instances of
-	SymbolListDictionary). The compiler uses the <i>symbolList</i> to resolve
	symbolic references in the code in <i>source</i> . A value of OOP_NIL
	means to use the default symbol list for the current GemStone
	session (that is, System myUserProfile symbolList).

Return Value

The **GciNbExecuteStr** function, unlike **GciExecuteStr**, does not have a return value. However, when the executed operation is complete, you can access a value identical in meaning to the return value of **GciExecuteStr** by using the argument to **GciNbEnd**.

Description

The **GciNbExecuteStr** function is equivalent in effect to **GciExecuteStr**. However, **GciNbExecuteStr** permits the application to proceed with non-GemStone tasks while the Smalltalk expression is executed, and **GciExecuteStr** does not.

See Also

GciContinue, page 116 GciErr, page 135 GciExecute, page 137

April 2008

GemStone Systems, Inc.

GciExecuteFromContext, page 139 GciExecuteStr, page 141 GciExecuteStrFromContext, page 143 GciNbContinue, page 235 GciNbExecute, page 239 GciNbExecuteStrFromContext, page 243 GciSendMsg, page 339

242

-

GemStone Systems, Inc.

GciNbExecuteStrFromContext

Execute a Smalltalk expression contained in a C string as if it were a message sent to an object (nonblocking).

Syntax

Input Arguments

source	A null-terminated string containing a sequence of one or more
	statements to be executed.
contextObject	The OOP of any GemStone object.
symbolList	The OOP of a GemStone symbol list (that is, an Array of instances of
U C	SymbolListDictionary). The compiler uses the <i>symbolList</i> to resolve
	symbolic references in the code in <i>source</i> . A value of OOP_NIL
	means to use the default symbol list for the current GemStone
	session (that is, System myUserProfile symbolList).

Return Value

The **GciNbExecuteStrFromContext** function, unlike **GciExecuteStrFromContext**, does not have a return value. However, when the executed operation is complete, you can access a value identical in meaning to the return value of **GciExecuteStrFromContext** by using the argument to **GciNbEnd**.

Description

The **GciNbExecuteStrFromContext** function is equivalent in effect to **GciExecuteStrFromContext**. However, **GciNbExecuteStrFromContext** permits the application to proceed with non-GemStone tasks while the Smalltalk expression is executed, and **GciExecuteStrFromContext** does not.

April 2008

GemStone Systems, Inc.

See Also

GciContinue, page 116 GciErr, page 135 GciExecute, page 137 GciExecuteFromContext, page 139 GciExecuteStr, page 141 GciExecuteStrFromContext, page 143 GciNbContinue, page 235 GciNbExecute, page 239 GciNbExecuteStr, page 241 GciSendMsg, page 339

244

GemStone Systems, Inc.

GciNbExecuteStrTrav

First execute a Smalltalk expression contained in a C string as if it were a message sent to an object, then traverse the result of the execution (nonblocking).

Syntax

BoolType GciExecuteStrTrav(source, contextObject, symbolList, travArgs) const char source[]; OopType contextObject; OopType symbolList; struct * travArgs;

Input Arguments

source	A null-terminated string containing a sequence of one or more statements to be executed.
contextObject	The OOP of any GemStone object. A value of OOP_ILLEGAL means no context.
symbolList	The OOP of a GemStone symbol list (that is, an Array of instances of SymbolDictionary). The compiler uses the <i>symbolList</i> to resolve symbolic references in the code in <i>source</i> . A value of OOP_NIL means to use the default symbol list for the current GemStone session (that is, System myUserProfile <i>symbolList</i>).
travArgs	Pointer to the GciClampedTravArgsSType structure. See the GciExecuteStrTrav function for field definitions.

Return Value

The **GciNbExecuteStrTrav** function, unlike **GciExecuteStrTrav**, does not have a return value. However, when the traversal operation is complete, you can access a value identical in meaning to the return value of **GciExecuteStrTrav** by using the argument to **GciNbEnd**.

Description

The **GciNbExecuteStrTrav** function is equivalent in effect to **GciExecuteStrTrav**. However, **GciNbExecuteStrTrav** permits the application to proceed with non-GemStone tasks while the traversal is completed, and **GciExecuteStrTrav** does not.

April 2008

GemStone Systems, Inc.

See Also

GciExecuteStrTrav, page 145 GciExecuteStr, page 141 GciMoreTraversal, page 226 GciPerformTraverse, page 307

246

- |

GemStone Systems, Inc.

GciNbMoreTraversal

Continue object traversal, reusing a given buffer (nonblocking).

Syntax

void GciNbMoreTraversal(*travBuff, travBuffSize*) ByteType travBuff[]; ArraySizeType travBuffSize;

Input Arguments

travBuffSize The number of bytes allocated to the traversal buffer.

Result Arguments

travBuff A buffer in which the results of the traversal will be placed.

Return Value

The **GciNbMoreTraversal** function, unlike **GciMoreTraversal**, does not have a return value. However, when the traversal operation is complete, you can access a value identical in meaning to the return value of **GciMoreTraversal** by using the argument to **GciNbEnd**.

Description

The **GciNbMoreTraversal** function is equivalent in effect to **GciMoreTraversal**. However, **GciNbMoreTraversal** permits the application to proceed with non-GemStone tasks while the traversal is completed, and **GciMoreTraversal** does not.

GciNbMoreTraversal provides automatic byte swizzling for binary floats.

See Also

GCI_ALIGN, page 91 GciFindObjRep, page 186 GciMoreTraversal, page 226

April 2008

GemStone Systems, Inc.

GciNbTraverseObjs, page 260 GciObjRepSize, page 277 GciTraverseObjs, page 397

248

- |

GemStone Systems, Inc.

GciNbPerform

Send a message to a GemStone object (nonblocking).

Syntax

void GciNbPerform(receiver	, selector, args, numArgs)
ОорТуре	receiver;
const char	selector[];
const OopType	args[];
ArraySizeType	numArgs;

Input Arguments

receiver	The OOP of the receiver of the message.
selector	A string that defines the message selector. For keyword selectors, all
	keywords are concatenated in the string. (For example, at:put:).
args	An array of OOPs. Each element in the array corresponds to an
	argument for the message. If there are no message arguments, use a
	dummy OOP here.
numArgs	The number of arguments to the message. For unary selectors
-	(messages with no arguments), <i>numArgs</i> is zero.

Return Value

The **GciNbPerform** function, unlike **GciPerform**, does not have a return value. However, when the performed operation is complete, you can access a value identical in meaning to the return value of **GciPerform** by using the argument to **GciNbEnd**.

Description

The **GciNbPerform** function is equivalent in effect to **GciPerform**. However, **GciNbPerform** permits the application to proceed with non-GemStone tasks while the message is executed, and **GciPerform** does not.

April 2008

GemStone Systems, Inc.

See Also

GciContinue, page 116 GciErr, page 135 GciExecute, page 137 GciNbContinue, page 235 GciNbExecute, page 239 GciNbPerformNoDebug, page 251 GciPerform, page 299 GciPerformNoDebug, page 301 GciPerformSymDbg, page 303 GciSendMsg, page 339

250

GemStone Systems, Inc.

GciNbPerformNoDebug

Send a message to a GemStone object, and temporarily disable debugging (nonblocking).

Syntax

<pre>void GciNbPerformNoDebug(receiver, selector, args, numArgs)</pre>	
ОорТуре	receiver;
const char	selector[];
const OopType	args[];
ArraySizeType	numArgs;

Input Arguments

receiver	The OOP of the receiver of the message.
selector	A string that defines the message selector. For keyword selectors, all
	keywords are concatenated in the string. (For example, at:put:).
args	An array of OOPs. Each element in the array corresponds to an
-	argument for the message. If there are no message arguments, use a
	dummy OOP here.
numArgs	The number of arguments to the message. For unary selectors
-	(messages with no arguments), <i>numArgs</i> is zero.

Return Value

The **GciNbPerformNoDebug** function, unlike **GciPerformNoDebug**, does not have a return value. However, when the performed operation is complete, you can access a value identical in meaning to the return value of **GciPerformNoDebug** by using the argument to **GciNbEnd**.

Description

The **GciNbPerformNoDebug** function is equivalent in effect to **GciPerformNoDebug**. However, **GciNbPerformNoDebug** permits the application to proceed with non-GemStone tasks while the message is executed, and **GciPerformNoDebug** does not.

GemStone Systems, Inc.

See Also

GciContinue, page 116 GciErr, page 135 GciExecute, page 137 GciNbContinue, page 235 GciNbExecute, page 239 GciNbPerform, page 249 GciPerformNoDebug, page 301 GciPerformSymDbg, page 303 GciSendMsg, page 339

252

GemStone Systems, Inc.

GciNbPerformTrav

First send a message to a GemStone object, then traverse the result of the message (nonblocking).

Syntax

BoolType GciPerformTrav(*receiver*, *selector*, *args*, *numArgs*, *travBuff*, *level*) OopType receiver; const char * selector; const OopType * args; unsigned int numArgs;

travArgs;

Input Arguments

struct *

receiver	The OOP of the receiver of the message.
selector	The OOP of a String object that defines the message selector. For keyword selectors, all keywords are concatenated in the String. (For
	example, at:put:).
args	An array of OOPs. Each element in the array corresponds to an
	argument for the message. If there are no message arguments, use a
	dummy OOP here.
numArgs	The number of arguments to the message. For unary selectors
	(messages with no arguments), <i>numArgs</i> is zero.
travArgs	Pointer to a GciClampedTravArgsSType structure. See the
	GciClampedTrav function for documentation of the fields in
	travArgs.

Result Arguments

The result of the **GciPerformTrav** is the first object in the resulting *travBuffs* field in *travArgs*.

GemStone Systems, Inc.

Return Value

The **GciNbPerformTrav** function, unlike **GciPerformTrav**, does not have a return value. However, when the traversal operation is complete, you can access a value identical in meaning to the return value of **GciPerformTrav** by using the argument to **GciNbEnd**.

Description

The **GciNbPerformTrav** function is equivalent in effect to **GciPerformTrav**. However, **GciNbStoreTrav** permits the application to proceed with non-GemStone tasks while the traversal is done, and **GciPerformTrav** does not.

See Also

GciPerformTrav, page 305 GciPerform, page 299 GciClampedTrav, page 101

254

GemStone Systems, Inc.

GciNbStoreTrav

Store multiple traversal buffer values in objects (nonblocking).

Syntax

Input Arguments

travBuff	A buffer that contains the object reports to be stored. The first element in the buffer is a long integer that indicates how many bytes are stored in the buffer. The remainder of the traversal buffer consists of a series of object reports, each of which is of type GciObjRepSType .
behaviorFlag	A flag specifying whether the values returned by GciStoreTrav should be added to the values in the traversal buffer or should replace the values in the traversal buffer. Flag values, predefined in the gci.ht header file, are GCI_STORE_TRAV_NSC_ADD (add to the traversal buffer) and GCI_STORE_TRAV_NSC_REP (replace traversal buffer contents).

Description

The **GciNbStoreTrav** function is equivalent in effect to **GciStoreTrav**. However, **GciNbStoreTrav** permits the application to proceed with non-GemStone tasks while the traversals are stored, and **GciStoreTrav** does not.

GciNbStoreTrav provides automatic byte swizzling for binary floats.

See Also

GciMoreTraversal, page 226 GciNbMoreTraversal, page 247 GciNbTraverseObjs, page 260 GciNewOopUsingObjRep, page 268

April 2008

GemStone Systems, Inc.

GciStoreTrav, page 378 GciTraverseObjs, page 397

256

- |

GemStone Systems, Inc.

GciNbStoreTravDo

Store multiple traversal buffer values in objects, execute the specified code, and return the resulting object (non-blocking).

Syntax

void GciNbStoreTravDo(args)
GciStoreTravDoArgsSType *STDargs;

Input Arguments

STDargs A GciStoreTravDoArgsSType structure. For details, refer to the discussion of GciStoreTravDo on page 382.

Return Value

Unlike GciStoreTravDo, the GciNbStoreTravDo function does not have a return value. However, when the traversal operation is complete, you can access a value identical in meaning to the return value of GciStoreTravDo by using the argument to GciNbEnd.

Description

The GciNbStoreTravDo function is equivalent in effect to GciStoreTravDo. However, GciNbStoreTravDo permits the application to proceed with non-GemStone tasks while the traversal is done, and GciStoreTravDo does not.

See Also

GciNbClampedTrav, page 231 GciNbEnd, page 237 GciNbStoreTrav, page 255 GciNbStoreTravDoTrav, page 258 GciStoreTravDo, page 382

April 2008

GemStone Systems, Inc.

GciNbStoreTravDoTrav

Combine a GciNbStoreTravDo() call and a GciNbClampedTrav() call into a single function.

Syntax

void GciNbStoreTravDoTrav(args)
GciStoreTravDoArgsSType *STDargs;
GciClampedTravArgsSType *CTargs;

Input Arguments

STDargs	A GciStoreTravDoArgsSType structure. For details, refer to the
	discussion of GciStoreTravDo on page 382.
CTargs	A GciClampedTravArgsSType structure. For details, see the
	discussion of GciNbClampedTrav on page 231.

Result Arguments

CTargs For details, see the discussion of GciNbClampedTrav() on page 231.

Return Value

The **GciNbStoreTravDoTrav** function, unlike **GciStoreTravDoTrav**, does not have a return value. However, when the traversal operation is complete, you can access a value identitcal in meaning to the return value of **GciStoreTravDoTrav** by using the argument to **GciNbEnd**.

Description

This function allows the client to execute behavior on the Gem and return the traversal of the result object in a single network round-trip.

The **GciNbStoreTravDoTrav** function is equivalent in effect to **GciStoreTravDoTrav**. However, **GciNbStoreTravDoTrav** permits the application to proceed with non-GemStone tasks while the traversals are stored, and **GciStoreTravDoTrav** does not.

258

GemStone Systems, Inc.

See Also

GciNbClampedTrav, page 231 GciNbEnd, page 237 GciNbStoreTrav, page 255

GemStone Systems, Inc.

GciNbTraverseObjs

Traverse an array of GemStone objects (nonblocking).

Syntax

void GciNbTraverseObjs(t	heOops, numOops, travBuff, level)
const OopType	theOops[];
ArraySizeType	numOops;
ByteType	travBuff[];
ArraySizeType	travBuffSize;
long	level;

Input Arguments

theOops	An array of OOPs representing the objects to traverse.
numOops	The number of elements in theOops.
level	Maximum traversal depth. When the level is 1, an object report is written to the traversal buffer for each element in theOops. When level is 2, an object report is also obtained for the instance variables of each level-1 object. When level is 0, the number of levels in the traversal is not restricted.

Result Arguments

travBuff A buffer in which the results of the traversal will be placed.

Return Value

The **GciNbTraverseObjs** function, unlike **GciTraverseObjs**, does not have a return value. However, when the traversal operation is complete, you can access a value identical in meaning to the return value of **GciTraverseObjs** by using the argument to **GciNbEnd**.

260

GemStone Systems, Inc.

Description

The **GciNbTraverseObjs** function is equivalent in effect to **GciTraverseObjs**. However, **GciNbTraverseObjs** permits the application to proceed with non-GemStone tasks while the traversal is completed, and **GciTraverseObjs** does not.

GciNbTraverseObjs provides automatic byte swizzling for binary floats.

See Also

GciFindObjRep, page 186 GciMoreTraversal, page 226 GciNbMoreTraversal, page 247 GciNbStoreTrav, page 255 GciNewOopUsingObjRep, page 268 GciObjRepSize, page 277 GciStoreTrav, page 378 GciTraverseObjs, page 397

GemStone Systems, Inc.

GciNewByteObj

Create and initialize a new byte object.

Syntax

OopType GciNewByteO	bj(aClass, value, valueSize)
ОорТуре	aClass;
const ByteType *	value;
ArraySizeType	valueSize;

Input Arguments

aClass	The OOP of the class of which an instance is to be created.
value	Pointer to an array of byte values to be stored in the newly-created
	object.
valueSize	The number of byte values in value.
	-

Return Value

The OOP of the newly created object.

Description

Returns a new instance of *aClass*, of size *valueSize*, and containing a copy of the bytes located at *value*. Equivalent to **GciNewOop** followed by **GciStoreBytes**. *aClass* must be a class whose format is Bytes.

262

GemStone Systems, Inc.

GciNewCharObj

Create and initialize a new character object.

Syntax

OopType GciNewCharObj(*aClass, cString*) OopType *aClass*; const char * *cString*;

Input Arguments

aClass	The OOP of the class of which an instance is to be created. <i>aClass</i>
	must be a class whose format is BYTE.
cString	Pointer to an array of characters to be stored in the newly-created
	object. The terminating ' $\0$ ' character is not stored.

Return Value

The OOP of the newly-created object.

Description

Returns a new instance of *aClass* which has been initialized to contain the bytes of *cString*, excluding the null terminator.

GemStone Systems, Inc.

GciNewDateTime

Create and initialize a new date-time object.

Syntax

OopType GciNewDateTime(*theClass, timeVal*) OopType *theClass;* const GciDateTimeSType **timeVal*;

Input Arguments

theClass	The class of the object to be created. <i>theClass</i> must be
	OOP_CLASS_DATE_TIME or a subclass thereof.
timeVal	The time value to be assigned to the newly-created object.

Return Value

Returns the OOP of the newly-created object. If an error occurs, returns OOP_ILLEGAL.

Description

Creates a new instance of *theClass* having the value that *timeVal* points to.

264

GemStone Systems, Inc.

GciNewOop

Create a new GemStone object.

Syntax

OopType GciNewOop(*oclass*) OopType *oclass*;

Input Arguments

oclass

The OOP of the class of which the new object is an instance. This may be the OOP of a class that you have created, or it may be one of the Smalltalk kernel classes, such as OOP_CLASS_STRING for an object of class String. Appendix A, "Reserved OOPs," lists the C constants that are defined for each of the Smalltalk kernel classes.

Return Value

Returns the OOP of the new object. In case of error, this function returns OOP_NIL.

Description

This function creates a new object of the specified class and returns the object's OOP.

Example

OopType newSym;

newSym = GciNewOop(OOP_CLASS_SYMBOL);

See Also

GciNewOops, page 266 GciNewOopUsingObjRep, page 268 GciReleaseAllOops, page 322 GciReleaseOops, page 323

April 2008

GemStone Systems, Inc.

GciNewOops

Create multiple new GemStone objects.

Syntax

void GciNewOops(numOo	ps, oclass, idxSize, result)
ArraySizeType	numOops;
const OopType	oclass[];
const unsigned long	idxSize[];
OopType	result[];

Input Arguments

numOops	The number of new objects to be created.
oclass	For each new object, the OOP of its class.
idxSize	For each new object, the number of its indexed variables. If the
	specified oclass of an object is not indexable, its <i>idxSize</i> is ignored.

Result Arguments

result

An array of the OOPs of the new objects created with this function.

Return Value

If an error is encountered, this function will stop at the first error and the contents of the *result* array will be undefined.

Description

This function creates multiple objects of the specified classes and sizes, and returns the OOPs of the new objects.

Each OOP in *oclass* may be the OOP of a class that you have created, or it may be one of the Smalltalk kernel classes, such as OOP_CLASS_STRING for an object of class String. If *oclass* contains the OOP of a class with special implementation (such as Boolean), then the corresponding element in *result* is OOP_NIL. Appendix A, "Reserved OOPs," lists the C constants that are defined for each of the Smalltalk kernel classes.

GemStone Systems, Inc.

April 2008

GciNewOops generates an error when either of the following conditions is TRUE for any object:

- idxSize < 0
- (*idxSize* + number_of_named_instance_variables) > maxSmallInt

Example

```
OopType classes[3];
OopType sizes[3];
OopType newObjs[3];
classes[0] = OOP_CLASS_STRING;
classes[1] = OOP_CLASS_IDENTITY_SET;
classes[2] = OOP_CLASS_ARRAY;
sizes[0] = 50;
sizes[1] = 0; /* ignored for NSCs anyway */
sizes[2] = 3;
GciNewOops(3, classes, sizes, newObjs);
```

See Also

GciNewOop, page 265 GciNewOopUsingObjRep, page 268 GciReleaseAllOops, page 322 GciReleaseOops, page 323 GciStoreTrav, page 378

GemStone Systems, Inc.

GciNewOopUsingObjRep

Create a new GemStone object from an existing object report.

Syntax

void GciNewOopUsingObjRep(anObjectReport)
 GciObjRepSType * anObjectReport;

Input Arguments

anObjectReport A pointer to an object report.

Result Arguments

anObjectReport A modified object report that contains the OOP of the new object (*hdr.objId*), the object's segment (*hdr.segment*), the number of named instance variables in the object (*hdr.namedSize*), the updated number of the object's indexed variables (*hdr.idxSize*), and the object's complete size (the sum of its named and unnamed variables, *hdr.objSize*).

Description

This function allows you to submit an object report that creates a GemStone object and specifies the values of its instance variables. You can use this function to define a String, pointer, or NSC object with known OOPs.

The object report consists of two parts: a header (a **GciObjRepHdrSType** structure) followed by a value buffer (an array of values of the object's instance variables). For more information on object reports, see "The Object Report Structure" on page 78.

NOTE:

This function is most useful with applications that are linked with GciRpc (the "remote procedure call" version of GemBuilder). If your application will be linked with GciLnk (the "linkable" GemBuilder), you'll usually achieve best performance by using the simple **GciFetch**... and **GciStore**... functions rather than object traversal. For more information, see "GciRpc and GciLnk" on page 35.

268

GemStone Systems, Inc.

GciNewOopUsingObjRep provides automatic byte swizzling for binary floats.

Error Conditions

In addition to general GemBuilder error conditions, this function generates an error if any of the following conditions exist:

- If (idxSize < 0)
- If (idxSize + namedSize) > maxSmallInt
- If firstOffset > (objSize + 1)
- For pointer objects and NSCs, if valueBuffSize is not divisible by 4
- If the specified oclass is not the OOP of a Smalltalk class object
- If the specified oclass and implementation (objImpl) do not agree
- If *objId* is a binary float, then *startIndex* must be one and *valueBuffSize* must be the actual size for the class of *objId*.

Note that you cannot use this function to create new special objects (instances of SmallInteger, Character, Boolean, or UndefinedObject).

Word Alignment

You must use the macro GCI_ALIGN to ensure that the object report's value buffer begins at a word boundary. For example:

GemStone Systems, Inc.

Example

```
unsigned int buffsize;
int
             i;
char *
             myBytes;
buffsize = (long) GCI_ALIGN(sizeof(GciObjRepSType)) +
        (4 * tsize) + 1000;
myObject = (GciObjRepSType *) malloc(buffsize);
myObject->firstOffset = 1;
myObject->oclass = OOP_CLASS_STRING;
myObject->idxSize = (long)tsize;
myObject->segment = OOP_NIL;
myObject->objImpl = GC_FORMAT_BYTE;
myObject->valueBuffSize = (long)tsize;
myBytes = (char *)GCI_VALUE_BUFF(myObject);/* auto-aligns */
for (i = 0; i < tsize; i += 1) {
myBytes[i] = GCI_CHR_TO_OOP(i % 256);
}
GciNewOopUsingObjRep(myObject);
```

See Also

GciNewOop, page 265 GciReleaseAllOops, page 322 GciReleaseOops, page 323 GciTraverseObjs, page 397

270

GemStone Systems, Inc.

GciNewString

Create a new String object from a C character string.

Syntax

OopType GciNewString(*cString*) const char * *cString*;

Input Arguments

cString Pointer to a character string.

Return Value

The OOP of the newly created object.

Description

Returns a new instance of OOP_CLASS_STRING with the value that *cString* points to.

GemStone Systems, Inc.

GciNewSymbol

Create a new Symbol object from a C character string.

Syntax

OopType GciNewSymbol(*cString*) const char * *cString*;

Input Arguments

cString

Pointer to a character string.

Return Value

The OOP of the newly-created object.

Description

Returns a new instance of OOP_CLASS_SYMBOL with the value that *cString* points to.

272

GemStone Systems, Inc.

GciNscIncludesOop

Determines whether the given OOP is present in the specified unordered collection.

Syntax

BoolType GciNscIncludesOop(*theNsc, theOop*) oopType *theNsc*; oopType *theOop*;

Input Arguments

theNsc	The unordered collection in which to search.
theOop	The OOP to search for.

Return Value

True if the OOP was found; false otherwise.

Description

GciNscIncludesOop searches the specified unordered collection to determine if it includes the specified object. It is equivalent to the GemStone Smalltalk method NonsequenceableCollection >> includesIdentical:.

GemStone Systems, Inc.

Example

```
OopType NscContainsOop(OopType nscOop, OopType anOop)
{
    BoolType result;
    if (!GciIsKindOfClass(nscOop, OOP_CLASS_IDENTITY_BAG) )
        return OOP_NIL; /* error: nscOop is not an NSC */
    result = GciNscIncludesOop(nscOop, anOop);
    if (result)
        return OOP_TRUE;
    else
        return OOP_FALSE;
}
```

See Also

GciAddOopToNsc, page 85 GciAddOopsToNsc, page 86 GciRemoveOopFromNsc, page 325 GciRemoveOopsFromNsc, page 327

274

GemStone Systems, Inc.

GciObjExists

Determine whether or not a GemStone object exists.

Syntax

BoolType GciObjExists(*theObject*) OopType *theObject*;

Input Arguments

theObject The OOP of an object.

Return Value

Returns TRUE if *theObject* exists, FALSE otherwise.

Description

This function tests an OOP to see if the object to which it points is a valid object.

GemStone Systems, Inc.

GciObjInCollection

Determine whether or not a GemStone object is in a Collection.

Syntax

BoolType GciObjInC	Collection(anObj, aCollection)
OopType	anObj;
ОорТуре	aCollection;

Input Arguments

anObj	The OOP of an object for which to check.
aCollection	The OOP of a collection.

Return Value

Returns TRUE if *anObj* exists in *aCollection*, FALSE otherwise.

Description

Searches the specified collection for the specified object. If *aCollection* is an NSC (a kind of Bag or Set), this is a tree lookup. If *aCollection* is a kind of Array or String, this is a sequential scan. This function is equivalent to the Smalltalk method Object>>in:.

276

GemStone Systems, Inc.

GciObjRepSize

Find the number of bytes in an object report.

Syntax

Input Arguments

anObjectReport A pointer to an object report returned by **GciFindObjRep**.

Return Value

Returns the size of the specified object report.

Description

This function calculates the number of bytes in an object report. Before your application allocates memory for a copy of the object report, it can call this function to obtain the size of the report.

NOTE This function is most useful with applications that are linked with GciRpc (the "remote procedure call" version of GemBuilder). If your application will be linked with GciLnk (the "linkable" GemBuilder), you'll usually achieve best performance by using the simple **GciFetch**... and **GciStore**... functions rather than object traversal. For more information, see "GciRpc and GciLnk" on page 35.

Example

```
OopType theOop;
long reportSize;
GciObjRepHdrSType * where;
where = GciFindObjRep(myBuff, theOop);
reportSize = GciObjRepSize(where);
```

April 2008

GemStone Systems, Inc.

See Also

GciFindObjRep, page 186 GciMoreTraversal, page 226 GciTraverseObjs, page 397

278

- |

GemStone Systems, Inc.

GCI_OOP_IS_BOOL

(MACRO) Determine whether or not a GemStone object represents a Boolean value.

Syntax

GCI_OOP_IS_BOOL(theOop)

Input Arguments

theOop The OOP of the object to test.

Result Value

A C Boolean value. Returns TRUE if the object represents a Boolean, FALSE otherwise.

Description

This macro tests to see if *theOop* represents a Boolean value.

See Also

GCI_LONG_IS_SMALL_INT, page 221 GCI_OOP_IS_SMALL_INT, page 280 GCI_OOP_IS_SPECIAL, page 281

GemStone Systems, Inc.

GCI_OOP_IS_SMALL_INT

(MACRO) Determine whether or not a GemStone object represents a SmallInteger.

Syntax

GCI_OOP_IS_SMALL_INT(*theOop*)

Input Arguments

theOop The OOP of the object to test.

Result Value

A C Boolean value. Returns TRUE if the object represents a SmallInteger, FALSE otherwise.

Description

This macro tests to see if *theOop* represents a SmallInteger.

See Also

GCI_LONG_IS_SMALL_INT, page 221 GCI_OOP_IS_BOOL, page 279 GCI_OOP_IS_SPECIAL, page 281

280

GemStone Systems, Inc.

GCI_OOP_IS_SPECIAL

(MACRO) Determine whether or not a GemStone object has a special representation.

Syntax

GCI_OOP_IS_SPECIAL(theOop)

Input Arguments

theOop The OOP of the object to test.

Result Value

A C Boolean value. Returns TRUE if the object has a special representation, FALSE otherwise.

Description

This macro tests to see if *theOop* has a special representation.

See Also

GCI_LONG_IS_SMALL_INT, page 221 GCI_OOP_IS_BOOL, page 279 GCI_OOP_IS_SMALL_INT, page 280

GemStone Systems, Inc.

GciOopToBool

Convert a Boolean object to a C Boolean value.

Syntax

BoolType GciOopToBool(*theObject*) OopType *theObject*;

Input Arguments

theObject

The OOP of the Boolean object to be translated into a C Boolean value.

Return Value

Returns the C Boolean value that corresponds to the GemStone object. In case of error, this function returns FALSE.

Description

This function translates a GemStone Boolean object into the equivalent C Boolean value.

Example

BoolType aBool; OopType theObj; aBool = GciOopToBool(theObj);

See Also

GCI_BOOL_TO_OOP, page 96

282

GemStone Systems, Inc.

GCI_OOP_TO_BOOL

(MACRO) Convert a Boolean object to a C Boolean value.

Syntax

GciOopToBool(theObject)

Input Arguments

theObject

The OOP of the Boolean object to be translated into a C Boolean value.

Result Value

A C Boolean value. Returns the C Boolean value that corresponds to the GemStone object. In case of error, this macro returns FALSE.

Description

This macro translates a GemStone Boolean object into the equivalent C Boolean value. GCI_OOP_TO_BOOL runs faster than the equivalent function, GciOopToBool. If the argument is out of range for the result type, GciOopToBool is called to generate an error.

Example

```
BoolType aBool;
OopType theObj;
aBool = GCI_OOP_TO_BOOL(theObj);
```

See Also

GCI_BOOL_TO_OOP, page 96

GemStone Systems, Inc.

GciOopToChr

Convert a Character object to a C character value.

Syntax

char GciOopToChr(*theObject*) OopType *theObject*;

Input Arguments

theObject

The OOP of the Character object to be translated into a C character value.

Return Value

Returns the C character value that corresponds to the GemStone object. In case of error, this function returns zero.

Description

This function translates a GemStone Character object into the equivalent C character value.

Example

char aChar; OopType theObj; aChar = GciOopToChr(theObj);

See Also

GCI_CHR_TO_OOP, page 100

284

GemStone Systems, Inc.

GCI_OOP_TO_CHR

(MACRO) Convert a Character object to a C character value.

Syntax

GCI_OOP_TO_CHR(theObject)

Input Arguments

theObject

The OOP of the Character object to be translated into a C character value.

Result Value

The **GCI_OOP_TO_CHR** macro returns the C character value that corresponds to the GemStone object. In case of error, it returns zero.

Description

The **GCI_OOP_TO_CHR** macro translates a GemStone Character object into the equivalent C character value.

Example

char aChar; OopType theObj;

aChar = GCI_OOP_TO_CHR(theObj);

See Also

GCI_CHR_TO_OOP, page 100 GciOopToChr, page 284

GemStone Systems, Inc.

GciOopToEncodedLong

Convert an OOP to a long integer encoded such that the value of the long is representable as a SmallInteger.

Syntax

long GciOopToEncodedLong(*theOop*) oopType *theOop*;

Input Arguments

theOop

The OOP to be converted.

Return Value

The encoded long integer, or LONG_MAX if an error occurs.

Description

Converts an object pointer (OOP) to an instance of a long integer encoded such that the vale of the long can be represented as a Smalltalk SmallInteger. The OOP must not be a special object such as a SmallInteger, Boolean, or Character.

OOPS representing nonatomic objects can be represented in 30 bits; the correct mapping operation can convert them to a C long integer without losing the information necessary to reconstitute them.

CAUTION Manipulating objects as OOPs can result in nonexistent object errors, invalid references, and a corrupted database.

286

GemStone Systems, Inc.

Example

```
OopType OopToEncodedSmallInt(OopType theOop)
{
    long encodedLong;
    if ( GCI_OOP_IS_SPECIAL(theOop) ||
    /* specials are not allowed */
        GCI_OOP_IS_SMALL_INT(theOop) )
    /* neither are small ints */
        return OOP_NIL;
    encodedLong = GciOopToEncodedLong(theOop);
    return GCI_LONG_TO_OOP(encodedLong);
    /* guaranteed to be a small int */
}
```

See Also

GciEncodedLongToOop, page 133

April 2008

GemStone Systems, Inc.

GciOopToFlt

Convert a Float object to a C double value.

Syntax

Input Arguments

theObject

The OOP of the Float object to be translated into a C floating point value.

Return Value

Returns the C double precision value that corresponds to the GemStone object. In case of any error other than HOST_ERR_INEXACT_PRECISION, this function returns a PlusQuietNaN.

Description

This function translates a GemStone Float object into the equivalent C double precision value.

If your C compiler's floating point package doesn't have a representation that corresponds to one of the values listed below, **GciOopToFlt** may generate the following errors when converting GemStone Float objects into C values:

```
HOST_ERR_INEXACT_PRECISION
```

when called to convert a number whose precision exceeds that of the C double type. This error is not fielded by GemBuilder's setjmp/longjmp mechanism. If you want to check for this error, you must explicitly call **GciErr** after **GciOopToFlt**.

HOST_ERR_MAGNITUDE_OUT_OF_RANGE

when called to convert a number whose exponent is too large (or small) to be held in a C double precision value

HOST_ERR_NO_PLUS_INFINITY

when called to convert a value of positive infinity

GemStone Systems, Inc.

April 2008

HOST_ERR_NO_MINUS_INFINITY when called to convert a value of negative infinity

HOST_ERR_NO_PLUS_QUIET_NAN when called to convert a positive quiet NaN

HOST_ERR_NO_MINUS_QUIET_NAN when called to convert a negative quiet NaN

HOST_ERR_NO_PLUS_SIGNALING_NAN when called to convert a positive signaling NaN

HOST_ERR_NO_MINUS_SIGNALING_NAN when called to convert a negative signaling NaN

Example

```
OopType thePriceOop; /* The OOP of a product's price */
double unitPrice; /* The price of the part */
unitPrice = GciOopToFlt(thePriceOop);
```

See Also

GciFltToOop, page 188

GemStone Systems, Inc.

GciOopToLong

Convert a Gemstone object to a C long integer value.

Syntax

long GciOopToLong(*theObject*) OopType *theObject*;

Input Arguments

theObject The OOP of the object to be translated into a C integer value.

Return Value

The **GciOopToLong** function returns the C long integer value that is equivalent to the value of *theObject*.

Description

The **GciOopToLong** function translates a GemStone object into a C long integer value that has the same value.

The object identified by *theObject* must be a SmallInteger, a LargePositiveInteger with a value less than 2147483648, or a LargeNegativeInteger with a value greater than -2147483649. If the object is not one of these kinds or it does not meet the value restrictions, **GciOopToLong** generates the error OBJ_ERR_NOT_LONG.

Example

290

```
OopType anIntObject;
long val;
/* Intervening code goes here, in place of this comment */
val = GciOopToLong (anIntObject);
/* val now contains a long integer which has the same value
as the GemStone object indicated by anIntObject */
```

GemStone Systems, Inc.

See Also

GciLongToOop, page 222 GCI_LONG_TO_OOP, page 224 GCI_OOP_TO_LONG, page 292 GciUnsignedLongToOop, page 407

April 2008

GemStone Systems, Inc.

GCI_OOP_TO_LONG

(MACRO) Convert a GemStone object to a C long integer value.

Syntax

GCI_OOP_TO_LONG(*theObject*)

Input Arguments

theObject The OOP of the object to be translated into a C integer value.

Result Value

The **GCI_OOP_TO_LONG** macro returns the C long integer value that is equivalent to the value of *theObject*.

Description

The **GCI_OOP_TO_LONG** macro translates a GemStone object into a C long integer value that has the same value.

The object identified by *theObject* must be a SmallInteger, a LargePositiveInteger with a value less than 2147483648, or a LargeNegativeInteger with a value greater than -2147483649. If the object is not one of these kinds or it does not meet the value restrictions, **GCI_OOP_TO_LONG** generates the error OBJ_ERR_NOT_LONG.

GCI_OOP_TO_LONG runs faster than the equivalent function, **GciOopToLong**, for SmallIntegers.

292

GemStone Systems, Inc.

Example

OopType anIntObject; long val; /* Intervening code goes here, in place of this comment */ val = GCI_OOP_TO_LONG(anIntObject); /* val now contains a long integer which has the same value as the GemStone object indicated by anIntObject */

See Also

GciLongToOop, page 222 GCI_LONG_TO_OOP, page 224 GciOopToLong, page 290 GciUnsignedLongToOop, page 407

GemStone Systems, Inc.

GciOopToUnsignedLong

Convert a SmallInteger or LargePositiveInteger object to an unsigned long.

Syntax

BoolType GciOopToUnsignedLong(<i>theObject,resultPtr</i>)	
OopType	theObject;
unsigned long	*resultPtr;

Input Arguments

theObject The OOP of the SmallInteger or LargePositiveInteger object to be translated into a C unsigned long integer value.

Result Arguments

resultPtr The result of the conversion.

Return Value

The **GciOopToUnsignedLong** function returns TRUE if the conversion was performed successfully, FALSE if the conversion failed (for example, if the argument is of the wrong class, is negative, or is too large to be successfully converted). The contents of *resultPtr* are undefined if the function returns FALSE.

Description

The **GciOopToUnsignedLong** function translates a GemStone SmallInteger or LargePositiveInteger object into a C unsigned long integer that has the same value.

Unsigned longs may have values from 0 up to 2**32 - 1 (2147483648). All SmallInteger values fit into this range but LargePositiveIntegers may exceed it.

This function is available from either an RPC or linked GCI.

294

GemStone Systems, Inc.

Example

OopType anIntObject; unsigned long val; /* Intervening code goes here, in place of this comment */ GciOopToUnsignedLong (anIntObject, val); /* val now contains an unsigned long integer which has the same value as the GemStone object indicated by anIntObject */

See Also

GciLongToOop, page 222 GCI_LONG_TO_OOP, page 224 GciOopToLong, page 290 GCI_OOP_TO_LONG, page 292 GciUnsignedLongToOop, page 407

GemStone Systems, Inc.

GciPathToStr

Convert a path representation from numeric to string.

Syntax

BoolType GciPathToStr(<i>aClass</i> , <i>path</i> , <i>pathSize</i> , <i>maxResultSize</i> , <i>result</i>)	
ОорТуре	aClass;
const long	<i>path</i> [];
ArraySizeType	pathSize;
ArraySizeType	maxResultSize;
char	result[];

Input Arguments

aClass	The class of the object for which this path will apply. That is, for each instance of this class, store or fetch objects along the designated
	path.
path	The path array to be converted to string format.
pathSize	The number of integers in the path array.
maxResultSize	The maximum allowable length of the resulting path string, excluding the null terminator.

Result Arguments

resultThe resulting path string, terminated with a null character. The
resulting string is of the form foo.bar.name. Each element of the
path string is the name of an instance variable (that is, bar is an
instance variable of foo, and name is an instance variable of bar).

Return Value

Returns TRUE if the path array was successfully converted to a string. Returns FALSE otherwise.

296

GemStone Systems, Inc.

Description

The **GciPathToStr** function converts the numeric representation of a path to its equivalent string representation.

The functions **GciFetchPaths** and **GciStorePaths** allow you to specify paths along which to fetch from, or store into, objects within an object tree.

A path may be represented as an array of integers, in which each step along the path is represented by an integral offset from the beginning of an object. For example, an array containing the integers 5 and 2 would represent the offsets of the fifth and second instance variables, respectively. Alternatively, a path may be represented as a string in which each element is the name of the corresponding instance variable. For example, *address.zip*, in which *zip* is an instance variable of *address*.

For more information about paths, see the discussion of the **GciFetchPaths** function on page 172.

NOTE

This function is most useful with applications that are linked with GciRpc (the "remote procedure call" version of GemBuilder). If your application will be linked with GciLnk (the "linkable" GemBuilder), you'll usually achieve best performance by using the simple GciFetch... and GciStore... functions rather than object traversal. For more information, see "GciRpc and GciLnk" on page 35.

Restrictions

Note that GciPathToStr can convert a numeric path only if:

- The instance variables of the specified Smalltalk class (*aClass*) are constrained in such a way that the path is guaranteed to be valid for all instances.
- The path touches only named instance variables. If a path leads through the indexed variables of some object, then no symbolic representation can be used.

If your application does not impose GemStone constraints on classes of all objects from which you to fetch, or if you want to fetch from indexable objects, then you need to maintain your paths as arrays of integers.

Error Conditions

The following errors may be generated by this function:

GCI_ERR_RESULT_PATH_TOO_LARGE The *result* was larger than the specified *maxResultSize*.

April 2008

GemStone Systems, Inc.

```
RT_ERR_PATH_TO_STR_IVNAME
```

One of the instance variable offsets in the path array was invalid.

```
RT_ERR_STR_TO_PATH_CONSTRAINT
```

One of the instance variables in the path string was not sufficiently constrained.

Example

In the following example, assume that you've defined the class Component and populated the set AllComponents, as shown in the example for the **GciFetchVaryingOop** function on page 179.

See Also

GciFetchPaths, page 172 GciStorePaths, page 373 GciStrToPath, page 390

298

GemStone Systems, Inc.

GciPerform

Send a message to a GemStone object.

Syntax

OopType GciPerform(receiver, selector, args, numArgs)OopTypereceiver;const charselector[];const OopTypeargs[];ArraySizeTypenumArgs;

Input Arguments

receiver	The OOP of the receiver of the message.
selector	A string that defines the message selector. For keyword selectors, all
	keywords are concatenated in the string. (For example, at:put:).
args	An array of OOPs. Each element in the array corresponds to an
	argument for the message. If there are no message arguments, use a
	dummy OOP here.
numArgs	The number of arguments to the message. For unary selectors
-	(messages with no arguments), <i>numArgs</i> is zero.

Return Value

Returns the OOP of the result of Smalltalk execution. In case of error, this function returns OOP_NIL.

Description

This function sends a message (that is, the selector along with any keyword arguments and their corresponding values) to the specified receiver (an object in the GemStone database). Because **GciPerform** calls the virtual machine, you can issue a soft break while this function is executing. For more information, see "Interrupting GemStone Execution" on page 14.

The **GciSendMsg** function provides an alternate method of sending messages to GemStone objects. For a comparison of those functions, see "Sending Messages to GemStone Objects" on page 12.

April 2008

GemStone Systems, Inc.

See Also

GciContinue, page 116 GciErr, page 135 GciExecute, page 137 GciNbContinue, page 235 GciNbExecute, page 239 GciNbPerform, page 249 GciNbPerformNoDebug, page 251 GciPerformNoDebug, page 301 GciPerformSymDbg, page 303 GciSendMsg, page 339

300

GemStone Systems, Inc.

GciPerformNoDebug

Send a message to a GemStone object, and temporarily disable debugging.

Syntax

OopType GciPerformNoDebug(receiver, selector, args, numArgs, flags)	
ОорТуре	receiver;
const char	selector[];
const OopType	args[];
ArraySizeType	numArgs;
long	flags;

Input Arguments

receiver	The OOP of the receiver of the message.
selector	A string that defines the message selector. For keyword selectors, all
	keywords are concatenated in the string. (For example, at:put:).
args	An array of OOPs. Each element in the array corresponds to an
	argument for the message. If there are no message arguments, use a
	dummy OOP here.
numArgs	The number of arguments to the message. For unary selectors
	(messages with no arguments), <i>numArgs</i> is zero.
flags	Flags to disable or permit asynchronous events and debugging in
	Smalltalk.

Return Value

Returns the OOP of the result of Smalltalk execution. In case of error, this function returns OOP_NIL.

Description

This function is a variant of **GciPerform** that is identical to it except for just one difference. **GciPerformNoDebug** disables any breakpoints and single step points that currently exist in GemStone while the message is executing. This feature is typically used while implementing a Smalltalk debugger.

April 2008

GemStone Systems, Inc.

The value of *flags* should be given by using one or both of the following GemBuilder mnemonics:

- GCI_PERFORM_FLAG_ENABLE_DEBUG makes GciPerformNoDebug behave like GciPerform with respect to debugging.
- GCI_PERFORM_FLAG_DISABLE_ASYNC_EVENTS disables asynchronous events.

These two can either be used alone or logically "or"ed together.

See Also

GciContinue, page 116 GciErr, page 135 GciExecute, page 137 GciNbContinue, page 235 GciNbExecute, page 239 GciNbPerform, page 249 GciNbPerformNoDebug, page 251 GciPerform, page 299 GciPerformSymDbg, page 303 GciSendMsg, page 339

302

GemStone Systems, Inc.

GciPerformSymDbg

Send a message to a GemStone object, using a String object as a selector.

Syntax

OopType GciPerform(<i>receiver</i> , <i>selector</i> , <i>args</i> , <i>numArgs</i> , <i>isNoDebug</i>)	
ОорТуре	receiver;
ОорТуре	selector;
const OopType	args[];
ArraySizeType	numArgs;
BoolType	isNoDebug;

Input Arguments

receiver	The OOP of the receiver of the message.
selector	The OOP of a String object that defines the message selector. For
	keyword selectors, all keywords are concatenated in the String. (For example, at:put:).
args	An array of OOPs. Each element in the array corresponds to an
0	argument for the message. If there are no message arguments, use a dummy OOP here.
numArgs	The number of arguments to the message. For unary selectors
isNoDebug	(messages with no arguments), <i>numArgs</i> is zero. A flag to disable or permit debugging in Smalltalk.

Return Value

Returns the OOP of the result of Smalltalk execution. In case of error, this function returns OOP_NIL.

Description

If the isNoDebug flag is FALSE, this function is a variant of **GciPerform**; if the flag is TRUE, this function is a variant of **GciPerformNoDebug**. In either case, its operation is identical to the other function. The difference is that **GciPerformSymDbg** takes an OOP as its selector instead of a C string.

April 2008

GemStone Systems, Inc.

See Also

GciContinue, page 116 GciErr, page 135 GciExecute, page 137 GciPerform, page 299 GciPerformNoDebug, page 301 GciSendMsg, page 339

304

- |

GemStone Systems, Inc.

GciPerformTrav

First send a message to a GemStone object, then traverse the result of the message.

Syntax

BoolType GciPerformTrav(receiver, selector, args, numArgs, travBuff, level)	
ОорТуре	receiver;
const char *	selector;
const OopType *	args;
unsigned int	numArgs;
struct *	travArgs;

Input Arguments

receiver selector	The OOP of the receiver of the message. The OOP of a String object that defines the message selector. For
Selector	keyword selectors, all keywords are concatenated in the String. (For example, at:put:).
args	An array of OOPs. Each element in the array corresponds to an
-	argument for the message. If there are no message arguments, use a
	dummy OOP here.
numArgs	The number of arguments to the message. For unary selectors
	(messages with no arguments), <i>numArgs</i> is zero.
travArgs	Pointer to a GciClampedTravArgsSType structure. See the
-	GciClampedTrav function for documentation of the fields in
	travArgs.

Result Arguments

The result of the **GciPerform** is the first object in the resulting *travBuffs* field in *travArgs*.

Return Value

Returns TRUE if the result is complete and no errors occurred. Returns FALSE if the traversal is not yet completed. You can then call **GciMoreTraversal** to proceed, if there is no GciError.

April 2008

GemStone Systems, Inc.

Description

This function is does the equivalent of a **GciPerform** using the first four arguments, and then performs a **GciClampedTrav**, starting from the result of the perform, and doing a traversal as specified by *travArgs*. In all GemBuilder traversals, objects are traversed post depth first.

See Also

GciPerform, page 299 GciClampedTrav, page 101

306

GemStone Systems, Inc.

GciPerformTraverse

First send a message to a GemStone object, then traverse the result of the message.

Syntax

erse(receiver, selector, args, numArgs, travBuff, level)
receiver;
selector[];
args[];
numArgs;
travBuff[];
level;

Input Arguments

receiver selector	The OOP of the receiver of the message. The OOP of a String object that defines the message selector. For
	keyword selectors, all keywords are concatenated in the String. (For example, at:put:).
args	An array of OOPs. Each element in the array corresponds to an
C	argument for the message. If there are no message arguments, use a dummy OOP here.
numArgs	The number of arguments to the message. For unary selectors (messages with no arguments), <i>numArgs</i> is zero.
level	Maximum traversal depth. When the level is 1, an object report is written to the traversal buffer for each element in theOops. When level is 2, an object report is also obtained for the instance variables of each level-1 object. When level is 0, the number of levels in the traversal is not restricted.

Result Arguments

travBuff A buffer in which the results of the traversal are placed

GemStone Systems, Inc.

Return Value

Returns FALSE if the traversal is not yet completed, but further traversal would cause the *travBuffSize* to be exceeded. If the *travBuffSize* is reached before the traversal is complete, you can then call **GciMoreTraversal** to proceed from the point where *travBuffSize* was exceeded.

Returns TRUE if there are no more objects to be returned by subsequent calls to **GciMoreTraversal**.

Description

Consider the following function call:

It is equivalent to the following code:

```
BoolType result;
OopType tmp[1];
*tmp = GciPerform(receiver, selector, args, numArgs);
atEnd = GciTraverseObjs(tmp, 1, travBuff, level);
```

GciPerformTraverse provides automatic byte swizzling for binary floats.

See Also

GciContinue, page 116 GciErr, page 135 GciExecute, page 137 GciFindObjRep, page 186 GciMoreTraversal, page 226 GciNewOopUsingObjRep, page 268 GciObjRepSize, page 277 GciPerform, page 299 GciPerformNoDebug, page 301

GemStone Systems, Inc.

April 2008

GciPerformSymDbg, page 303 GciSendMsg, page 339 GciStoreTrav, page 378 GciTraverseObjs, page 397

GemStone Systems, Inc.

GciPollForSignal

Poll GemStone for signal errors without executing any Smalltalk methods.

Syntax

BoolType GciPollForSignal()

Return Value

This function returns TRUE if a signal error or an asynchronous error exists, and FALSE otherwise.

Description

GemStone permits selective response to signal errors: RT_ERR_SIGNAL_ABORT, RT_ERR_SIGNAL_COMMIT, and RT_ERR_SIGNAL_GEMSTONE_SESSION. The default condition is to leave them all invisible. GemStone responds to each single kind of signal error only after an associated method of class System has been executed: enableSignaledAbortError, enableSignaledObjectsError, and enableSignaledGemStoneSessionError respectively.

After **GciInit** executes successfully, the GemBuilder default condition also leaves all signal errors invisible. The **GciPollForSignal** function permits GemBuilder to check signal errors manually. However, GemStone must respond to each kind of error in order for GemBuilder to respond to it. Thus, if an application calls **GciPollForSignal**, then GemBuilder can check exactly the same kinds of signal errors as GemStone responds to. If GemStone has not executed any of the appropriate System methods, then this call has no effect until it does.

GemBuilder treats any signal errors that it finds just like any other errors, through **GciErr** or the **longjmp** mechanism, as appropriate. Instead of checking manually, these errors can be checked automatically by calling the **GciEnableSignaledErrors** function.

GciPollForSignal also detects any asynchronous errors whenever they occur, including but not limited to the following errors: ABORT_ERR_LOST_OT_ROOT, GS_ERR_SHRPC_CONNECTION_FAILURE, GS_ERR_STN_NET_LOST, GS_ERR_STN_SHUTDOWN, and GS_ERR_SESSION_SHUTDOWN.

310

GemStone Systems, Inc.

See Also

GciEnableSignaledErrors, page 131 GciErr, page 135

GemStone Systems, Inc.

GciPopErrJump

Discard a previously saved error jump buffer.

Syntax

void GciPopErrJump(jumpBuffer) jmp_buf jumpBuffer;

Input Arguments

jumpBuffer

A pointer to a jump buffer specified in an earlier call to **GciPushErrJump** or **GciPushErrHandler**.

Description

This function discards one or more jump buffers that were saved with earlier calls to **GciPushErrJump** or **GciPushErrHandler**. Your program must call this function when a saved execution environment is no longer useful for error handling.

GemBuilder maintains a stack of error jump buffers. After your program calls **GciPopErrJump**, the jump buffer at the top of the stack will be used for subsequent GemBuilder error handling. If no jump buffers remain, your program will need to call **GciErr** and test for errors locally.

To pop multiple jump buffers in a single call to **GciPopErrJump**, specify the *jumpBuffer* argument from an earlier call to **GciPushErrJump** or **GciPushErrHandler**. See the following example.

312

GemStone Systems, Inc.

Example

```
/* Assume that jump buffers 1-4 are all local to the same
function. */
GciPushErrJump (jumpBuff1);
/* Intervening code goes here, in place of this comment */
GciPushErrJump (jumpBuff2);
/* Intervening code goes here, in place of this comment */
GciPushErrJump (jumpBuff3);
/* Intervening code goes here, in place of this comment */
GciPushErrJump (jumpBuff4);
/* Intervening code goes here, in place of this comment */
GciPopErrJump (jumpBuff1); /* pops buffers 1-4 */
```

See Also

GciErr, page 135 GciPushErrJump, page 317 GciPushErrHandler, page 316 GciSetErrJump, page 342

GemStone Systems, Inc.

GciProcessDeferredUpdates

Process deferred updates to objects that do not allow direct structural update.

Syntax

long GciProcessDeferredUpdates(void)

Return Value

Returns the number of objects that had deferred updates.

Description

This function processes updates to instances of classes that have the noStructuralUpdate bit set, including AbstractDictionary, Bag, Set, and their subclasses. After operations that modify an instance of once of these classes, either **GciProcessDeferredUpdates** must be called, or the final **GciStoreTrav** must have GCI_STORE_TRAV_FINISH_UPDATES set.

The following GemBuilder calls operate on instances whose classes have noStructuralUpdate set: GciCreateOopObj, GciStoreTrav, GciStore...Oops, GciAdd...Oops, GciReplace...Oops. Behavior of other GemBuilder update calls on such instances is undefined.

An attempt to commit automatically executes a deferred update.

Executing a deferred update before all forward references are resolved can produce errors that require the application to recover by doing a **GciAbort** or **GciLogout**.

An OOP buffer used to update the varying portion of an object with noStructuralUpdate must contain the OOPs to be added to the varying portion of the object, with two exceptions:

- If the object is a kind of KeyValueDictionary that does not store Associations, the buffer must contain (key, value) pairs.
- If the object is a kind of AbstractDictionary that stores Associations or (key, Association) pairs, the value buffer must contain Associations.

See Also

GciStoreTrav, page 378

314

GemStone Systems, Inc.

GciProduct

Return an 8-bit unsigned integer that indicates the GemStone/S product.

Syntax

unsigned char GciProduct();

Return Value

Returns an 8-bit unsigned integer indicating the GemStone/S product to which the client library belongs. Currently-defined integers are:

- 1 GemStone/S
- 2 GemStone/S 2G
- 3 GemStone/S 64 Bit

Description

GciProduct allows a GemBuilder client to determine which GemStone/S product it is talking to. Combined with GciVersion, it allows the client to adapt to differences between GemBuilder features across different products and versions.

Although GciProduct can be used by any GemBuilder client, it is specifically provided for the use of GemBuilder for Smalltalk.

Future products in the GemStone/S line will be assigned integers beginning with 4.

The integer zero is reserved, and will never be assigned to any product.

See Also

GciVersion, page 412

GemStone Systems, Inc.

GciPushErrHandler

Associate GemBuilder error handling with a jump buffer by pushing a jump buffer onto the stack.

Syntax

void GciPushErrHandler(jumpBuffer)
 GCI_SIG_JMP_BUF_TYPEjumpBuffer;

Input Arguments

jumpBuffer A pointer to a jump buffer.

Description

The **GciPushErrHandler** function pushes *jumpBuffer* onto the stack of GemBuilder jump buffers. You must prepare *jumpBuffer* for pushing by calling GCI_SETJMP(*jumpBuffer*) before calling **GciPushErrHandler**. You must also declare *jumpBuffer* as type GCI_SIG_JMP_BUF_TYPE in your application.

As long as *jumpBuffer* is on the stack, **GciPushErrHandler** offers a performance gain over **GciPushErrJump**, not only in error processing, but in every call to a GemBuilder function.

To use *jumpBuffer* for a long jump in your application (once it is pushed), call the macro GCI_LONGJMP. The block of code that fields the long jump must not call GCI_LONGJMP itself. If that code also processes an error, then it must call the **GciHandleError** function as its first action. Failure to meet this requirement will result in unpredictable program behavior.

Example

For an illustration of the use of **GciPushErrHandler**, refer to the example for the **GciHandleError** function on page 197.

See Also

GciHandleError, page 197

GemStone Systems, Inc.

April 2008

GciPushErrJump

Associate GemBuilder error handling with a jump buffer by pushing a jump buffer onto the stack.

Syntax

void GciPushErrJump(*jumpBuffer*) jmp_buf *jumpBuffer*;

Result Arguments

jumpBuffer A pointer to a jump buffer, as described below.

Description

This function allows your application program to take advantage of the setjmp/longjmp error-handling mechanism from within any GemBuilder function call. However, you cannot use this mechanism to handle errors within **GciPushErrJump** itself, or within the related functions **GciPopErrJump** and **GciSetErrJump**.

When your program calls **setjmp**, the context of the C environment is saved in a jump buffer that you designate. To associate subsequent GemBuilder error handling with that jump buffer, you would then call **GciPushErrJump**.

GemBuilder maintains a stack of up to 20 error jump buffers. A buffer is pushed onto the stack when **GciPushErrJump** is called, and popped when **GciPopErrJump** is called. When an error occurs during a GemBuilder call, the GemBuilder function causes a **longjmp** to the buffer currently at the top of GemBuilder's error jump stack, and pops that buffer from the stack. At that time, the previous environment is restored.

For functions with local error recovery, your program can call **GciSetErrJump** to temporarily disable the setjmp/longjmp error handling mechanism (and to re-enable error handling afterwards).

Whenever the jump stack is empty, you must use **GciErr** to field any GemBuilder errors.

The setjmp and longjmp functions are described in your C compiler documentation.

GemStone Systems, Inc.

Example

The pseudo-code in this example illustrates two distinct error jumps: one to handle any application-dependent errors, and a second to handle any GemBuilder errors. After setting up the error jumps, the program instructs GemBuilder to use *jumpBuf2* on any error, then enters a while loop getting and doing work.

```
myFunction () {
OopType oString, myErrors;
jmp_buf jumpBuf1, jumpBuf2;
GciErrSType error;
/* Assume that you have created the GemStone Dictionary
   myErrors, which contains your user-defined English-
   language error messages. Obtain the OOP of myErrors
   for subsequent use in error handling. */
myErrors = GciExecuteStr("myErrors", OOP_NIL)
/* Intervening code goes here, in place of this comment */
/* Note that setjmp returns 0 when first called.
                                                   Thus, the
   following error-handling code is skipped the first time
   through. */
/* trap application-dependent errors here, using longjmp */
if (setjmp (jumpBuf1)) {
   /* do error handling */
}
/* trap GemBuilder errors here */
if (setjmp (jumpBuf2)) {
   GciErr(&error);
   switch(error.category) {
      case OOP_COMPILER_ERROR_CAT:
         /* do something */
         break;
      case OOP_RUNTIME_ERROR_CAT:
         switch (error.number) {
            case ErrMnemonic1:
               /* do something */
               break;
```

GemStone Systems, Inc.

April 2008

```
case ErrMnemonic2:
               /* do something */
               break;
            case default:
               /* do something */
               break;
         }
         break;
      case OOP_ABORTING_ERROR_CAT:
         /* do something */
         break;
      case OOP_FATAL_ERROR_CAT:
         /* do something */
         break;
      case myErrors:
         switch (error.number) {
            case ErrMnemonic3:
               /* do something */
               break;
            case default:
               /* do something */
         }
         break;
      default:
         /* do something */
   }
}
/*arm(or rearm) GemBuilder to use jumpBuf2 for error handling */
GciPushErrJump (jumpBuf2);
while (true) {
   /* Now do some work. When an error occurs during a
     GemBuilder call, control is passed to the jumpBuf2
     error handler. */
}
}
```

GemStone Systems, Inc.

See Also

GciErr, page 135 GciPopErrJump, page 312 GciSetErrJump, page 342

320

- |

GemStone Systems, Inc.

GciRaiseException

Signal an error, synchronously, within a user action.

Syntax

void GciRaiseException(err)
 GciErrSType * err;

Input Arguments

err

A pointer to the error type to raise.

Description

When executed from within a user action, this function raises an exception and passes the given error to the error signalling mechanism, causing control to return to Smalltalk.

This function has no effect when executed outside of a user action.

April 2008

GemStone Systems, Inc.

GciReleaseAllOops

Mark all imported GemStone OOPs as eligible for garbage collection.

Syntax

void GciReleaseAllOops()

Description

The **GciReleaseAllOops** function removes all OOPs from the user session's export set, thus permitting GemStone to consider removing them as a result of garbage collection. Objects that are connected to persistent objects are not removed during garbage collection, even if they are not in the export set. It is typical usage to call **GciReleaseAllOops** after successfully committing a transaction.

The **GciSaveObjs** function may be used to make objects ineligible for garbage collection. Note that results of the **GciNew...**, **GciCreate...**, **GciSendMsg**, **GciPerform...**, and **GciExecute...** functions are automatically ineligible. You must release those objects explicitly if they are to be eligible.

WARNING!

Before releasing all objects, be sure that you do not need to retain any of them for any reason.

See Also

"Garbage Collection" on page 31 GciReleaseOops, page 323 GciSaveObjs, page 338

322

GemStone Systems, Inc.

GciReleaseOops

Mark an array of GemStone OOPs as eligible for garbage collection.

Syntax

void GciReleaseOops(theOops, numOops)
const OopType	theOops[];
ArraySizeType	numOops;

Input Arguments

theOops	An array of OOPs. Each element of the array corresponds to an
	object to be released.
numOops	The number of elements in <i>theOops</i> .

Description

The **GciReleaseOops** function removes the specified OOPs from the user session's export set, thus permitting GemStone to remove them as a result of garbage collection.

The **GciSaveObjs** function may be used to make objects ineligible for garbage collection. Note that results of the **GciNew...**, **GciCreate...**, **GciSendMsg**, **GciPerform...**, and **GciExecute...** functions are automatically ineligible. You must release those objects explicitly if they are to be eligible.

CAUTION

Before releasing any of your objects, be sure that you do not need to retain them for any reason.

Example

```
OopType obj[2];
```

```
obj[0] = GciFetchOop(OOP_CLASS_ARRAY);
printf("%ld\n", obj[0]);
obj[1] = GciFetchOop(obj[0],1);
printf("%ld\n", obj[1]);
GciReleaseOops(obj, 2);
```

April 2008

GemStone Systems, Inc.

See Also

"Garbage Collection" on page 31 GciReleaseAllOops, page 322 GciSaveObjs, page 338

324

- |

GemStone Systems, Inc.

GciRemoveOopFromNsc

Remove an OOP from an NSC.

Syntax

BoolType GciRemoveOopFromNsc(*theNsc, theOop*) OopType *theNsc;* OopType *theOop*;

Input Arguments

theNsc	The OOP of the NSC from which to remove an OOP.
theOop	The OOP of the object to be removed.

Result Arguments

theNsc The OOP of the modified NSC.

Return Value

Returns FALSE if *theOop* was not present in the NSC. Returns TRUE if *theOop* was present in the NSC.

Description

This function removes an OOP from the unordered variables of an NSC, using structural access.

GemStone Systems, Inc.

Example

```
int i;
OopType oNscObject;
OopType oNum;
BoolType rmvd;
for (i = 0; i < 6; i++) {
  oNum = GciLongToOop((long) i);
  rmvd = GciRemoveOopFromNsc(oNscObject, oNum);
}
```

See Also

GciAddOopToNsc, page 85 GciAddOopsToNsc, page 86 GciNscIncludesOop, page 273 GciRemoveOopsFromNsc, page 327

326

GemStone Systems, Inc.

GciRemoveOopsFromNsc

Remove one or more OOPs from an NSC.

Syntax

BoolType GciRemoveOopsFromNsc(<i>theNsc, theOops, numOops</i>)		
ОорТуре	theNsc;	
const OopType	theOops[];	
ArraySizeType	numOops;	

Input Arguments

theNsc	The OOP of the NSC from which to remove the OOPs.
theOops	The array of OOPs to be removed from the NSC.
numOops	The number of OOPs to remove.

Result Arguments

theNsc The OOP of the modified NSC.

Return Value

Returns FALSE if any element of *theOops* was not present in the NSC. Returns TRUE if all elements of *theOops* were present in the NSC.

Description

This function removes multiple OOPs from the unordered variables of an NSC, using structural access. If any individual OOP is not present in the NSC, this function returns FALSE, but it still removes all OOPs that it finds in the NSC.

GemStone Systems, Inc.

Example

```
ArraySizeType remove_cnt = 6;
OopType oNscObject;
OopType bigptrs[L_SUB_SIZE];
BoolType all_rmvd;
```

all_rmvd = GciRemoveOopsFromNsc(oNscObject, bigptrs, remove_cnt);

See Also

GciAddOopToNsc, page 85 GciAddOopsToNsc, page 86 GciNscIncludesOop, page 273 GciRemoveOopFromNsc, page 325

328

GemStone Systems, Inc.

GciReplaceOops

Replace all instance variables in a GemStone object.

Syntax

<pre>void GciReplaceOops(theObj, theOops, numOops)</pre>		
OopType	theObj;	
const OopType	theOops[];	
ArraySizeType	numOops;	

Input Arguments

theOops	The array of OOPs used as the replacements.
numOops	The number of OOPs in <i>theOops</i> .

Result Arguments

theObj The object whose instance variables are replaced.

Description

GciReplaceOops uses structural access to replace *all* the instance variables in the object. However, it does so in a context that is external to the object. Hence, it completely ignores private named instance variables in its operation.

If *theObj* is of fixed size, then it is an error for *numOops* to be of a different size. If *theObj* is of a variable size, then it is an error for *numOops* to be of a size smaller than the number of named instance variables (*namedSize*) of the object. For variable-sized objects, **GciReplaceOops** resets the number of unnamed variables to *numOops* - *namedSize*.

GciReplaceOops is not recommended for use with variable-sized objects unless they are indexable or are NSCs. Other variable-sized objects, such as KeyValue dictionaries, do not store values at fixed offsets.

GemStone Systems, Inc.

See Also

GciReplaceVaryingOops, page 331 GciStoreIdxOops, page 362 GciStoreNamedOops, page 366 GciStoreOops, page 370

330

- |

GemStone Systems, Inc.

GciReplaceVaryingOops

Replace all unnamed instance variables in an NSC object.

Syntax

<pre>void GciReplaceVaryingOops(theNsc, theOops, numOops)</pre>		
OopType	theNsc;	
const OopType	theOops[];	
ArraySizeType	numOops;	

Input Arguments

theOops	The array of objects used as the replacements.
numOops	The number of objects in <i>theOops</i> .

Result Arguments

theNsc The NSC object whose unnamed instance variables are replaced.

Description

GciReplaceVaryingOops uses structural access to replace all unnamed instance variables in the NSC object.

See Also

GciReplaceOops, page 329 GciStoreIdxOops, page 362 GciStoreNamedOops, page 366 GciStoreOops, page 370

GemStone Systems, Inc.

GciResolveSymbol

Find the OOP of the object to which a symbol name refers, in the context of the current session's user profile.

Syntax

OopType GciResolve	eSymbol(<i>cString</i> , <i>symbolList</i>)
const char *	cString;
OopType	symbolList;

Input Arguments

cString symbolList The name of a symbol as a character string. The OOP of an instance of OOP_CLASS_SYMBOL_LIST or OOP_NIL.

Return Value

The OOP of the object that corresponds to the specified symbol.

Description

Attempts to resolve the symbol name *cString* using symbol list *symbolList*. If *symbolList* is OOP_NIL, this function searches the symbol list in the user's UserProfile. If the symbol is not found or an error is generated, the result is OOP_ILLEGAL. If result is OOP_ILLEGAL and **GciErr** reports no error, then the symbol could not be resolved using the given *symbolList*. If an error such as an authorization error occurs, the result is OOP_ILLEGAL and the error is accessible by **GciErr**.

This function is similar to **GciResolveSymbolObj**, except that the symbol argument is a C string instead of an object identifier.

See Also

GciResolveSymbolObj, page 333

GemStone Systems, Inc.

April 2008

GciResolveSymbolObj

Find the OOP of the object to which a symbol object refers, in the context of the current session's user profile.

Syntax

OopType GciResolveSymbolObj(*aSymbolObj, symbolList*) OopType *aSymbolObj*; OopType *symbolList*;

Input Arguments

aSymbolObj	The OOP of a kind of String. That is, this object's class must be
	OOP_CLASS_STRING or a subclass thereof.
symbolList	The OOP of an instance of OOP_CLASS_SYMBOL_LIST or
	OOP_NIL.

Return Value

The OOP of the object that corresponds to the specified symbol.

Description

Attempts to resolve *aSymbolObj* using symbol list *symbolList*. If *symbolList* is OOP_NIL, this function searches the symbol list in the user's UserProfile. If the symbol is not found or an error is generated, the result is OOP_ILLEGAL. If the result is OOP_ILLEGAL and **GciErr** reports no error, then the symbol could not be resolved using the given *symbolList*. If an error such as an authorization error occurs, the result is OOP_ILLEGAL and the error is accessible by **GciErr**.

This function is similar to **GciResolveSymbol**, except that the symbol argument is an object identifier instead of a C string.

See Also

GciResolveSymbol, page 332

April 2008

GemStone Systems, Inc.

GciRtllsLoaded

Report whether a GemBuilder library is loaded.

Syntax

BoolType GciRtlIsLoaded()

Return Value

Returns TRUE if a GemBuilder library is loaded and FALSE if not.

Description

The **GciRtlIsLoaded** function reports whether an executable has loaded one of the versions of GemBuilder. The GemBuilder library files are dynamically loaded at run time. See "The GemBuilder Shared Libraries" on page 36 for more information.

See Also

GciRtlLoad, page 335 GciRtlUnload, page 337

334

GemStone Systems, Inc.

GciRtlLoad

Load a GemBuilder library.

Syntax

BoolTypeGciRtlLoad(useRpc, path, errBuf[], errBufSize)BoolTypeuseRpcconst char *pathcharerrBuf[]ArraySizeTypeerrBufSize

Input Arguments

useRpc	A flag to specify the RPC or linked version of GemBuilder.
path	A list of directories (separated by ;) to search for the GemBuilder
errBuf errBufSize	library. A buffer to store any error message. The size of <i>errBuf</i> .

Return Value

Returns TRUE if a GemBuilder library loads successfully. If the load fails, the "The GemBuilder Shared Libraries" on page 3-2return value is FALSE, and a null-terminated error message is stored in *errBuf*, unless *errBuf* is NULL.

Description

The **GciRtlLoad** function attempts to load one of the GemBuilder libraries. If *useRpc* is TRUE, the RPC version of GemBuilder is loaded. If *useRpc* is FALSE, the linked version of GemBuilder is loaded. See "The GemBuilder Shared Libraries" on page 36 for more information.

If *path* is not NULL, it must point to a list of directories to search for the library to load. If *path* is NULL, then a default path is searched.

If a GemBuilder library is already loaded, the call fails.

GemStone Systems, Inc.

See Also

GciRtlIsLoaded, page 334 GciRtlUnload, page 337

336

- |

GemStone Systems, Inc.

GciRtlUnload

Unload a GemBuilder library.

Syntax

void GciRtlUnload()

Description

The **GciRtlUnload** function causes the library loaded by **GciRtlLoad** to be unloaded. Once the current library is unloaded, **GciRtlLoad** can be called again to load a different GemBuilder library. See "The GemBuilder Shared Libraries" on page 36 for more information.

See Also

GciRtlLoad, page 335 GciRtllsLoaded, page 334

GemStone Systems, Inc.

GciSaveObjs

Mark an array of OOPs as ineligible for garbage collection.

Syntax

void GciSaveObjs(theOop	s, numOops)
const OopType	theOops[];
ArraySizeType	numOops;

Input Arguments

theOops	An array of OOPs.
numOops	The number of elements in <i>theOops</i> .

Description

The **GciSaveObjs** function places the specified OOPs in the user session's export set, thus preventing GemStone from removing them as a result of garbage collection. **GciSaveObjs** can add any OOP to the export set.

The **GciSaveObjs** function does *not* itself make objects persistent, and it does *not* create a reference to them from a persistent object so that the next commit operation will try to do so either. It only protects them from garbage collection.

Note that results of the **GciNew...**, **GciCreate...**, **GciSendMsg**, **GciPerform...**, and **GciExecute...** functions are automatically added to the export set. The **GciRelease...** functions may be used to make objects eligible for garbage collection.

See Also

"Garbage Collection" on page 31 GciAddSaveObjsToReadSet, page 88 GciReleaseAllOops, page 322 GciReleaseOops, page 323

338

GemStone Systems, Inc.

GciSendMsg

Send a message to a GemStone object.

Syntax

OopType GciSendMsg(receiver, numMsgParts, msgParts,)	
ОорТуре	receiver;
unsigned int	numMsgParts;
const char	msgParts[],;

Input Arguments

receiver	The OOP of the receiver of the message.
numMsgParts	The number of parts to the message (the selector, plus any keywords
U U	and their arguments). For unary selectors (messages with no
	arguments), <i>numMsgParts</i> is 1. For keyword selectors, <i>numMsgParts</i>
	is always even (one value corresponding to each keyword).
msgParts	A variable number of arguments. For unary selectors, this is a single
C	string. For keyword selectors, this is a series of strings (the
	keywords themselves) and OOPs (the values corresponding to each
	keyword). For example: "at:", oKey, "put:", oValue.

Return Value

Returns the OOP of the message result. In case of error, this function returns OOP_NIL.

Description

This function sends a message (that is, the selector along with any keyword arguments and their corresponding values) to the specified receiver (an object in the GemStone database). Because **GciSendMsg** calls the virtual machine, you can issue a soft break while this function is executing. For more information, see "Interrupting GemStone Execution" on page 14.

The **GciPerform** function provides an alternate method of sending messages to GemStone objects. For a comparison of those functions, see "Sending Messages to GemStone Objects" on page 12.

April 2008

GemStone Systems, Inc.

Example

OopType theIdOop; /* The OOP of an identifier string */
theIdOop = GciNewOop(OOP_CLASS_STRING);
GciStoreBytes(theIdOop, 1L, id, (long)strlen(id));
ourPart = GciSendMsg(partOOP, 2, "newWithId:", theIdOop);

The following example uses **GciSendMsg** to create a new subclass of Object called TestClass:

```
theNewClass = GciNewOop(OOP_CLASS_STRING);
GciStoreBytes(theNewClass, 1L, "TestClass", 9);
```

```
oArray = GciNewOop(OOP_CLASS_ARRAY);
oTestClass = GciSendMsg(OOP_CLASS_OBJECT, 14L, "subclass:",
theNewClass, "instVarNames:", oArray, "classVarNames:",
oArray, "poolDictionaries:", oArray, "inDictionary:", theDict,
"constraints:", oArray, "isInvariant:", OOP_FALSE);
```

Here are some other illustrations of GciSendMsg calls:

```
oString = GciSendMsg(oValue, 1, "asString");
oValue = GciSendMsg(oDict, 4, "at:", oKey, "ifAbsent:", oBlock);
```

See Also

GciContinue, page 116 GciErr, page 135 GciExecute, page 137 GciPerform, page 299

GemStone Systems, Inc.

April 2008

GciSessionIsRemote

Determine whether or not the current session is using a Gem on another machine.

Syntax

BoolType GciSessionIsRemote()

Return Value

The **GciSessionIsRemote** function returns TRUE if the current GemBuilder session is connected to a remote Gem. It returns FALSE if the current GemBuilder session is connected to a linked Gem.

GciSessionIsRemote raises an error if the current session is invalid.

GemStone Systems, Inc.

GciSetErrJump

Enable or disable the current error handler.

Syntax

BoolType GciSetErrJump(*aBoolean*) BoolType *aBoolean*;

Input Arguments

TRUE enables error jumps to the execution environment saved by the most recent **GciPushErrJump** or **GciPushErrHandler**; FALSE disables error jumps.

Return Value

aBoolean

Returns TRUE if error handling was previously enabled for the jump buffer at the top of the error jump stack. Returns FALSE if error handling was previously disabled. If your program has no buffers saved in its error jump stack, this function returns FALSE. (This function cannot generate an error.)

For most GemBuilder functions, calling **GciErr** after a successful function call will return zero (that is, false). In such cases, the **GciErrSType** error report structure will contain some default values. (See the **GciErr** function on page 135 for details.) However, a successful call to **GciSetErrJump** does not alter any previously existing error report information. That is, calling **GciErr** after a successful call to **GciSetErrJump** will return the same error information that was present before this function was called.

Description

This function enables or disables the error handler at the top of GemBuilder's error jump stack.

342

GemStone Systems, Inc.

```
myFunction() {
BoolType prevValue;
GciErrSType error;

prevValue = GciSetErrJump(FALSE);
/* disable error jumps and save the previous setting */
/* Intervening code goes here, in place of this comment */
if (GciErr(&error)) /* handle any errors locally */
localHandler;
/* Intervening code goes here, in place of this comment */
GciSetErrJump(prevValue); /* reset error jump flag */
/* Intervening code goes here, in place of this comment */
GciErr(&error); /* returns PREVIOUS error */
}
```

See Also

GciErr, page 135 GciPopErrJump, page 312 GciPushErrJump, page 317 GciPushErrHandler, page 316

GemStone Systems, Inc.

GciSetNet

Set network parameters for connecting the user to the Gem and Stone processes.

Syntax

HostUserId, HostPassword, GemService)
StoneName[];
HostUserId[];
HostPassword[];
GemService[];

Input Arguments

StoneName	Network resource string for the database monitor process.
HostUserId	Login name.
HostPassword	Password of the user.
GemService	Network resource string for the GemStone service.

Description

Your application, your GemStone session (Gem), and the database monitor (Stone) can all run in separate processes, on separate machines in your network. The **GciSetNet** function specifies the network parameters that are used to connect the current user to GemStone on the host, whenever **GciLogin** is called. Network resource strings specify the information needed to establish communications between these processes (see Appendix B, "Network Resource String Syntax"). See the *System Administration Guide for GemStone/S* for complete information on the network environment.

StoneName identifies the name and network location of the database monitor process (Stone), which is the final arbiter of all sessions that access a specific database. Every session must communicate with a Stone, in both linked and remote applications. Hence, *StoneName* is a required argument.

A Stone process called "gemserver41" on node "lichen" could be described in a network resource string as:

```
!tcp@lichen!gemserver41
```

GemStone Systems, Inc.

April 2008

A Stone of the same name that is running on the same machine as the application could be described in shortened form simply as:

gemserver41

GemService identifies the name and network location of the GemStone service that creates a session process (Gem), which then arbitrates data access between the database and the application. Every GemStone session requires a Gem. In linked applications, one Gem is present within the same process as the application; in remote applications no such Gem is present. Therefore, each time an application user logs in to GemStone (after the first time in linked applications), the GemStone service must create a new Gem. Hence, *GemService* is a required argument, except in the special case of a linked application that limits itself to one GemStone login per application process. In this special case, specify *GemService* as an empty string.

For most installations, the GemStone service name is *gemnetobject*. Specify, for example:

!tcp@lichen!gemnetobject

If you use the C shell (/bin/csh) under UNIX, the GemStone service name is gemnetobjcsh.

HostUserId and *HostPassword* are your login name and password, respectively, on the machines that host the Gem and Stone processes. Do not confuse these values with your GemStone username and password. These arguments provide authentication for such tasks as creating a Gem and establishing communications with a Stone. When such authentication is required, an application user cannot login to GemStone until the host login is verified for the machine running the Stone or Gem, in addition to the GemStone login itself.

Authentication is always required if the netldi process that is related to the Stone is running in secure mode. In this case, it makes no difference whether the application is linked or remote. Authentication is also required to create a remote Gem, unless the netldi process is running in guest mode. Remote applications must always create a Gem, but linked applications may also do so.

With TCP/IP, GemBuilder can also try to find a username and password for authentication on a host machine in your network initialization file. Because this file contains your password, you should ensure that other users do not have authorization to read it. Under UNIX, the file is named .netrc and it should contain lines of the form:

machine machine_name login user_name password passwd

For example:

machine alf login joebob password mypassword

April 2008

GemStone Systems, Inc.

To prevent GemBuilder from looking for authentication information in the network initialization file, supply a valid non-empty C string for the *HostUserId* argument. Also supply a non-empty string for the *HostPassword* argument to provide a password. An empty string and a NULL pointer both mean that no password will be used for authentication.

Alternatively, to direct GemBuilder to look in the network initialization file at need, supply an empty C string or a NULL pointer for the *HostUserId* argument. In this case, supply a NULL pointer for the *HostPassword* argument as well. Any valid string that you supply for a password is ignored in favor of the information that is present in the network initialization file.

Example

```
char * StoneName;
char * HostUserId;
char * HostPassword;
char * GemService;
char * gsUserName;
char * gsPassword;
StoneName
             = "!tcp@alf!gemserver41";
HostUserId = "newtoni";
HostPassword = "gravity";
GemService = "!tcp@lichen!gemnetobject";
gsUserName = "isaac newton";
qsPassword = "pomme";
if (!GciInit()) exit; /* required before first GemBuilder login */
GciSetNet(StoneName, HostUserId, HostPassword, GemService);
GciLogin(gsUserName, gsPassword);
```

See Also

GciLoadUserActionLibrary, page 216 "Network Resource String Syntax" on page 415

346

GemStone Systems, Inc.

GciSetSessionId

Set an active session to be the current one.

Syntax

```
void GciSetSessionId(sessionId)
GciSessionIdType sessionId;
```

Input Arguments

sessionId The session ID of an active (logged-in) GemStone session.

Description

This function can be used to switch between multiple GemStone sessions in an application program with multiple logins.

Example

```
GciLogin (USERID1, PASSWORD1);
/* Intervening code goes here, in place of this comment */
theFirstSessionId = GciGetSessionId( );
/* Intervening code goes here, in place of this comment */
GciLogin (USERID2, PASSWORD2); /* use previous network parameters */
/* Intervening code goes here, in place of this comment */
GciSetSessionId (theFirstSessionId);
```

See Also

GciGetSessionId, page 193 GciLoadUserActionLibrary, page 216

GemStone Systems, Inc.

GciSetVaryingSize

Set the size of a collection.

Syntax

void GciSetVarying	Size(collection, size)
OopType	collection;
long	size;

Input Arguments

collection	The OOP of the collection whose size you are specifying.
size	The desired number of elements in the collection.

Description

GciSetVaryingSize changes the size of a collection, adding nils to grow it, or truncating it, as necessary. It is equivalent to the Smalltalk method Object >> size:. It does not change the number of any named instance variables.

Example

348

```
OopType MakeNewArrayOfSize(OopType sizeOop)
{
    long size;
    OopType result;
    if (!GCI_OOP_IS_SMALL_INT(sizeOop) )
        return OOP_NIL; /* error: arg is not a small int */
        size = GCI_OOP_TO_LONG(sizeOop); /* convert to long */
        result = GciNewOop(OOP_CLASS_ARRAY); /* get new array */
        GciSetVaryingSize(result, size); /* set the size */
        return result;
}
```

GemStone Systems, Inc.

GemBuilder C Functions — A Reference Guide

See Also

GciFetchVaryingSize, page 184

GemStone Systems, Inc.

GciShutdown

Logout from all sessions and deactivate GemBuilder.

Syntax

void GciShutdown()

Description

This function is intended to be called by image exit routines, such as the **on_exit** system call. In the linkable GemBuilder, **GciShutdown** calls **GciLogout**. In the RPC version, it logs out all sessions connected to the Gem process and shuts down the networking layer, thus releasing all memory allocated by GemBuilder.

It is especially important to call this function explicitly on any computer whose operating system does not automatically deallocate resources when a process quits. This effect is found on certain small, single-user systems.

350

GemStone Systems, Inc.

GciSoftBreak

Interrupt the execution of Smalltalk code, but permit it to be restarted.

Syntax

void GciSoftBreak()

Description

This function sends a soft break to the current user session (set by the last **GciLogin** or **GciSetSessionId**).

GemBuilder allows users of your application to terminate Smalltalk execution. For example, if your application sends a message to an object (via **GciSendMessage** or **GciPerform**), and for some reason the invoked Smalltalk method enters an infinite loop, the user can interrupt the application.

GciSoftBreak interrupts only the Smalltalk virtual machine (if it is running), and does so in such a way that the it can be restarted. The only GemBuilder functions that can recognize a soft break include **GciSendMessage**, **GciPerform**, and **GciContinue**, and the **GciExecute**... functions.

In order for GemBuilder functions in your program to recognize interrupts, your program will need an interrupt routine that can call the functions **GciSoftBreak** and **GciHardBreak**. Since GemBuilder does not relinquish control to an application until it has finished its processing, soft and hard breaks must be initiated from an interrupt service routine.

If GemStone is executing when it receives the break, it replies with the error message RT_ERR_SOFT_BREAK. Otherwise, it ignores the break.

For an example of how GciSoftBreak is used, see the GciClearStack function on page 109.

See Also

GciClearStack, page 109 GciContinue, page 116 GciExecute, page 137 GciHardBreak, page 199 GciPerform, page 299 GciSendMsg, page 339

April 2008

GemStone Systems, Inc.

GciStoreByte

Store one byte in a byte object.

Syntax

<pre>void GciStoreByte(t)</pre>	heObject, atIndex, theByte)
OopType	theObject;
long	atIndex;
ByteType	theByte;

Input Arguments

theObject	The OOP of the GemStone byte object.
atIndex	The index into theObject at which to store the byte.
theByte	The 8-bit value to be stored.

Result Arguments

theObject The resulting GemStone byte object.

Description

The **GciStoreByte** function stores a single element in a byte object at a specified index, using structural access.

GciStoreByte raises an error if *theObject* is a binary float. You must store all the bytes of a binary float if you store any.

352

GemStone Systems, Inc.

See Also

GciFetchByte, page 148 GciFetchBytes, page 150 GciStoreBytes, page 354

GemStone Systems, Inc.

GciStoreBytes

(MACRO) Store multiple bytes in a byte object.

Syntax

void GciStoreBytes(theObj	ject, startIndex, theBytes, numBytes)
ОорТуре	theObject;
long	startIndex;
const ByteType	theBytes[];
ArraySizeType	numBytes;

Input Arguments

theObject	The OOP of the GemStone byte object.
startIndex	The index into theObject at which to begin storing bytes.
theBytes	The array of bytes to be stored.
numBytes	The number of elements to store.

Result Arguments

theObject The resulting GemStone byte object.

Description

The **GciStoreBytes** macro uses structural access to store multiple elements from a C array in a byte object, beginning at a specified index. A common application of **GciStoreBytes** would be to store a text string.

Error Conditions

GciStoreBytes raises an error if *theObject* is a binary float. Use **GciStoreBytesInstanceOf** instead for binary floats.

354

GemStone Systems, Inc.

ByteType id[MAXLEN + 1]; /* Holds the ID of the supplier */
OopType theIdOop; /* Holds the OOP of the ID */
getString(id, MAXLEN);
theIdOop = GciNewOop(OOP_CLASS_SYMBOL);
GciStoreBytes(theIdOop, 1L, id, (ArraySizeType)strlen(id));

See Also

GciFetchByte, page 148 GciFetchBytes, page 150 GciStoreByte, page 352 GciStoreBytesInstanceOf, page 356 GciStoreChars, page 358

GemStone Systems, Inc.

GciStoreBytesInstanceOf

Store multiple bytes in a byte object.

Syntax

void GciStoreBytesInstanceOf(theClass, theObject, startIndex, theBytes, numBytes)

OopType	theClass;
OopType	theObject;
long	startIndex;
const ByteType	theBytes[];
ArraySizeType	numBytes;

Input Arguments

theClass	The OOP of the class of the GemStone byte object.
theObject	The OOP of the GemStone byte object.
startIndex	The index into theObject at which to begin storing bytes.
theBytes	The array of bytes to be stored.
numBytes	The number of elements to store.
•	

Result Arguments

theObject The resulting GemStone byte object.

Description

The **GciStoreBytesInstanceOf** function uses structural access to store multiple elements from a C array in a byte object, beginning at a specified index. A common application of **GciStoreBytesInstanceOf** would be to store a binary float.

GciStoreBytesInstanceOf provides automatic byte swizzling for binary floats. The presence of the argument *theClass* enables the swizzling to be implemented more efficiently. If *theObject* is a binary float, then *theClass* must match the actual class of *theObject*, *startIndex* must be one, and *numBytes* must be the actual size for *theClass*. If any of these conditions are not met, then **GciStoreBytesInstanceOf** raises an error as a safety check.

356

GemStone Systems, Inc.

If *theObject* is not a binary float, then *theClass* is ignored. Hence, you must supply the correct class for *theClass* if *theObject* is a binary float, but you can use OOP_NIL otherwise.

Example

See Also

GciFetchByte, page 148 GciFetchBytes, page 150 GciStoreByte, page 352 GciStoreBytes, page 354 GciStoreChars, page 358

GemStone Systems, Inc.

GciStoreChars

Store multiple ASCII characters in a byte object.

Syntax

<pre>void GciStoreChars(theObject, startIndex, aString)</pre>	
OopType	theObject;
long	startIndex;
const char *	aString;

Input Arguments

theObject	The OOP of the GemStone byte object.
startIndex	The index into theObject at which to begin storing the string.
aString	The string to be stored.

Result Arguments

theObject The resulting GemStone byte object.

Description

The **GciStoreChars** function uses structural access to store a C string in a byte object, beginning at a specified index.

GciStoreChars raises an error if *theObject* is a binary float. ASCII characters have no meaning as bytes in a binary float.

358

GemStone Systems, Inc.

See Also

GciFetchByte, page 148 GciFetchBytes, page 150 GciStoreByte, page 352 GciStoreBytes, page 354

GemStone Systems, Inc.

GciStoreldxOop

Store one OOP in a pointer object's unnamed instance variable.

Syntax

<pre>void GciStoreIdxOop(theObject, atIndex, theOop)</pre>		
OopType	theObject;	
long	atIndex;	
OopType	theOop;	

Input Arguments

theObject	The pointer object.
atIndex	The index into <i>theObject</i> at which to store the object.
theOop	The OOP to be stored.

Result Arguments

theObject The resulting pointer object.

Description

This function stores a single OOP into an indexed variable of a pointer object at the specified index, using structural access. Note that this function cannot be used for NSCs. (To add an OOP to an NSC, use the **GciAddOopToNsc** function on page 85.)

360

GemStone Systems, Inc.

In the following example, assume that you've defined the class Component and populated the set AllComponents, as shown in the example for the **GciFetchVaryingOop** function on page 179.

See Also

GciAddOopToNsc, page 85 GciFetchVaryingOop, page 179 GciFetchVaryingOops, page 182 GciStoreIdxOops, page 362

GemStone Systems, Inc.

GciStoreldxOops

Store one or more OOPs in a pointer object's unnamed instance variables.

Syntax

<pre>void GciStoreIdxOops(theObject, startIndex, theOops, numOops)</pre>		
OopType	theObject;	
long	startIndex;	
const OopType	theOops[];	
ArraySizeType	numOops;	

Input Arguments

theObject	The pointer object.
startIndex	The index into <i>theObject</i> at which to begin storing OOPs.
theOops	The array of OOPs to be stored.
numOops	The number of OOPs to store.

Result Arguments

theObject The resulting pointer object.

Description

This function uses structural access to store multiple OOPs from a C array into the indexed variables of a pointer object, beginning at the specified index. Note that this call cannot be used with NSCs. (To add multiple OOPs to an NSC, use the **GciAddOopsToNsc** function on page 86.)

362

GemStone Systems, Inc.

In the following example, assume that you've defined the class Component and populated the set AllComponents, as shown in the example for the **GciFetchVaryingOop** function on page 179.

See Also

GciAddOopsToNsc, page 86 GciFetchVaryingOop, page 179 GciFetchVaryingOops, page 182 GciReplaceOops, page 329 GciReplaceVaryingOops, page 331 GciStoreIdxOop, page 360 GciStoreIdxOops, page 362 GciStoreNamedOops, page 366 GciStoreOops, page 370

GemStone Systems, Inc.

GciStoreNamedOop

Store one OOP into an object's named instance variable.

Syntax

<pre>void GciStoreNamedOop(theObject, atIndex, theOop)</pre>	
OopType	theObject;
long	atIndex;
OopType	theOop;

Input Arguments

theObject	The object in which to store the OOP.
atIndex	The index into <i>theObject</i> 's named instance variables at which to store
	the OOP.
theOop	The OOP to be stored.

Result Arguments

theObject The resulting object with the new OOP.

Description

This function stores a single OOP into an object's named instance variable at the specified index, using structural access.

364

GemStone Systems, Inc.

In the following example, assume that you've defined the class Component and populated the set AllComponents, as shown in the example for the **GciFetchVaryingOop** function on page 179.

```
OopType aComponent;
OopType theName;
OopType newValue;
/* C constants to match Smalltalk class definition */
#define COMPONENT OFF PARTNUMBER 1L
#define COMPONENT_OFF_NAME
                                 2L
#define COMPONENT_OFF_COST
                                 ЗL
/* retrieve a random instance of class Component */
aComponent = GciExecuteStr("AllComponents select:
                                       [i|i.partnumber = 1234]");
/* assign a new value to the name instance variable of aComponent
*/
newValue = a_new_value;
GciStoreNamedOop(aComponent, COMPONENT OFF NAME, newValue);
/* alternate approach: assign a new value to a named instance
variable without knowing its offset at compile time */
GciStoreNamedOop(aComponent,
GciIvNameToIdx(GciFetchClass(aComponent), "name"), newValue);
```

See Also

GciFetchNamedOop, page 157 GciFetchNamedOops, page 159 GciStoreIdxOop, page 360 GciStoreNamedOops, page 366

April 2008

GemStone Systems, Inc.

GciStoreNamedOops

Store one or more OOPs into an object's named instance variables.

Syntax

<pre>void GciStoreNamedOops(theObject, startIndex, theOops, numOops)</pre>		
ОорТуре	theObject;	
long	startIndex;	
const OopType	theOops[];	
ArraySizeType	numOops;	

Input Arguments

theObject	The object in which to store the OOPs.
startIndex	The index into <i>theObject</i> 's named instance variables at which to
	begin storing OOPs.
theOops	The array of OOPs to be stored.
numOops	The number of OOPs to store. If (numOops+startIndex) exceeds the number of named instance variables in <i>theObject</i> , an error is generated.

Result Arguments

theObject The resulting object with the new OOPs.

Description

This function uses structural access to store multiple OOPs from a C array into an object's named instance variables, beginning at the specified index.

366

GemStone Systems, Inc.

In the following example, assume that you've defined the class Component and populated the set AllComponents, as shown in the example for the **GciFetchVaryingOop** function on page 179.

```
OopType aComponent;
ArraySizeType namedSize
long
        i;
OopType *oBuffer;
/* retrieve a random instance of class Component */
aComponent = GciExecuteStr(
               "AllComponents select:[i|i.partnumber = 1234]");
/* store named instance variables without knowing how many at
compile time */
namedSize = GciFetchNamedSize(aComponent);
oBuffer = (OopType *) malloc( namedSize * sizeof(OopType));
for (i=0; i < namedSize; i++) {</pre>
oBuffer[i] = a_new_value; }
                              /* assign new values */
GciStoreNamedOops(aComponent, 1L, oBuffer, namedSize);
```

See Also

GciFetchNamedOop, page 157 GciFetchNamedOops, page 159 GciReplaceOops, page 329 GciReplaceVaryingOops, page 331 GciStoreIdxOop, page 360 GciStoreIdxOops, page 362 GciStoreNamedOop, page 364 GciStoreNamedOops, page 366 GciStoreOops, page 370

GemStone Systems, Inc.

GciStoreOop

Store one OOP into an object's instance variable.

Syntax

void GciStoreOop(tl	heObject, atIndex, theOop)
OopType	theObject;
long	atIndex;
OopType	theOop;

Input Arguments

his function
nstance
ject's array of
nstance
bles.
r

Result Arguments

	theObject	The resulting object.
--	-----------	-----------------------

Description

This function stores a single OOP into an object at the specified index, using structural access. Note that this function cannot be used for NSCs. To add an object to an NSC, use the **GciAddOopToNsc** function on page 85.

368

GemStone Systems, Inc.

In the following example, assume that you've defined the class Component and populated the set AllComponents, as shown in the example for the **GciFetchVaryingOop** function on page 179.

```
OopType aComponent;
OopType newValue;
/* C constants to match Smalltalk class definition */
#define COMPONENT_OFF_NAME 2L
/* retrieve a random instance of class Component */
aComponent = GciExecuteStr(
               "AllComponents select:[i|i.partnumber = 1234]");
/* Two ways to assign new value to the name instance variable of
   aComponent */
newValue = an_oop;
GciStoreOop(aComponent, COMPONENT_OFF_NAME, newValue);
GciStoreNamedOop(aComponent, COMPONENT OFF NAME, newValue);
/* Two ways to assign a new value to the 3rd element of
   aComponent's parts list without knowing exactly how many named
   instance variables exist */
GciStoreOop(aComponent, GciFetchNamedSize(aComponent) + 3L,
            newValue);
GciStoreIdxOop(aComponent, 3L, newValue);
```

See Also

GciAddOopToNsc, page 85 GciFetchVaryingOop, page 179 GciFetchVaryingOops, page 182 GciFetchOops, page 170 GciStoreOops, page 370

April 2008

GemStone Systems, Inc.

GciStoreOops

Store one or more OOPs into an object's instance variables.

Syntax

void GciStoreOops(theObject	t, startIndex, theOops, numOops)
ОорТуре	theObject;
long	startIndex;
const OopType	theOops[];
ArraySizeType	numÕops;

Input Arguments

theObject	The object in which to store the OOPs.
startIndex	The index into <i>theObject</i> at which to begin storing OOPs. This
	function does not distinguish between named and unnamed
	instance variables. Indices are based at the beginning of an object's
	array of instance variables. In that array, the object's named instance
	variables are followed by its unnamed instance variables.
theOops	The array of OOPs to be stored.
numOops	The number of OOPs to store.

Result Arguments

theObject The resulting object.

Description

This function uses structural access to store multiple OOPs from a C array into a pointer object, beginning at the specified index. Note that this call cannot be used with NSCs. To add multiple OOPs to an NSC, use the **GciAddOopsToNsc** function on page 86.

370

GemStone Systems, Inc.

In the following example, assume that you've defined the class Component and populated the set AllComponents, as shown in the example for the **GciFetchVaryingOop** function on page 179.

```
OopType aComponent;
OopType newValues[10];
ArraySizeType namedSize;
/* retrieve a random instance of class Component */
aComponent = GciExecuteStr(
            "AllComponents select:[i|i.partnumber = 1234]");
/* Assign new values to the named instance variables PLUS the
   first 5 elements of aComponent's parts list */
namedSize = GciFetchNamedSize(aComponent);
newValues[0] = a_new_value;
newValues[namedSize-1 + 5] = an oop;
/* newValues[0..namedSize-1] are named instVar values */
/* newValues[namedSize] is first indexed instVar value */
GciStoreOops(aComponent, 1L, newValues, namedSize + 5);
/* Two ways to assign new values to the first 5 elements of
aComponent's parts list */
namedSize = GciFetchNamedSize(aComponent);
for (i=0; i < namedSize; i++) {</pre>
newValues[i] = a_value;
}
GciStoreOops(aComponent, namedSize + 1, newValues, 5);
GciStoreIdxOops(aComponent, 1, newValues, 5);
```

GemStone Systems, Inc.

See Also

GciAddOopsToNsc, page 86 GciFetchNamedOops, page 159 GciFetchOop, page 168 GciFetchOops, page 170 GciFetchVaryingOop, page 179 GciReplaceOops, page 329 GciReplaceVaryingOops, page 331 GciStoreIdxOops, page 362 GciStoreNamedOops, page 366 GciStoreOop, page 368 GciStoreOops, page 370

372

GemStone Systems, Inc.

GciStorePaths

Store selected multiple OOPs into an object tree.

Syntax

BoolType GciStorePaths(theOops, numOops, paths, pathSizes, numPaths, newValues,

	· · · F · · · · · · · · · · · · · · · ·
	failCount)
const OopType	theOops[];
ArraySizeType	numOops;
const long	paths[];
const long	pathSizes[];
ArraySizeType	numPaths;
const OopType	newValues[];
long *	failCount;

Input Arguments

theOops	A collection of OOPs into which you want to store new values.
numOops	The size of <i>theOops</i> .
paths	An array of integers. This one-dimensional array contains the
-	elements of all constituent paths, laid end to end.
pathSizes	An array of integers. Each element of this array is the length of the
-	corresponding path in the <i>paths</i> array (that is, the number of
	elements in each constituent path).
numPaths	The number of paths in the <i>paths</i> array. This should be the same as
	the number of integers in the <i>pathSizes</i> array.
newValues	An array containing the new values to be stored into <i>theOops</i> .

Result Arguments

failCount	A pointer to a long that indicates which element of the <i>newValues</i>
	array could not be successfully stored. If all values were
	successfully stored, failCount is 0. If the ith store failed, failCount is i

GemStone Systems, Inc.

Return Value

Returns TRUE if all values were successfully stored. Returns FALSE if the store on any path fails for any reason.

Description

This function allows you to store multiple objects at selected positions in an object tree with a single GemBuilder call, exporting only the desired information to the database.

NOTE

This function is most useful with applications that are linked with GciRpc (the "remote procedure call" version of GemBuilder). If your application will be linked with GciLnk (the "linkable" GemBuilder), you'll usually achieve best performance by using the simple **GciFetch**... and **GciStore**... functions rather than object traversal. For more information, see "GciRpc and GciLnk" on page 35.

Each path in the *paths* array is itself an array of longs. Those longs are offsets that specify a path along which to store objects. In each path, a positive integer x refers to an offset within an object's named instance variables, while a negative integer -x refers to an offset within an object's indexed instance variables. (The function **GciStrToPath** allows you to convert path information from its string representation, in which each element is the name of an instance variable, to the equivalent element of this paths array.)

The *newValues* array contains (*numOops* * *numPaths*) elements, stored in the following order:

[0,0]..[0,numPaths-1]..[1,0]..[1,numPaths-1].. [numOops-1,0]..[numOops-1,numPaths-1]

The first element of this newValues array is stored along the first path into the first element of *theOops*. New values are then stored into the first element of *theOops* along each remaining element of the paths array. Similarly, new values are stored into each subsequent element of *theOops*, until all paths have been applied to all its elements.

The new value to be stored into object i along path j is thus represented as:

```
newValues[ ((i-1) * numPaths) + (j-1) ]
```

The expressions i-1 and j-1 are used because C has zero-based arrays.

374

GemStone Systems, Inc.

If the store on any path fails for any reason, this function stops and generates a GemBuilder error. Any objects that were successfully stored before the error occurred will remain stored.

Examples

Example 1: Calling sequence for a single object and a single path

```
OopType anOop; /* the OOP to use as the root of the path */
long aPath[5]; /* the path itself */
long aSize; /* the size of the path */
OopType newValue;
long failCount;
GciStorePaths(&anOop, 1, aPath, &aSize, 1, &newValue, &failCount);
```

Example 2: Calling sequence for multiple objects with a single path

Example 3: Calling sequence for a single object with multiple paths

April 2008

GemStone Systems, Inc.

&failCount);

Example 4: Calling sequence for multiple objects with multiple paths

376

GemStone Systems, Inc.

Example 5: Integrated Code

In the following example, assume that you've defined the class Component and populated the set AllComponents, as shown in the example for the **GciFetchVaryingOop** function on page 179.

```
OopType aComponent;
OopType SourceObjs[10];
OopType newValues[10];
long
       pathSizes[10];
       paths[10];
long
char * newName;
BoolType success;
/* retrieve a random instance of class Component */
aComponent = GciExecuteStr(
            "AllComponents select:[i|i.partnumber = 1234]");
/* assign a new value to the name instVar of 5th element of
aComponent's parts list */
SourceObjs[0] = aComponent;
paths[0] = -5;
paths[1] = GcilvNameToIdx(GciFetchClass(aComponent), "name");
pathSizes[0] = 2;
newValues[1] = GciNewOop(OOP_CLASS_STRING);
newName = "Wing Assembly";
GciStoreBytes(newValues[1], 1, newName, strlen(newName));
success = GciStorePaths(sourceObjs, 1, paths, pathSizes, 1,
                       newValues);
if (!success)
  { /* error processing */ };
```

See Also

GciFetchPaths, page 172 GciPathToStr, page 296 GciStrToPath, page 390

April 2008

GemStone Systems, Inc.

GciStoreTrav

Store multiple traversal buffer values in objects.

Syntax

void GciStoreTrav(tra	avBuff, behaviorFlag)
ByteType	travBuff[];
long	behaviorFlag;

Input Arguments

travBuff	A traversal buffer, which contains object data to be stored.
behaviorFlag	A flag that determines how the objects should be handled.

Description

The **GciStoreTrav** function stores data from the traversal buffer *travBuff* (a C-language structural description) into multiple GemStone objects. The first element in the traversal buffer is a long integer that indicates how many bytes are stored in the buffer. The remainder of the traversal buffer consists of a series of object reports. Each object report is a C structure of type **GciObjRepSType**, which includes a variable-length data area. **GciStoreTrav** stores data object by object, using one object report at a time. **GciStoreTrav** raises an error if the traversal buffer contains a report for any object of special implementation format.

GciStoreTrav allows you to reduce the number of GemBuilder calls that are required for your application program to store complex objects in the database.

NOTE

This function is most useful with applications that are linked with GciRpc (the "remote procedure call" version of GemBuilder). If your application will be linked with GciLnk (the "linkable" GemBuilder), you'll usually achieve best performance by using the simple **GciFetch**... and **GciStore**... functions rather than object traversal. For more information, see "GciRpc and GciLnk" on page 35.

The value of *behaviorFlag* should be given by using one or more of the following GemBuilder mnemonics: GCI_STORE_TRAV_DEFAULT, GCI_STORE_TRAV_NSC_REP, GCI_STORE_TRAV_CREATE, GCI_STORE_TRAV_CREATE_PERMANENT, and GCI_STORE_TRAV_FINISH_UPDATES. The first of these must be used alone. The others

GemStone Systems, Inc.

April 2008

can either be used alone or can be logically "or"ed together.

GCI_STORE_TRAV_CREATE_PERMANENT has no effect, however, unless it is used with GCI_STORE_TRAV_CREATE. The effect of the mnemonics depends somewhat upon the implementation format of the objects that are stored.

GciStoreTrav can create new objects and store data into them, or it can modify existing objects with the data in their object reports, or a combination of the two. By default (GCI_STORE_TRAV_DEFAULT), it can only modify existing objects, and it raises an error if an object does not already exist.

When GCI_STORE_TRAV_CREATE is used, it modifies any object that already exists and creates a new object when an object does not exist. Naturally, any new object is initialized with the data in its object report. If GCI_STORE_TRAV_CREATE_PERMANENT is not used, then a new object is created in temporary object space and the garbage collector will make the object permanent only if the object is or becomes referenced by another permanent object. But if GCI_STORE_TRAV_CREATE_PERMANENT is also used, then the object is immediately created as a permanent object, thus providing a performance gain by bypassing the garbage collector.

When GCI_STORE_TRAV_FINISH_UPDATES is used, **GciStoreTrav** automatically executes **GciProcessDeferredUpdates** after processing the last object report in the traversal buffer.

When **GciStoreTrav** modifies an existing object of byte or pointer format, it replaces that object's data with the data in its object report, regardless of *behaviorFlag*. All instance variables, named (if any) or indexed (if any), receive new values. Named instance variables for which values are not given in the object report are initialized to nil or to zero. Indexable objects may change in size; the object report determines the new number of indexed variables.

Contrast byte and pointer object handling with the default when **GciStoreTrav** modifies an existing NSC. It replaces all named instance variables of the NSC (if any), but adds further data in its object report to the unordered variables, increasing its size. If *behaviorFlag* indicates GCI_STORE_TRAV_NSC_REP, then it removes all existing unordered variables and adds new unordered variables with values from the object report.

GciStoreTrav provides automatic byte swizzling for binary floats.

Use of Object Reports

The **GciStoreTrav** function stores values in GemStone objects according to the object reports contained in *travBuff*. Each object report is of type **GciObjRepSType** (described on page 78), and has two parts: a header (of type **GciObjRepHdrSType**, described on page 79) and a value buffer (an array of values of the object's instance variables). **GciStoreTrav** uses the fields in each object report as follows:

April 2008

GemStone Systems, Inc.

hdr.valueBuffSize

The size (in bytes) of the value buffer, where object data is stored. If *objId* is a binary float and *valueBuffSize* differs from the actual size for objects of *objId*'s class, then **GciStoreTrav** raises an error.

hdr.namedSize

Ignored by this function.

hdr.idxSize

Used only if the object is indexable. The number of indexed variables in the object stored by **GciStoreTrav** is never less than this quantity. It may be more if the value buffer contains enough data. **GciStoreTrav** stores all the indexed variables that it finds in the value buffer. If an existing object has more indexed variables, then it also retains the extras, up to a total of *idxSize*, and removes any beyond *idxSize*. If *idxSize* is larger than the number of indexed variables in both the current object and the value buffer, then **GciStoreTrav** creates slots for elements in the stored object up to index *idxSize* and initializes any added elements to nil.

hdr.firstOffset

Ignored for NSC objects. The absolute offset into the target object at which to begin storing values from the value buffer. The absolute offset of the object's first named instance variable (if any) is one; the offset of its first indexed variable (if any) is one more than the number of its named instance variables. Values are stored into the object in the order that they appear in the value buffer, ignoring the boundary between named and indexed variables. Variables whose offset is less than *firstOffset* (if any) are initialized to nil or zero. For nonindexable objects, **GciStoreTrav** raises an error if *valueBuffSize* and *firstOffset* imply a size that exceeds the actual size of the object. If *objId* is a binary float and *firstOffset* is not one, then **GciStoreTrav** raises an error.

hdr.objId

The OOP of the object to be stored.

hdr.oclass

Used only when creating a new object, to identify its intended class.

hdr.segment

The segment in which to store the object. This value may be different from the segment where an existing object is currently stored. The value OOP_NIL implies that the current segment is used.

hdr.objSize

Ignored by this function. The function sets the object's size.

hdr.objImpl

Must be consistent with the object's implementation.

380

GemStone Systems, Inc.

hdr.isInvariant

Boolean value. If equal to 1 (true), then set the stored object to be invariant. **GciStoreTrav** raises an error if you try to store an existing object that is already invariant.

hdr.isIndexable

Ignored by this function.

u.bytes[]

The value buffer of an object of byte format.

u.oops[]

The value buffer of an object of pointer or NSC format.

Handling Error Conditions

If you get a runtime error while executing **GciStoreTrav**, the recommended course of action is to abort the current transaction.

See Also

GciMoreTraversal, page 226 GciNbMoreTraversal, page 247 GciNbStoreTrav, page 255 GciNbTraverseObjs, page 260 GciNewOopUsingObjRep, page 268 GciProcessDeferredUpdates, page 314 GciStoreTravDo, page 382 GciTraverseObjs, page 397

GemStone Systems, Inc.

GciStoreTravDo

Store multiple traversal buffer values in objects, execute the specified code, and return the resulting object.

Syntax

382

OopType GciStoreTravDo(*args*) GciStoreTravDoArgsSType **args*;

Input Arguments

A GciStoreTravD fields:	oArgsSType structure containing the following
ByteType*	<i>storeTravBuff</i> The traversal buffer. For details, see "GciStoreTrav" on page 378.
long	<i>behaviorFlag</i> A flag that determines how the objects should be handled. For details, see "GciStoreTrav" on page 378.
BoolType	<pre>doPerform If this field is TRUE, the function executes a perform, as described in "GciPerformNoDebug" on page 301; if FALSE, then executeString, as described in "GciExecuteStrFromContext" on page 143.</pre>
long	<i>doFlags</i> Flags to disable or permit asynchronous events and debugging in Smalltalk, as described in "GciPerformNoDebug" on page 301. These flags apply whether <i>doPerform</i> is TRUE or FALSE.
The union of two nested structures: The first containing the input fields for the ca GciPerformNoDebug (see page 301).	
	The second containing the input fields for the call to GciExecuteStrFromContext (see page 143).
	fields: ByteType* long BoolType long

GemStone Systems, Inc.

oopType*	<i>alteredTheOops</i> An array allocating memory for OOPs of objects that will be modified as a consequence of executing the specified code. For more information, see "GciAlteredObjs" on page 89.
ArraySizeType	<i>alteredNumOops</i> The number of OOPs in the previous array. On input, the sender must set this to the anticipated size of <i>alteredTheOops</i> . Upon completion, this field indicates the number of OOPs actually written to <i>alteredTheOops</i> .
oopType*	<i>alteredSymbolBuf</i> An array allocating memory for oldSymbolOop/ canonicalSymbolOop pairs that will be modified as a consequence of executing the specified code.
ArraySizeType	<i>alteredNumPairs</i> The number of pairs in the previous array. On input, the sender must set this to the anticipated size of <i>alteredSymbolBuf</i> . Upon completion, this field indicates the number of pairs actually written to <i>alteredSymbolBuf</i> .
BoolType	<i>alteredCompleted</i> Upon output, TRUE if the previous arrays contain the complete set of objects modified as a result of executing the specified code; false otherwise. If FALSE, call GciAlteredObjs for the rest of the modified objects.

Return Value

Returns the OOP of the result of executing the specified code. In case of error, this function returns OOP_NIL.

Description

The **GciStoreTravDo** function works exactly as "GciStoreTrav" on page 378, and also executes the supplied code in the same network round-trip.

April 2008

GemStone Systems, Inc.

The description of "GciStoreTrav" on page 378 explains the first two arguments. If the value of the third argument is TRUE, see "GciPerformNoDebug" on page 301 for details of the next five arguments—flags to enable or disable asynchronous events, and the first nested structure.

If the value of the third argument is FALSE, see "GciExecuteStrFromContext" on page 143 for details on next set of arguments—flags to enable or disable asynchronous events, and the second nested structure of five arguments.

The last five input arguments supply needed output after the function has completed. Read *alteredTheOops* to get the OOPs of the objects that were modified; read *alteredSymbolBuf* to get the pairs of symbols and symbol dictionaries for symbol canonicalization; finally, read *alteredCompleted* to determine if the array as originally allocated was large enough to hold all the modified objects. If the value is false, the array was too small and holds only some of the modified objects; in this case, call GciAlteredObjs for the rest.

Handling Error Conditions

If you get a run time error while executing **GciStoreTravDo**, we recommend that you abort the current transaction.

See Also

GciAlteredObjs, page 89 GciExecuteStrFromContext, page 143 GciMoreTraversal, page 226 GciNbMoreTraversal, page 247 GciNbStoreTrav, page 255 GciNbTraverseObjs, page 260 GciNewOopUsingObjRep, page 268 GciPerformNoDebug, page 301 GciProcessDeferredUpdates, page 314 GciStoreTrav, page 378 GciTraverseObjs, page 397

384

GemStone Systems, Inc.

GciStoreTravDoTrav

Combine a GciStoreTravDo() call and a GciClampedTrav() call into a single function.

Syntax

OopType GciStoreTravDoTrav(*args*) GciStoreTravDoArgsSType **STDargs*; GciClampedTravArgsSType **CTargs*;

Input Arguments

STDargs	A GciStoreTravDoArgsSType structure. For details, refer to the
	discussion of GciStoreTravDo on page 382.
CTargs	A GciClampedTravArgsSType structure. For details, see the
	discussion of GciNbClampedTrav on page 231.

Return Value

Returns the OOP returned by the perform/execute. Returns OOP_NIL on failure.

Description

This function allows the client to execute behavior on the Gem and return the traversal of the result object in a single network round-trip.

See Also

GciClampedTrav, page 101 GciStoreTrav, page 378 GciStoreTravDo, page 382

GemStone Systems, Inc.

GciStrKeyValueDictAt

Find the value in a symbol KeyValue dictionary at the corresponding string key.

Syntax

<pre>void GciStrKeyValueDictAt(theDict, keyString, value)</pre>		
OopType	theDict;	
const char *	keyString;	
OopType *	value;	

Input Arguments

theDict	The OOP of a SymbolKeyValueDictionary.
keyString	The OOP of a key in the SymbolKeyValueDictionary.

Result Arguments

value A pointer to the variable that is to receive the OOP of the returned value.

Description

Returns the value in symbol KeyValue dictionary *theDict* that corresponds to key *keyString*. If an error occurs or *keyString* is not found, *value* is OOP_ILLEGAL. KeyValue dictionaries do not have associations, so no association is returned. **GciStrKeyValueDictAt** is equivalent to **GciStrKeyValueDictAtObj** except that the key is a character string, not an object.

386

GemStone Systems, Inc.

GciStrKeyValueDictAtObj

Find the value in a symbol KeyValue dictionary at the corresponding object key.

Syntax

void GciStrKeyValueDictAtObj(*theDict, keyObj, value*) OopType *theDict*; OopType *keyObj*; OopType * *value*;

Input Arguments

theDict	The OOP of a SymbolKeyValueDictionary.
keyObj	The OOP of a key in the SymbolKeyValueDictionary.

Result Arguments

value A pointer to the variable that is to receive the OOP of the returned value.

Description

Returns the value in symbol KeyValue dictionary *theDict* that corresponds to key *keyObj*. If an error occurs or *keyObj* is not found, *value* is OOP_ILLEGAL. KeyValue dictionaries do not have associations, so no association is returned. Equivalent to the Smalltalk expression:

```
^ #[ theDict at:keyObj]
```

GemStone Systems, Inc.

GciStrKeyValueDictAtObjPut

Store a value into a symbol KeyValue dictionary at the corresponding object key.

Syntax

<pre>void GciStrKeyValueDictAtObjPut(theDict, keyObj, theValue)</pre>		
OopType	theDict;	
OopType	keyObj;	
OopType	the Value;	

Input Arguments

theDict	The OOP of the SymbolKeyValueDictionary into which the object is
	to be stored.
keyObj	The OOP of the key under which the object is to be stored.
theValue	The OOP of the object to be stored in the
	SymbolKeyValueDictionary.

Description

Adds object *theValue* to symbol KeyValue dictionary *theDict* with key *keyObj*. Equivalent to the Smalltalk expression:

theDict at: keyObj put: theValue

388

GemStone Systems, Inc.

GciStrKeyValueDictAtPut

Store a value into a symbol KeyValue dictionary at the corresponding string key.

Syntax

void GciStrKeyValueDictAtPut(*theDict, keyString, theValue*) OopType *theDict;* const char * *keyString;* OopType *theValue;*

Input Arguments

theDict	The OOP of the SymbolKeyValueDictionary into which the object is
	to be stored.
keyString	The string key under which the object is to be stored.
theValue	The OOP of the object to be stored in the
	SymbolKeyValueDictionary.

Description

Adds object *theValue* to symbol KeyValue dictionary *theDict* with key *keyString*. **GciStrKeyValueDictAtPut** is equivalent to **GciStrKeyValueDictAtObjPut**, except the key is a character string, not an object.

GemStone Systems, Inc.

GciStrToPath

Convert a path representation from string to numeric.

Syntax

BoolType GciStrToPath(aClass, pathString, maxPathSize, resultPathSize, resultPath)

OopType	aClass;
const char	<pre>pathString[];</pre>
ArraySizeType	maxPathSize;
ArraySizeType *	resultPathSize;
long	resultPath[];

Input Arguments

aClass	The class of the object for which this path will apply. That is, for each instance of this class, store or fetch objects along the designated path.
pathString	The (null-terminated) path string to be converted to the equivalent numeric array.
maxPathSize	The maximum allowable size of the resulting path array (the number of elements). This is the size of the buffer that will be allocated for the resulting path array.

Result Arguments

resultPathSize	A pointer to the actual size of <i>resultPath</i> .
resultPath	The resulting array of integers. Those integers are offsets that
	specify a path from which to fetch objects. A positive integer x refers
	to an object's xth named instance variable. When a path goes
	through an indexed instance variable (an Array element, for
	example), the position of that object must be represented by a
	negative integer. The third element of an Array, for example, would
	be denoted in a path by -3.

390

GemStone Systems, Inc.

Return Value

Returns TRUE if the path string was successfully translated to an array of integer offsets. Returns FALSE otherwise.

Description

The functions **GciFetchPaths** and **GciStorePaths** allow you to specify paths along which to fetch from, or store into, objects within an object tree.

NOTE:

This function is most useful with applications that are linked with GciRpc (the "remote procedure call" version of GemBuilder). If your application will be linked with GciLnk (the "linkable" GemBuilder), you'll usually achieve best performance by using the simple **GciFetch**... and **GciStore**... functions rather than object traversal. For more information, see "GciRpc and GciLnk" on page 35.

A path may be represented as a string, in which each element is the name of an instance variable (for example, 'address.zip', in which *zip* is an instance variable of *address*.) Alternatively, a path may be represented as an array of integers, in which each step along the path is represented by the corresponding integral offset from the beginning of an object (for example, an array containing the integers 5 and 2 would represent the offsets of the fifth and second instance variables, respectively).

This function (**GciStrToPath**) converts the string representation of a path to its equivalent numeric representation, for use with **GciFetchPaths** or **GciStorePaths**.

For more information about paths, see the description of the **GciFetchPaths** function on page 172.

Restrictions

Note that **GciStrToPath** can convert a numeric path only if the instance variables of the specified Smalltalk class (*aClass*) are constrained in such a way that the path is guaranteed to be valid for all instances.

If your application doesn't impose GemStone constraints on classes of all objects from which you to fetch, then you'll need to maintain your paths as arrays of integers.

Error Conditions

The following errors may be generated by this function:

April 2008

GemStone Systems, Inc.

```
GCI_ERR_RESULT_PATH_TOO_LARGE
The resultPath was larger than the specified maxPathSize
```

- RT_ERR_STR_TO_PATH_IVNAME One of the instance variable names in the path string was invalid
- RT_ERR_STR_TO_PATH_CONSTRAINT One of the instance variables in the path string was not sufficiently constrained

Example

In the following example, assume that you've defined the class Component and populated the set AllComponents, as shown in the example for the **GciFetchVaryingOop** function on page 179.

```
OopType aComponent;
OopType oSourceObjs[10];
OopType oResults[10];
ArraySizeType pathSize;
long
        paths[10];
ArraySizeType actualSize;
/* retrieve a random instance of class Component */
aComponent = GciExecuteStr(
               "AllComponents select:[i|i.partnumber = 1234]");
/* fetch the name instVar of the first 10 elements of
    aComponent's part list*/
actualSize = GciFetchVaryingOops(aComponent, 1, oSourceObjs, 10);
GciStrToPath(GciFetchClass(aComponent), "name", 10, &pathSize,
             paths);
GciFetchPaths(oSourceObjs, actualSize, paths, &pathSize, 1,
             oResults);p
```

See Also

GciFetchPaths, page 172 GciPathToStr, page 296 GciStorePaths, page 373

GemStone Systems, Inc.

April 2008

GciSymDictAt

Find the value in a symbol dictionary at the corresponding string key.

Syntax

<pre>void GciSymDictAt(theDict, keyString, value, association)</pre>		
OopType	theDict;	
const char *	keyString;	
OopType *	value;	
OopType *	association;	

Input Arguments

theDict	The OOP of a SymbolDictionary.
keyString	The OOP of a key in the SymbolDictionary.

Result Arguments

value	A pointer to the variable that is to receive the OOP of the returned value.
association	A pointer to the variable that is to receive the OOP of the association.

Description

Returns the value in symbol dictionary *theDict* that corresponds to key *keyString*. If an error occurs or *keyString* is not found, *value* is OOP_ILLEGAL. If *association* is not NULL and an error does not occur, stores the OOP of the association for *keyString* at **association*, or stores OOP_ILLEGAL if *keyString* was not found. Equivalent to **GciSymDictAtObj** except that the key is a character string, not an object.

To operate on kinds of Dictionary other than SymbolDictionary, such as KeyValueDictionary, use **GciPerform** or **GciSendMsg**, since the KeyValueDictionary class is implemented in Smalltalk. If your dictionary will be large (greater than 20 elements) a KeyValueDictionary is more efficient than a SymbolDictionary.

GemStone Systems, Inc.

GciSymDictAtObj

Find the value in a symbol dictionary at the corresponding object key.

Syntax

<pre>void GciSymDictAtObj(theDict, keyObj, value, association)</pre>		
ОорТуре	theDict;	
ОорТуре	keyObj;	
OopType *	value;	
OopType *	association;	

Input Arguments

theDict	The OOP of a SymbolDictionary.
keyObj	The OOP of a key in the SymbolDictionary.

Result Arguments

value	A pointer to the variable that is to receive the OOP of the returned
	value.
association	A pointer to the variable that is to receive the OOP of the association.

Description

Returns the value in symbol dictionary *theDict* that corresponds to key *keyObj*. If an error occurs or *keyObj* is not found, *value* is OOP_ILLEGAL. If *association* is not NULL and an error does not occur, stores the OOP of the association for *keyObj* at **association*, or stores OOP_ILLEGAL if *keyObj* was not found. Similar to the Smalltalk expression:

^ #[theDict at:keyObj, theDict: associationAt:keyObj]

394

GemStone Systems, Inc.

GciSymDictAtObjPut

Store a value into a symbol dictionary at the corresponding object key.

Syntax

void GciSymDictAtObjPut(*theDict, keyObj, theValue*) OopType *theDict*; OopType *keyObj*; OopType *theValue*;

Input Arguments

theDict	The OOP of the SymbolDictionary into which the value is to be
	stored.
keyObj	The OOP of the key under which the value is to be stored.
theValue	The OOP of the object to be stored in the SymbolDictionary.

Description

Adds object *theValue* to symbol dictionary *theDict* with key *keyObj*. Equivalent to the Smalltalk expression:

theDict at: keyObj put: theValue

GemStone Systems, Inc.

GciSymDictAtPut

Store a value into a symbol dictionary at the corresponding string key.

Syntax

<pre>void GciSymDictAtPut(theDict, keyString, theValue)</pre>		
OopType	theDict;	
const char *	keyString;	
OopType	theValue;	

Input Arguments

theDict	The OOP of the SymbolDictionary into which the object is to be
	stored.
keyString	The string key under which the object is to be stored.
theValue	The OOP of the object to be stored in the SymbolDictionary.

Description

Adds object *theValue* to symbol dictionary *theDict* with key *keyString*. Equivalent to **GciSymDictAtObjPut**, except the key is a character string, not an object.

396

GemStone Systems, Inc.

GciTraverseObjs

Traverse an array of GemStone objects.

Syntax

BoolType GciTraverseObjs	(theOops, numOops, travBuff, travBuffSize, level)
const OopType	theOops[];
ArraySizeType	numOops;
ByteType	travBuff[];
ArraySizeType	travBuffSize;
long	level;

Input Arguments

theOops	An array of OOPs representing the objects to traverse.
numOops	The number of elements in <i>theOops</i> .
travBuffSize	The number of bytes in <i>travBuff</i> .
level	Maximum traversal depth. When the level is 1, an object report is
	written to the traversal buffer for each element in <i>theOops</i> . When
	level is 2, an object report is also obtained for the instance variables
	of each level-1 object. When level is 0, the number of levels in the
	traversal is not restricted.

Result Arguments

travBuff A buffer in which the results of the traversal will be placed.

Return Value

Returns FALSE if the traversal is not yet completed. Returns TRUE if there are no more objects to be returned by subsequent calls to **GciMoreTraversal**.

GemStone Systems, Inc.

Description

This function allows you to reduce the number of GemBuilder calls that are required for your application program to obtain information about complex objects in the database.

NOTE

This function is most useful with applications that are linked with GciRpc (the "remote procedure call" version of GemBuilder). If your application will be linked with GciLnk (the "linkable" GemBuilder), you'll usually achieve best performance by using the simple **GciFetch**... and **GciStore**... functions rather than object traversal. For more information, see "GciRpc and GciLnk" on page 35.

There are no built-in limits on how much information can be obtained in the traversal. You can use the *level* argument to restrict the size of the traversal.

GciTraverseObjs provides automatic byte swizzling for binary floats.

Organization of the Traversal Buffer

The first element placed in a traversal buffer is a long integer that indicates how many bytes were actually stored in the buffer by this function. The remainder of the traversal buffer consists of a series of object reports, each of which is of type **GciObjRepSType**, as follows:

```
long
```

```
actualBufferSize;
How many bytes were actually stored in the traversal buffer by this function (used by
```

```
GciFindObjRep); travBuff[actualBufferSize - 1] is the final byte written.
```

```
GciObjRepSType
report_i;
An object report.
```

```
GciObjRepSType
    report_j;
    Another object report.
```

In order for the traversal buffer to accommodate *m* objects, each of which is of size *n* bytes, your application should allocate at least enough memory so that the traversal buffer's size can be assigned according to the following formula:

398

GemStone Systems, Inc.

The macro GCI_ALIGN ensures that the value buffer portion of each object report begins at a word boundary.

This function ensures that each object report header and value buffer begins on a word boundary. To provide proper alignment, 0 to 3 bytes may be inserted between each header and value buffer.

The Value Buffer

The object report's *value buffer* begins at the first byte following the object report header. For byte objects, the value buffer (*u.bytes*[]) is an array of type **ByteType**; for pointer objects and NSCs, the buffer (*u.oops*[]) is an array of type **OopType**. The size of the report's value buffer (*hdr.valueBuffSize*) is the number of bytes of the object's value returned by this traversal. That number is no greater than the size of the object.

To obtain a pointer to the value buffer, use the macro

```
GCI_VALUE_BUFF(theReport)
```

How This Function Works

This section explains how **GciTraverseObjs** stores object reports in the traversal buffer and values in the value buffer.

1. First, **GciTraverseObjs** verifies that the traversal buffer is large enough to accommodate at least one object report header (**GciObjRepHdrSType**). If the buffer is too small, GemBuilder returns an error.

```
/* useful macros to simplify the code */
#define OHDR_SIZE ((long)GCI_ALIGN(sizeof(GciObjRepHdrSType)))
#define MIN_TBUF_SIZE (OHDR_SIZE + sizeof(long))
/* check traversal buffer for minimum size */
if (travBuffSize < (MIN_TBUF_SIZE))
    /* ERROR: not big enough for one object report header */</pre>
```

- 2. For each object in the traversal, **GciTraverseObjs** discovers if there is enough space left in the traversal buffer to store both the object report header and the object's values. If there isn't enough space remaining, the function returns 0, and your program can call **GciMoreTraversal** to continue the traversal. Otherwise (if there is enough space), the object's values are stored in the traversal buffer.
- 3. When there are no more objects left to traverse, **GciTraverseObjs** returns a nonzero value to indicate that the traversal is complete.

April 2008

GemStone Systems, Inc.

Special Objects

For each occurrence of an object with a special implementation (that is, an instance of SmallInteger, Character, Boolean, or UndefinedObject) contained in *theOops*, this function will return an accurate object report. For any special object encountered at some deeper point in the traversal, no object report will be generated.

Authorization Violations

If the user is not authorized to read some object encountered during the traversal, the traversal will continue. No value will be placed in the object report's value buffer, but the report for the forbidden object will contain the following values:

hdr.valueBuffSize0 hdr.namedSize0 hdr.idxSize 0 hdr.firstOffset1 hdr.objId theOop hdr.oclass OOP_NIL hdr.segment OOP_NIL hdr.objSize 0 hdr.objImpl GC_FORMAT_SPECIAL hdr.isInvariant0

Incomplete Object Reports

To check the completeness of an object report's value, examine its *hdr.objSize* field, which contains the size of the GemStone object represented by the object report. If *hdr.objSize* is expressed in terms of bytes, then you can compare it directly to the object report's *hdr.valueBuffSize*, which contains the size of the portion of the object that was actually imported into the object report. If the two numbers are not the same, then you have an incomplete object report.

If *hdr.objSize* is expressed in terms of OOPs, as it will be for OOP-based objects, then you must multiply by 4 before you can compare the value to *hdr.valueBuffSize*.

Continuing the Traversal

When the amount of information obtained in a traversal exceeds the amount of available memory (as specified with *travBuffSize*), your application can break the traversal into manageable amounts of information by issuing repeated calls to **GciMoreTraversal**. Generally speaking, an application can continue to call **GciMoreTraversal** until it has obtained all requested information.

GemStone Systems, Inc.

April 2008

During the entire sequence of **GciTraverseObjs** and **GciMoreTraversal** calls that constitute a traversal, any single object report will be returned exactly once. Regardless of the connectivity of objects in the GemStone database, only one report will be generated for any non-special object.

When Traversal Can't Be Continued

Naturally, GemStone will not continue an incomplete traversal if there is any chance that changes to the database in the intervening period might have invalidated the previous report or changed the connectivity of the objects in the path of the traversal. Specifically, GemStone will refuse to continue a traversal if, in the interval before attempting to continue, you:

- Modify the objects in the database directly, by calling any of the **GciStore**... or **GciAdd**... functions;
- Call one of the Smalltalk message-sending functions **GciSendMsg**, **GciPerform**, **GciContinue**, or any of the **GciExecute**... functions;
- Abort your transaction, thus invalidating any subsequent information from that traversal.

Any attempt to call **GciMoreTraversal** after one of these actions will generate an error.

Note that this holds true across multiple GemBuilder applications sharing the same GemStone session. Suppose, for example, that you were holding on to an incomplete traversal buffer and the user moved from the current application to another, did some work that required executing Smalltalk code, and then returned to the original application. You would be unable to continue the interrupted traversal.

Example

The following example fetches an object report on a Document object stored in the GemStone database, then obtains more detailed information about the title of that document.

- 1. First, the example calls **GciTraverseObjs** to fetch information about each element of the *docList* (a collection of Document OOPs) from the database into the first traversal buffer (*buff1*).
- 2. Next, the example calls **GciFindObjRep** to scan the buffer for a report on the desired document (*myDocument*).

GemStone Systems, Inc.

- 3. After locating that object report in the traversal buffer, the program obtains the necessary information from the buffer: in this case, the class and size of *myDocument*, a pointer to its value buffer, and the title and author of that document.
- 4. The example calls **GciFindObjRep** again to hunt for a report on *myDocument*'s *title* instance variable.
- 5. Subsequent **GciMoreTraversal** calls may be used to obtain additional object reports pertinent to elements in the specified *docList*.

```
BoolType atEnd;
atEnd = GciTraverseObjs(docList, numOops, buff1, maxSz, level);
/* use GciFindObjRep to scan buff1 for a report on myDocument
(an element in the docList) */
myDocumentReport = GciFindObjRep(buff1, myDocument);
/* get all desired information from buff1 */
myClass = myDocumentReport->class;
mySize = myDocumentReport->size;
value = GCI_VALUE_BUFF(myDocumentReport);
myTitle = value[0];
myAuthor = value[1];
/* Intervening code goes here, in place of this comment */
/* now look for a report on myDocument's title instance var */
titleReport = GciFindObjRep(buff1, myTitle);
theTitle = GCI_VALUE_BUFF(titleReport);
if (!atEnd) /* and you want more information */
   atEnd = GciMoreTraversal(buff2, maxSz);
```

See Also

GciFindObjRep, page 186 GciMoreTraversal, page 226 GciNbMoreTraversal, page 247 GciNbStoreTrav, page 255 GciNbTraverseObjs, page 260

GemStone Systems, Inc.

April 2008

GciNewOopUsingObjRep, page 268 GciObjRepSize, page 277 GciStoreTrav, page 378

GemStone Systems, Inc.

GciUncompress

Uncompress the supplied data, assumed to have been compressed with GciCompress.

Syntax

<pre>int GciUncompress(dest, destLen, source, sourceLen)</pre>			
dest;			
destLen;			
source;			
sourceLen;			

Input Arguments

dest	Pointer to the buffer intended to hold the resulting uncompressed
	data.
destLen	Pointer to the length, in bytes, of the buffer intended to hold the
	uncompressed data.
source	Pointer to the source data to uncompress.
sourceLen	Length, in bytes, of the source data.

Result Arguments

dest The resulting uncompressed data.

Return Value

GciUncompress returns Z_OK (equal to 0) if the decompression succeeded, or various error values if it failed; see the documentation for the uncompress function in the GNU open source library at http://www.gzip.org.

Description

GciUncompress passes the supplied inputs unchanged to the uncompress function in the GNU open source library Version 1.0.4, and returns the result exactly as the GNU uncompress function returns it.

GemStone Systems, Inc.

April 2008

Example

{

```
OopType CompressByteArray(OopType byteArray)
      ByteType *inputBuffer, *outputBuffer;
      unsigned long inputSize, outputSize;
      long result;
      OopType resultOop;
      if (!GcilsKindOfClass(byteArray, OOP_CLASS_BYTE_ARRAY) )
            return OOP_NIL; /* error: input arg isn't byteArray */
      inputSize = (unsigned long) GciFetchSize(byteArray);
      outputSize = inputSize;
      inputBuffer = (ByteType *) malloc( (size_t) inputSize);
      outputBuffer = (ByteType *) malloc( (size_t) outputSize);
      if (inputBuffer == NULL || outputBuffer == NULL) {
            resultOop = OOP_NIL;
      goto COMPRESS_BYTE_ARRAY_FAIL;
      }
      inputSize = (unsigned long) GciFetchBytes(byteArray,
            1, /* start at first element */
            inputBuffer,
            (ArraySizeType) inputSize /* max bytes to fetch */ );
      result = GciCompress( (char *) outputBuffer,
            &outputSize, /* returns as num bytes in output buffer */
            (const char *) inputBuffer,
            inputSize);
      if (result != 0) {
            resultOop = GCI_LONG_TO_OOP(result);
            goto COMPRESS_BYTE_ARRAY_FAIL;
            /* a gzip error, return the error code */
      }
```

April 2008

GemStone Systems, Inc.

See Also

GciCompress, page 112

406

GemStone Systems, Inc.

GciUnsignedLongToOop

Find a GemStone object that corresponds to a C unsigned long integer.

Syntax

OopType GciUnsignedLongToOop(*anUnsignedLong*) unsigned long *anUnsignedLong*;

Input Arguments

anUnsignedLong The C unsigned long integer to be translated into an object.

Return Value

The **GciUnsignedLongToOop** function returns the OOP of a GemStone object whose value is equivalent to the C unsigned long integer value of *anUnsignedLong*.

Description

The **GciUnsignedLongToOop** function translates the C long integer value *anUnsignedLong* into a GemStone object that has the same value.

If the value is in the range 0.. 1073741823, the resulting object is a SmallInteger. If the value is larger than 1073741823, the resulting object is a LargePositiveInteger.

See Also

GciLongToOop, page 222 GCI_LONG_TO_OOP, page 224 GciOopToLong, page 290 GCI_OOP_TO_LONG, page 292 GciOopToUnsignedLong, page 294

April 2008

GemStone Systems, Inc.

GciUserActionInit

Declare user actions for GemStone.

Syntax

void GciUserActionInit()

Description

GciUserActionInit is implemented by the application developer, but it is called by **GciIinit**. It enables Smalltalk to find the entry points for the application's user actions, so that they can be executed from the database.

408

GemStone Systems, Inc.

GciUserActionShutdown

Enable user-defined clean-up for user actions.

Syntax

void GciUserActionShutdown()

Description

GciUserActionShutdown is implemented by the application developer, and is called when a session user action library is unloaded. It enables user-defined clean-up for the application's user actions.

GemStone Systems, Inc.

GCI_VALUE_BUFF

(MACRO) Find a pointer to the value buffer of an object report.

Syntax

char * GCI_VALUE_BUFF(theReport)

Input Arguments

theReport The object report (assumed to be of type GciObjRepSType *) for whose value buffer the pointer is sought.

Result Value

A C pointer to the value buffer of the input object report.

Description

This macro is used during object traversals to obtain a pointer to the value buffer of an object report.

This macro is most useful with applications that are linked with GciRpc (the "remote procedure call" version of GemBuilder). If your application will be linked with GciLnk (the "linkable" GemBuilder), you'll usually achieve best performance by using the simple GciFetch... and GciStore... functions rather than object traversal. For more information, see "GciRpc and GciLnk" on page 35.

Example

```
char * myBytes;
myBytes = (char *)GCI_VALUE_BUFF(&myObjectReport);
```

410

GemStone Systems, Inc.

See Also

GciMoreTraversal, page 226 GciNewOopUsingObjRep, page 268 GciTraverseObjs, page 397

GemStone Systems, Inc.

GciVersion

Return a string that describes the GemBuilder version.

Syntax

const char* GciVersion()

Description

GciVersion returns a string terminated by 0. Version fields in the string are delimited by periods (.). The first field is the major version number, GCI_VER_MAJOR_DIGIT. The second field is the minor version number, GCI_VER_MINOR_DIGIT. Any number of additional fields may exist to describe the exact release of GemBuilder.

For more version information, use the methods in class System in the Version Management category.

412

GemStone Systems, Inc.

Appendix



Reserved OOPs

The GemBuilder for C include file gcioop.ht defines C mnemonics for the OOPs of certain GemStone objects that are already defined in your GemStone software package. Your C application can compare all these mnemonics with any value of type OopType. However, the value of any mnemonic is subject to change without notice in future software releases. Your C application should refer to the OOPs of predefined GemStone objects *by mnemonic name only*.

The following mnemonic names for predefined GemStone objects are available to C programs:

- A value that, strictly speaking, is not an object at all, but that represents a value that is never used to represent any object in the database. You can use this mnemonic to test whether or not an OOP is valid, that is, whether or not it actually points to any GemStone object.
 - OOP_ILLEGAL
- Special objects
 - OOP_NIL (*nil*)
 - OOP_FALSE (FALSE)
 - OOP_TRUE (*true*)

GemStone Systems, Inc.

- Instances of SmallInteger
 - OOP_MinusOne
 - OOP_Zero
 - OOP_One
 - OOP_Two
 - OOP_MAX_SMALL_INT
 - OOP_MIN_SMALL_INT
- Instances of Character
 - OOP_ASCII_NUL represents the first ASCII character OOP
 - 255 other OOPs represent the remaining ASCII characters, but they have no mnemonics
- Instances of JISCharacter
 - OOP_FIRST_JIS_CHAR_OOP
 - OOP_LAST_JIS_CHAR_OOP
- The GemStone Smalltalk kernel classes
 - OOP_CLASS_*className* (in this case, the class name is in capital letters, with words separated by underscore characters)
 - OOP_LAST_KERNEL_OOP (which has the same value as the last class)
 - OOP_CLASS_EXCEPTION
- The GemStone error dictionary
 - OOP_GEMSTONE_ERROR_CAT
- The cluster bucket category
 - OOP_ALL_CLUSTER_BUCKETS

GemStone Systems, Inc.

Appendix **B** *Network Resource String Syntax*

This appendix describes the syntax for network resource strings. A network resource string (NRS) provides a means for uniquely identifying a GemStone file or process by specifying its location on the network, its type, and authorization information. GemStone utilities use network resource strings to request services from a NetLDI.

B.1 Overview

One common application of NRS strings is the specification of login parameters for a remote process (RPC) GemStone application. An RPC login typically requires you to specify a GemStone repository monitor and a Gem service on a remote server, using NRS strings that include the remote server's hostname. For example, to log in from Topaz to a Stone process called "gemserver63" running on node "handel", you would specify two NRS strings:

topaz> set gemstone !@handel!gemserver63
topaz> set gemnetid !@handel!gemnetobject

GemStone Systems, Inc.

Many GemStone processes use network resource strings, so the strings show up in places where command arguments are recorded, such as the GemStone log file. Looking at log messages will show you the way an NRS works. For example:

Opening transaction log file for read, filename = !tcp@oboe#dbf!/user1/gemstone/data/tranlog5.dbf

An NRS can contain spaces and special characters. On heterogeneous network systems, you need to keep in mind that the various UNIX shells have their own rules for interpreting these characters. If you have a problem getting a command to work with an NRS as part of the command line, check the syntax of the NRS recorded in the log file. It may be that the shell didn't expand the string as you expected.

NOTE

Before you begin using network resource strings, make sure you understand the behavior of the software that will process the command.

See each operating system's documentation for a full discussion of its own rules. For example, under the UNIX C shell, you must escape an exclamation point (!) with a preceding backslash ($\$) character:

% waitstone \!tcp@oboe\!gemserver63 -1

If there is a space in the NRS, you can replace the space with a colon (:), or you can enclose the string in quotes (" "). For example, the following network resource strings are equivalent:

```
% waitstone !tcp@oboe#auth:user@password!gemserver63
```

```
% waitstone "!tcp@oboe#auth user@password!gemserver63"
```

B.2 Defaults

The following items uniquely identify a network resource:

- communications protocol— such as TCP/IP
- destination node—the host that has the resource
- authentication of the user—such as a system authorization code
- resource type—such as server, database extent, or task
- environment—such as a NetLDI, a directory, or the name of a log file
- resource name—the name of the specific resource being requested.

GemStone Systems, Inc.

A network resource string can include some or all of this information. In most cases, you need not fill in all of the fields in a network resource string. The information required depends upon the nature of the utility being executed and the task to be accomplished. Most GemStone utilities provide some context-sensitive defaults. For example, the Topaz interface prefixes the name of a Stone process with the **#server** resource identifier.

When a utility needs a value for which it does not have a built-in default, it relies on the system-wide defaults described in the syntax productions in "Syntax" on page B-418. You can supply your own default values for NRS modifiers by defining an environment variable named GEMSTONE_NRS_ALL in the form of the *nrs-header* production described in the Syntax section. If GEMSTONE_NRS_ALL defines a value for the desired field, that value is used in place of the system default. (There can be no meaningful default value for "resource name.")

A GemStone utility picks up the value of GEMSTONE_NRS_ALL as it is defined when the utility is started. Subsequent changes to the environment variable are not reflected in the behavior of an already-running utility.

When a client utility submits a request to a NetLDI, the utility uses its own defaults and those gleaned from its environment to build the NRS. After the NRS is submitted to it, the NetLDI then applies additional defaults if needed. Values submitted by the client utility take precedence over those provided by the NetLDI.

B.3 Notation

Terminal symbols are printed in boldface. They appear in a network resource string as written:

#server

Nonterminal symbols are printed in italics. They are defined in terms of terminal symbols and other nonterminal symbols:

```
username ::= nrs-identifier
```

Items enclosed in square brackets are optional. When they appear, they can appear only one time:

```
address-modifier ::= [protocol] [@ node]
```

Items enclosed in curly braces are also optional. When they appear, they can appear more than once:

nrs-header ::= ! [address-modifier] {keyword-modifier} !

April 2008

GemStone Systems, Inc.

```
protocol ::= (tcp | serial | default)
```

B.4 Syntax

nrs ::= [nrs-header] nrs-body

where:

nrs-header ::= ! [address-modifier] {keyword-modifier} [resource-modifier]!

All modifiers are optional, and defaults apply if a modifier is omitted. The value of an environment variable can be placed in an NRS by preceding the name of the variable with "\$". If the name needs to be followed by alphanumeric text, then it can be bracketed by "{" and "}". If an environment variable named foo exists, then either of the following will cause it to be expanded: foo or f(foo). Environment variables are only expanded in the *nrs-header*. The *nrs-body* is never parsed.

```
address-modifier ::= [protocol] [@ node]
```

Specifies where the network resource is.

protocol ::= (tcp | serial | default)

Supports heterogeneous connections by predicating address on a network type. If no protocol is specified, GCI_NET_DEFAULT_PROTOCOL is used. On UNIX hosts, this default is **tcp**.

node ::= *nrs-identifier*

If no node is specified, the current machine's network node name is used. The identifier may also be an Internet-style numeric address. For example:

!tcp@120.0.0.4#server!cornerstone

nrs-identifier ::= identifier

Identifiers are runs of characters; the special characters !, #, \$, @, $^$ and white space (blank, tab, newline) must be preceded by a " $^$ ". Identifiers are words in the UNIX sense.

keyword-modifier ::= (*authorization-modifier* | *environment-modifier*)

Keyword modifiers may be given in any order. If a keyword modifier is specified more than once, the latter replaces the former. If a keyword modifier takes an argument, then the keyword may be separated from the argument by a space or a colon.

GemStone Systems, Inc.

April 2008

#krb specifies that kerberos authentication is to be used instead of a user name and password.

username ::= *nrs-identifier*

If no user name is specified, the default is the current user. (See the earlier discussion of *nrs-identifier*.)

password ::= *nrs-identifier*

If no password is specified, the system will try to obtain it from the user's .netrc file. (See the earlier discussion of *nrs-identifier*.)

environment-modifier ::= (**#netldi** | **#dir** | **#log**) [:] nrs-identifier

#netldi causes the named NetLDI to be used to service the request. If no NetLDI is specified, the default is netldi63. When you specify the **#netldi** option, the *nrs-identifier* (page B-418) is either the name of a NetLDI service or the port number at which a NetLDI is running.

#dir sets the default directory of the network resource. It has no effect if the resource already exists. If a directory is not set, the pattern "%H" (defined below) is used. (See the earlier discussion of *nrs-identifier*.)

#log sets the name of the log file of the network resource. It has no effect if the resource already exists. If the log name is a relative path, it is relative to the working directory. If a log name is not set, the pattern "%N%P%M.log" (defined below) is used. (See the earlier discussion of *nrs-identifier*.)

The argument to **#dir** or **#log** can contain patterns that are expanded in the context of the created resource. The following patterns are supported:

- %H home directory
- %M machine's network node name
- %N executable's base name
- %P process pid
- %U user name
- %% %

GemStone Systems, Inc.

#server directs the NetLDI to search for the network address of a server, such as a Stone or another NetLDI. If successful, it returns the address. The *nrs-body* is a network server name. A successful lookup means only that the service has been defined; it does not indicate whether the service is currently running. A new process will not be started. (Authorization is needed only if the NetLDI is on a remote node and is running in secure mode.)

#task starts a new Gem. The *nrs-body* is a NetLDI service name (such as "gemnetobject"), followed by arguments to the command line. The NetLDI creates the named service by looking first for an entry in \$GEMSTONE/bin/services.dat, and then in the user's home directory for an executable having that name. The NetLDI returns the network address of the service. (Authorization is needed to create a new process unless the NetLDI is in guest mode.) The **#task** resource modifier is also used internally to create page servers.

#dbf is used to access a database file. The *nrs-body* is the file spec of a GemStone database file. The NetLDI creates a page server on the given node to access the database and returns the network address of the page server. (Authorization is needed unless the NetLDI is in guest mode).

#spawn is used internally to start the garbage-collection Gem process.

#monitor is used internally to start up a shared page cache monitor.

#file means the *nrs-body* is the file spec of a file on the given host (not currently implemented).

nrs-body ::= unformatted text, to end of string

The *nrs-body* is interpreted according to the context established by the *resource-modifier*. No extended identifier expansion is done in the *nrs-body*, and no special escapes are needed.

GemStone Systems, Inc.

Appendix Linking to Static User Action Code

Shared libraries on UNIX platforms cannot link to non-shared code, which creates a problem if a user action needs to call code in a static library and no equivalent shared library is available. For this reason, GemBuilder provides a way to link nonshared code into a custom Gem. Static linking requires that all entry points be resolved at link time. You must have a C development environment, and if you create an RPC product, you must ship the libraries with it.

C.1 Creating the Custom Gem

A Gem is customized if you have defined user actions that it can execute in its own process. To produce a custom Gem with static user action functions, complete the following steps:

Step 1. Modify the user action code.

The static user action code must define **StaticUserActionInit**, which will be called by the Gem the static code is linked into, and the code must include the files staticua.hf and gci.hf. Define **StaticUserActionInit** in exactly the same way as GCIUSER_ACTION_INIT_DEF (see Example 3.1 on page 3-45). Include gciuser.hf also, if you wish to use the GCI_DECLARE_ACTION macro.

April 2008

GemStone Systems, Inc.

Step 2. Test the static user action code.

You can implement your own Topaz to test the code. Use the **GciLoadUserActionLibrary** function to implement your version of the Topaz **loadua** command. To use a custom Topaz, just execute it.

Step 3. Link the static code into a custom Gem.

Once the code is compiled, you can create a custom Gem by linking your user action code with gemrpcobj.o, which contains the object code for an RPC Gem.

Each command line illustrates how to link a set of user actions for a Gem. The link step produces a custom Gem executable named *usrgem*.

Solaris (Sun):

```
$ CC -xildoff -i usract.o $GEMSTONE/lib/gciualib.o
GEMSTONE/lib/gemrpcobj.o -B dynamic -lc -lpthread -ldl
-lrt -lsocket -lnsl -lm -o usrgem -lCrun -lpthread
-B static -lstdc++ -lgcc_eh
```

AIX (IBM):

```
$ /usr/vac/bin/xlc_r -Wl,-bbigtoc,-bmaxdata:0xD0000000/dsa
usract.o $GEMSTONE/lib/gciualib.o $GEMSTONE/lib/gemrpcobj.o
-L/usr/lib/threads -lpthreads -lm -lc_r -ldl
-Wl,-bstatic,-bh:0 -lstdc++ -lsupc++ -lgcc -lgcc_eh
-lgcc_s -o usrgem
```

Linux:

\$ g++ usract.o \$GEMSTONE/lib/gciualib.o \$GEMSTONE/lib/gemrpcobj.o
 -Wl,-Bdynamic,--allow-multiple-definition,--warn-once
 -lpthread -lcrypt -ldl -lc -lm -lrt -o usrgem

C.2 Deploying Static User Actions for Custom Gems

This section describes how to make static user actions available to custom RPC Gem processes at run time. A linked Gem has the same user actions available as does the application with which it is linked.

422

GemStone Systems, Inc.

How GemStone Starts Gem Processes

When an application logs in to GemStone, an RPC Gem process must be started for the GemStone session, unless it is the first GemStone login from a linked application. (One Gem is already running in the application process in that case.) The application calls the **GciLogin** function. GemBuilder then sends a network resource string (NRS) to the NetLDI process on the machine where the RPC Gem process is to be created. The NRS tells the NetLDI everything it needs to know in order to start the Gem process.

An RPC Gem is a GemStone service. The NRS specifies at least the service name of the RPC Gem. It can also supply more information to govern the operation of the process. Consult Appendix B, "Network Resource String Syntax," for details.

To make the custom Gem available to any application user, it is generally necessary to define a new service name in the GemStone services file in a shared GemStone installation. Then either the application or application user must specify that service name as the default for starting Gems.

A custom Gem requires a specially-linked executable file. The new GemStone service generally runs the executable file from a special script that sets the execution environment.

By default, GemBuilder starts RPC Gems by sending an NRS with just the default service name, gemnetobject. If the GEMSTONE_NRS_ALL environment variable is set in the application process, its value overrides the GemStone default. The application programmer can override these values by calling **GciSetNet**. Such means can be used to specify different settings for the gemnetobject service, or to specify a different service altogether. They can also supply a different (non-GemStone) default for the application. **GciSetNet** can also be used to specify the NRS for RPC Gems directly based upon user input.¹

When GemBuilder asks the NetLDI to start an RPC Gem process, the NetLDI reads the GemStone services file. This file, named services.dat, is found in the GemStone bin directory. The file associates a service name with an executable file to be run when the service is requested. Each service name in the file must be unique, but more than one service name can be associated with a single executable file. The NetLDI executes the file associated with the service name to start the new process.

April 2008

GemStone Systems, Inc.

^{1.} Topaz sets its RPC Gem NRS from user input with the **set gemnetid** command. GemBuilder for Smalltalk sets the RPC Gem NRS when you add or edit the Gem service of a session entry from the GemStone Session Browser.

For more details on placing custom Gems into your GemStone installation, please see your *System Administration Guide for GemStone/S*.

Starting a Private Custom Gem Under UNIX

Assume that you have built (linked) a custom Gem, *usrgem*, and have placed it in the directory *usrgemdir*. Assume also that the user actions that it contains have already been debugged. You should not run this configuration with user actions that have not been debugged (see "Risk of Database Corruption" on page 4-61 for details). To use *usrgem* yourself, but without allowing others to use it for now, perform the following steps:

- Step 1. Select a name for a script that will execute the custom Gem while it remains private. Be sure that the name does not match any entry in the GemStone services file, \$GEMSTONE/bin/services.dat. We will call this script run_usrgem for the purposes of this procedure.
- **Step 2.** Determine which shell you wish to use for *run_usrgem*. GemStone recommends using the Bourne shell unless your standard environment is C shell and you also wish the user actions to depend on environment variables. Copy the appropriate GemStone script to your home directory:

For Bourne shell:

\$ cp \$GEMSTONE/sys/gemnetobject \$HOME/run_usrgem

For C shell:

\$ cp \$GEMSTONE/sys/gemnetobjcsh \$HOME/run_usrgem

Step 3. Modify run_usrgem.

- □ Modify the line that defines the script's **gemname** variable. Set its value to *usrgem*.
- □ Modify the line that defines the script's **gemdir** variable. Set its value to *usrgemdir*.
- Find the lines that define the script's systemConfig and exeConfig variables. If you wish to specify custom GemStone configuration files for the custom Gem, modify the appropriate line(s) accordingly.

The Gem service name associated with the private *usrgem* is now *run_usrgem*, because the script of that name is in your home directory. To run the custom Gem, supply its service name (NRS) as the application requires. From Topaz, you can

GemStone Systems, Inc.

April 2008

use the **set gemnetid** command. If you are using GemBuilder for Smalltalk, add or edit the Gem service of a session entry from the GemStone Session Browser.

C.3 Name Conflicts with Dynamic User Actions

When user actions are installed in a process, they are given a name by which GemBuilder refers to them. These names must be unique. In case of a name conflict, a static user action in a custom Gem always takes precedence. If the custom Gem attempts to dynamically load a user action library containing a user action with the same name as one the Gem's static user actions, the load operation fails. If an application attempts to load a user action library with a user action by the same name as one of the Gem's static user actions, the load operation succeeds, but the application user action with the conflicting name is ignored. The static Gem user action is always used.

GemStone Systems, Inc.

426

- |

GemStone Systems, Inc.

Appendix **D** *GemStone C Statistics Interface*

This appendix describes the GemStone C Statistics Interface (GCSI), a library of functions that allow your C application to collect GemStone statistics directly from the shared page cache without starting a database session.

The GCSI inteface is available on UNIX and Linux platforms only.

D.1 Developing a GCSI Application

The command lines in this appendix assume that you have set the GEMSTONE environment variable to your GemStone installation directory.

Required Header Files

Your GCSI program must include the following header files:

- \$GEMSTONE/include/shrpcstats.ht Defines all cache statistics. (For a list of cache statistics, refer to the "Monitoring GemStone" chapter of the *System Administration Guide for GemStone/S.*)
- \$GEMSTONE/include/gcsi.hf Prototypes for all GCSI functions.
- \$GEMSTONE/include/gcsierr.ht GCSI error numbers.

April 2008

GemStone Systems, Inc.

Your program must define a main() function somewhere.

The GCSI Shared Library

GemStone provides a shared library, \$GEMSTONE/lib/libgcsi63.so, that your program will load at runtime.

• Make sure that \$GEMSTONE/lib is included in your LD_LIBRARY_PATH environment variable, so that the runtime loader can find the GCSI library. For example:

export LD_LIBRARY_PATH=\$GEMSTONE/lib:\$LD_LIBRARY_PATH

• \$GEMSTONE/lib/libgcsi63.so is a multi-threaded library, so your program must also be compiled and linked as a multi-threaded program.

Compiling and Linking

The \$GEMSTONE/examples directory includes the sample GCSI program gsstat.cc, along with a set of sample makefiles that show how to compile the sample GCSI program, using the compilers that are used to build the GemStone product.

NOTE It may still be possible to build your program with another compiler (such as g++), so long as you specify the appropriate flags to enable multi-threading.

Whenever you upgrade to a new GemStone version, you must re-compile and relink all your GCSI programs. This is because the internal structure of the shared cache may change from version to version. Assuming you've created a makefile, all you should need to do is change \$GEMSTONE and rebuild.

Connecting to the Shared Page Cache

The GCSI library allows your program to connect to a single GemStone shared page cache. Once the connection is made, a thread is started to monitor the cache and disconnect from it if the cache monitor process dies. This thread is needed to prevent your program from "holding on" to the shared cache after all other processes have detached from it. In this way, your program can safely sleep for a long time without preventing the operating system from freeing and recycling shared memory should the Stone be unexpectedly shut down.

D-428

GemStone Systems, Inc.

The Sample Program

The sample program gsstat.cc (in \$GEMSTONE/examples) monitors a running GemStone repository by printing out a set of statistics at a regular interval that you specify. The program prints the following statistics:

- Sess TotalSessionsCount; the total number of sessions currently logged in to the system.
- CR CommitRecordCount; the number of outstanding commit records that are currently being maintained by the system.
- PNR PagesNeedReclaimSize; the amount of reclamation work that is pending, that is, the backlog waiting for the GcGem reclaim task.
- PD PossibleDeadSize; the number of objects previously marked as dereferenced in the repository, but for which sessions currently in a transaction might have created a reference in their object space.
- DNR DeadNotReclaimedSize; the number of objects that have been determined to be dead (current sessions have indicated they do not have a reference to these objects) but have not yet been reclaimed.
- FP The number of free pages in the Stone.
- OCS OldestCrSession; the session ID of the session referencing the oldest commit record. Prints 0 if the oldest commit record is not referenced by any session, or if there is only one commit record.
- FF FreeFrameCount; the number of unused page frames in the shared page cache.

To invoke gsstat, supply the name of a running Stone (or shared page cache, if running on a Gem server) and a time interval in seconds. For example:

```
% gsstat myStone 2
```

To stop the gsstat program and detach from the cache, issue a CTRL-C.

D.2 GCSI Data Types

The following C types are used by GCSI functions. The file shrpcstats.ht defines each of the GCSI types (shown in capital letters below). That file is in the \$GEMSTONE/include directory.

ShrPcMonStatSType

Shared page cache monitor statistics.

April 2008

GemStone Systems, Inc.

ShrPcStnStatSType

Stone statistics.

ShrPcPgsvrStatSType

Page server statistics.

ShrPcGemStatSType

Gem session statistics.

ShrPcStatUnion

The union of all four statistics structured types: shared page cache monitor, page server, Stone, and Gem.

ShrPcCommonStatSType

Common statistics collected for all processes attached to the shared cache.

The Structure for Representing the GCSI Function Result

The structured type **GcsiResultSType** provides a C representation of the result of executing a GCSI function. This structure contains the following fields:

typedef struct {		
signed int	processId;	
signed int	sessionId;	
ShrPcCommonStatST	ype cmn;	
union ShrPcStatUn	ion u;	
<pre>ShrPcStatsSType;</pre>		
class GcsiResultSTy	ре {	
public:		
char	<pre>vsdName[SHRPC_PROC_NAME_SIZE + 1];</pre>	
unsigned int	statType;	
ShrPcStatsSType	stats;	
};		

D-430

GemStone Systems, Inc.

In addition, a set of C mnemonics support representation of the count of each process-specific structured type.

```
#define COMMON_STAT_COUNT
(sizeof(ShrPcCommonStatSType)/sizeof(int))
#define SHRPC_STAT_COUNT
(sizeof(ShrPcMonStatSType)/sizeof(int) + \
COMMON_STAT_COUNT)
#define GEM_STAT_COUNT
(sizeof(ShrPcGemStatSType)/sizeof(int) + \
COMMON_STAT_COUNT)
#define PGSVR_STAT_COUNT
(sizeof(ShrPcPgsvrStatSType)/sizeof(int) + \
COMMON_STAT_COUNT)
#define STN_STAT_COUNT
(sizeof(ShrPcStnStatSType)/sizeof(int) + \
COMMON_STAT_COUNT)
```

GemStone Systems, Inc.

GcsiAllStatsForMask

Get all cache statistics for a specified set of processes.

Syntax

<pre>int GcsiAllStatsForMask(mask, result, resultSize);</pre>		
unsigned int	mask;	
GcsiResultSType *	result;	
int *	resultSize;	

Input Arguments

mask	Indicates what types of processes to collect statistics for.
result	Address of an array of kind GcsiResultSType where statistics will be
	stored.
resultSize	Pointer to an integer that indicates the size of the result in elements (not bytes). On return, indicates the number of that were stored into <i>result</i> . Indicates the maximum number of processes for which statistics can be returned.

Return Value

Returns 0 if successful; otherwise returns an error code, as defined in gcsierr.ht.

Example

Mask bits should be set by a bitwise OR of the desired process types. For example, to get statistics for the stone and Shared Page Cache Monitor:

unsigned int mask = SHRPC_MONITOR | SHRPC_STONE;

D-432

GemStone Systems, Inc.

GcsiAttachSharedCache

Attach to the specified shared page cache.

Syntax

<pre>int GcsiAttachSharedCache(fullCacheName, errBuf, errBufSize);</pre>		
const char *	fullCacheName;	
char *	errBuf;	
size_t	errBufSize;	

Input Arguments

fullCacheName	Full name of the shared page cache, in the format
	stoneName@stoneHostIpAddress. To determine the full name of the
	shared cache, use the gslist -x utility.
errBuf	A buffer that will contain a string describing an error.
errBufSize	Size (in bytes) of <i>errBuf</i> .

Return Value

Returns 0 if successful; otherwise returns an error code, as defined in gcsierr.ht.

See Also

GcsiAttachSharedCacheForStone, page 434 GcsiDetachSharedCache, page 435

GemStone Systems, Inc.

GcsiAttachSharedCacheForStone

Attaches this process to the specified shared page cache.

Syntax

<pre>int GcsiAttachSharedCacheForStone(stoneName, errBuf, errBufSize);</pre>		
const char *	stoneName;	
char *	errBuf,	
size_t	errBufSize;	

Input Arguments

stoneName	Name of the Stone process.
errBuf	A buffer that will contain a string describing an error.
errBufSize	Size (in bytes) of <i>errBuf</i> .

Return Value

Returns 0 if successful; otherwise returns an error code, as defined in gcsierr.ht.

Description

This function assumes that the cache name is <stoneName>@<thisIpAddress> where thisIpAddress is the IP address of the local machine. This function may fail if the host is multi-homed (has more than one network interface). In that case, use GcsiAttachSharedCache (page 433) to specify the full name of the shared cache.

See Also

GcsiAttachSharedCache, page 433 GcsiDetachSharedCache, page 435

D-434

GemStone Systems, Inc.

GcsiDetachSharedCache

Detach from the shared page cache.

Syntax

int GcsiDetachSharedCache (void);

Return Value

Returns 0 if successful; otherwise returns an error code, as defined in gcsierr.ht.

See Also

GcsiAttachSharedCache, page 433 GcsiAttachSharedCacheForStone, page 434

GemStone Systems, Inc.

GcsiFetchMaxProcessesInCache

Return the maximum number of processes that can be attached to this shared cache at any instant. The result may be used to allocate memory for a calls to the GcsiFetchStatsForAll* family of functions.

Syntax

int GcsiFetchMaxProcessesInCache(maxProcesses);
 int * maxProcesses;

Input Arguments

maxProcesses The maximum number of processes that can be attached to this shared cache at any instant.

Return Value

Returns 0 if successful; otherwise returns an error code, as defined in gcsierr.ht.

D-436

GemStone Systems, Inc.

Gcsilnit

Initialize the library. This function must be called before all other GCSI functions.

Syntax

GcsiInit(void);

GemStone Systems, Inc.

GcsiShrPcMonStatAtOffset

Get the SPC monitor cache statistic at the given byte offset within the ShrPcMonStatSType structure type.

Syntax

Input Arguments

byteOffsetOffset (in bytes) of the desired statistic in the ShrPcStatUnion type.statValue of the requested statistic.

Return Value

Returns 0 if successful; otherwise returns an error code, as defined in gcsierr.ht.

See Also

GcsiStnStatAtOffset, page 439

D-438

GemStone Systems, Inc.

GcsiStnStatAtOffset

Get the Stone cache statistic at the given byte offset within the ShrPcStnStatSType structure type.

Syntax

int GcsiStnStatAtOffset(*byteOffset, stat*); size_t *byteOffset*; unsigned int * *stat*;

Input Arguments

byteOffset	Offset (in bytes) of the desired statistic in the ShrPcStatUnion type.
stat	Value of the requested statistic.

Return Value

Returns 0 if successful; otherwise returns an error code, as defined in gcsierr.ht.

See Also

GcsiInit, page 437

GemStone Systems, Inc.

GcsiStatsForGemSessionId

Get the cache statistics for the given Gem session id.

Syntax

<pre>int GcsiStatsForGemSessionId(sessionId, result);</pre>		
int	sessionId;	
GcsiResultSType *	result;	

Input Arguments

sessionId	Session ID of the Gem for which statistics are requested.
result	Pointer to a GcsiResultSType structure.

Return Value

Returns 0 if successful; otherwise returns an error code, as defined in gcsierr.ht.

See Also

GcsiStatsForGemSessionWithName, page 441 GcsiStatsForPgsvrSessionId, page 442 GcsiStatsForProcessId, page 443 GcsiStatsForShrPcMon, page 444 GcsiStatsForStone, page 445

D-440

GemStone Systems, Inc.

GcsiStatsForGemSessionWithName

Get the cache statistics for the first Gem in the cache with the given cache name.

Syntax

int GcsiStatsForGemSessionWithName(gemName, result);
 char * gemName;
 GcsiResultSType * result;

Input Arguments

gemName	The case-sensitive name of the Gem for which statistics are
	requested.
result	Pointer to a GcsiResultSType structure.

Return Value

Returns 0 if successful; otherwise returns an error code, as defined in gcsierr.ht.

See Also

GcsiStnStatAtOffset, page 439 GcsiStatsForPgsvrSessionId, page 442 GcsiStatsForProcessId, page 443 GcsiStatsForShrPcMon, page 444 GcsiStatsForStone, page 445

GemStone Systems, Inc.

GcsiStatsForPgsvrSessionId

Get the cache statistics for the given page server with the given session id. Remote Gems have page servers on the Stone's cache that assume the same session ID as the remote Gem.

Syntax

<pre>int GcsiStatsForPgsvrSessionId(sessionId, result);</pre>		
int	sessionId;	
GcsiResultSType *	result;	

Input Arguments

sessionId	Session ID of the page server for which statistics are requested.
result	Pointer to a GcsiResultSType structure.

Return Value

Returns 0 if successful; otherwise returns an error code, as defined in gcsierr.ht.

See Also

GcsiStatsForGemSessionId, page 440 GcsiStatsForGemSessionWithName, page 441 GcsiStatsForProcessId, page 443 GcsiStatsForShrPcMon, page 444 GcsiStatsForStone, page 445

D-442

GemStone Systems, Inc.

GcsiStatsForProcessId

Get the cache statistics for the given process ID.

Syntax

int GcsiStatsForProcessId(*pid*, *result*); int *pid*; GcsiResultSType * *result*;

Input Arguments

pid	Process ID for which statistics are requested.
result	Pointer to a GcsiResultSType structure.

Return Value

Returns 0 if successful; otherwise returns an error code, as defined in gcsierr.ht.

See Also

GcsiStatsForGemSessionId, page 440 GcsiStatsForGemSessionWithName, page 441 GcsiStatsForPgsvrSessionId, page 442 GcsiStatsForShrPcMon, page 444 GcsiStatsForStone, page 445

GemStone Systems, Inc.

GcsiStatsForShrPcMon

Get the cache statistics for the shared page cache monitor process for this shared page cache.

Syntax

int GcsiStatsForShrPcMon(result);
 GcsiResultSType * result;

Input Arguments

result

Pointer to a GcsiResultSType structure.

Return Value

Returns 0 if successful; otherwise returns an error code, as defined in gcsierr.ht.

See Also

GcsiInit, page 437 GcsiStatsForGemSessionId, page 440 GcsiStatsForGemSessionWithName, page 441 GcsiStatsForPgsvrSessionId, page 442 GcsiStatsForProcessId, page 443 GcsiStatsForStone, page 445

D-444

GemStone Systems, Inc.

GcsiStatsForStone

Get the cache statistics for the Stone if there is a Stone attached to this shared page cache.

Syntax

int GcsiStatsForStone(result);
 GcsiResultSType * result;

Input Arguments

result

Pointer to a GcsiResultSType structure.

Return Value

Returns 0 if successful; otherwise returns an error code, as defined in gcsierr.ht.

See Also

GcsiStnStatAtOffset, page 439 GcsiStatsForGemSessionId, page 440 GcsiStatsForGemSessionWithName, page 441 GcsiStatsForPgsvrSessionId, page 442 GcsiStatsForProcessId, page 443 GcsiStatsForStone, page 445

GemStone Systems, Inc.

GCSI Errors

The following errors are defined for the GemStone C Statistics Interface.

Table 1 GCSI Errors

Error Name	Definition
GCSI_SUCCESS	The requested operation was successful.
GCSI_ERR_NO_INIT	GcsiInit() must be called before any other Gcsi functions.
GCSI_ERR_CACHE_ALREADY_ATTACHED	The requested shared cache is already attached.
GCSI_ERR_NOT_FOUND	The requested session or process was not found.
GCSI_ERR_BAD_ARG	An invalid argument was passed to a Gcsi function.
GCSI_ERR_CACHE_CONNECTION_SEVERED	The connection to the shared cache was lost.
GCSI_ERR_NO_STONE	Stone statistics were requested on a cache with no stone process.
GCSI_ERR_CACHE_NOT_ATTACHED	No shared page cache is currently attached.
GCSI_ERR_NO_MORE_HANDLES	The maximum number of shared caches are attached.
GCSI_ERR_CACHE_ATTACH_FAILED	The attempt to attach the shared cache has failed.
GCSI_ERR_WATCHER_THREAD_FAILED	The cache watcher thread could not be started.
GCSI_ERR_CACHE_WRONG_VERSION	The shared cache version does not match that of the libgcsixx.so library.

D-446

- |

GemStone Systems, Inc.

Index

Α

aborting transactions 7 adding OOPs to an NSC 20, 85, 86 alignment of traversal buffer 91, 269 application binding 37 improving performance 22, 25, 32, 172, 226, 247, 255, 260, 322, 323, 373, 378, 382, 397 linking 2 application user action 51 application user actions 42 authorization traversal 400 violation, what to do 7

В

binding to GemBuilder 37

April 2008

boolean

converting to an object 96 represented as a special object 9

byte object fetching bytes from 17, 148, 150 fetching the size 161, 177 implementation type 17, 163 storing bytes in 18, 352, 354, 356

С

C mnemonic sizes and offsets into objects 74 C types defined for GemBuilder functions 74, 75 call stack clearing 30, 109 calling the virtual machine 116, 137, 141, 143, 235, 239, 241, 243, 249, 299, 339 user actions from GemStone 49

GemStone Systems, Inc.

changed object, and re-reading 89, 98 changing class definitions 15 character converting to an object 100 instance defined in GemStone 414 represented as a special object 9 checking for GemBuilder errors 29, 135 clamped object traversal 104, 211, 232 class compiling methods 3, 106 fetching an object's 17, 154 modifying 15 object report 186 clearing the call stack 30 cluster bucket mnemonic for category 414 committing transactions 6, 115, 234 compiling applications 59 C code 58 class methods 3, 106 instance methods 3, 204 methods 3, 204 user actions 59 compressing objects 112, 404 concurrency conflict 115, 234 what to do 6 configuration files 203, 204 constraint violation, what to do 7 context call stack 109 error handling 30 of GemStone system 116, 118, 235, 236 continuable error 116, 118, 235, 236 continuing after an error 29, 116, 118, 235, 236 traversal 227, 401 controlling sessions 115, 216, 220, 234, 344 transactions 84, 115, 229, 234

converting between longs and OOPS 133, 286 objects and booleans 96, 282, 283 objects and characters 100, 284, 285 objects and floating point numbers 188, 288 objects and integers 222, 224, 290, 292, 407 path representations 25, 296, 390 special objects and C values 9 creating class methods 106 database objects 3 GemStone sessions 6, 216, 344 instances of a GemStone class 16 objects 21, 268 current session, defined 6 custom Gem executable user action 422

D

debugging function, enabling 126 information, finding 317, 342 use GciRpc 36, 61 user action 50 default directory, host file access 28 login parameter value 202, 344 defining new methods 3 disabling error handlers 342 DLLs 37

Ε

enabling debugging functions 126 error handlers 342 enumerating named instance variables 108, 214

448

GemStone Systems, Inc.

error checking 29, 135 continuing execution after 116, 118, 235, 236 dictionary 8, 414 handling 29, 312, 317, 342 jump buffer 29, 312, 317, 342 mnemonics 74 polling 29, 135 executing code in GemBuilder, advantages over GemStone GemStone 3, 13, 137, 139, 141, 143, 239, 241, 243 advantages over GemBuilder 3 host file access method 28 executing user action 51 export set 31 exporting objects to GemStone 3, 16

F

false, GemStone special object 8, 9, 10, 96, 413 fetching bytes from a byte object 17, 148, 150 class 17, 154 object implementation format 17, 163 object size 161, 177, 184 objects by using paths 25, 172 OOPs from a pointer object 19, 157, 159, 179.182 OOPs from an NSC 20, 168, 170 finding debugging information 317, 342 object reports in a traversal buffer 186 objects in a traversal buffer 24 floating point number as a byte object 18 converting to an object 188 format of an object, fetching 17, 163

G

garbage collection 322, 323 saving and releasing objects 31 GCI_ALIGN (macro) 91 GCI_BOOL_TO_OOP (macro) 96 GCI_CHR_TO_OOP (macro) 100 **GCI DECLARE ACTION 45** GCI IS REPORT CLAMPED (macro) 211 GCI_LONG_IS_SMALL_INT (macro) 221 GCI_LONG_TO_OOP (macro) 224 GCI_LONGJMP and GciPushErrHandler 316 GCI_OOP_IS_BOOL (macro) 279 GCI_OOP_IS_SMALL_INT (macro) 280 GCI_OOP_IS_SPECIAL (macro) 281 GCI_OOP_TO_BOOL (macro) 283 GCI_OOP_TO_CHR (macro) 285 GCI_OOP_TO_LONG (macro) 292 GCI_SETJMP and GciPushErrHandler 316 GCI SIG JMP BUF TYPE and GciPushErrHandler 316 GCI_VALUE_BUFF (macro) 410 GciAbort 84 GciAddOopsToNsc 86 GciAddOopToNsc 85 GciAddSaveObjsToReadSet 88 GciAlteredObjs 89 **GciAppendBytes** 92 **GciAppendChars** 93 GciAppendOops 94 GciBegin 95 GciCallInProgress 27, 97 GciCheckAuth 98 GciClampedTrav 101 GciClampedTraverseObjs 104 GciClassMethodForClass 106 GciClassNamedSize 108 GciClearStack 109 GciCommit 115 GciCompress 112

April 2008

GemStone Systems, Inc.

GciContinue 116 GciContinueWith 118 GciCreateByteObj 120 GciCreateOopObj 122 GciCTimeToDateTime 124 GciDateTimeSType 76 GciDateTimeToCTime 125 GciDbgEstablish 126 GciDirtyObjsInit 128 GciDirtySaveObjs 129 GciEnableSignaledErrors 131 GciEncodedLongToOop 133 GciErr 135 GciErrSType 76 GciExecute 137 GciExecuteFromContext 139 GciExecuteStr 141 GciExecuteStrFromContext 143 GciFetchByte 148 GciFetchBytes 150 GciFetchChars 153 GciFetchClass 154 GciFetchDateTime 156 GciFetchNamedOop 157 GciFetchNamedOops 159 GciFetchNamedSize 161 GciFetchNameOfClass 162 GciFetchObjectInfo 164 GciFetchObjImpl 163 GciFetchObjInfo 166 GciFetchOop 168 GciFetchOops 170 **GciFetchPaths** 172 GciFetchSize 177 GciFetchVaryingOop 179 GciFetchVaryingOops 182 GciFetchVaryingSize 184 GciFindObjRep 186 GciFltToOop 188 GciGetFreeOop 189 GciGetFreeOops 191 GciGetSessionId 193

GciHandleError 197 GciHardBreak 27, 199 GciHiddenSetIncludesOop 200 GciInit 27, 202 GciInitAppName 203 GciInstallUserAction 206 GciInstMethodForClass 204 GciInUserAction 207 GciIsKindOf 208 GciIsKindOfClass 209 GciIsRemote 210 GciIsSubclassOf 212 GciIsSubclassOfClass 213 GciIvNameToIdx 214 GciLnk GciIsRemote 210 Loading 334, 335, 337 object traversal function 36 path access function 36 use only with debugged applications 61 use to enhance performance 36 user action 53 GciLoadUserActionLibrary 216 GciLogin 218 GciLogout 220 GciLongToOop 222 GciMoreTraversal 226 GciNbAbort 229 GciNbBegin 230 GciNbClampedTraverseObjs 232 GciNbCommit 234 GciNbContinue 235 GciNbContinueWith 236 GciNbEnd 237 GciNbExecute 239 GciNbExecuteStr 241 GciNbExecuteStrFromContext 243 GciNbMoreTraversal 247 **GciNbPerform 249** GciNbTraverseObjs 260 GciNewByteObj 262 GciNewCharObj 263

450

GemStone Systems, Inc.

GciNewDateTime 264 GciNewOop 265 GciNewOops 266 GciNewOopUsingObjRep 268 GciNewString 271 GciNewSymbol 272 GciNscIncludesOop 273 GciObjExists 275 GciObjInCollection 276 GciObjInfoSType 77 GciObjRepHdrSType 79 GciObjRepSize 277 GciObjRepSType 78 GciOopToBool 282 GciOopToChr 284 GciOopToEncodedLong 286 GciOopToFlt 288 GciOopToLong 290 GciPathToStr 296 GciPerform 299 GciPerformNoDebug 301 GciPerformSymDbg 303 GciPerformTraverse 307 **GciPollForSignal** 310 GciPopErrJump 312 GciProcessDeferredUpdates 314 **GciProduct** 315 GciPushErrHandler 316 GciPushErrJump 317 GciRaiseException 321 GciReleaseAllOops 322 GciReleaseOops 323 GciRemoveOopFromNsc 325 GciRemoveOopsFromNsc 327 GciReplaceOops 329 GciReplaceVaryingOops 331 GciResolveSymbol 332 GciResolveSymbolObj 333

GciRpc loading 334, 335, 337 multiple GemStone sessions 36 object traversal function 36 path access function 36 use in debugging your application 36 GciRtlIsLoaded 334 GciRtlLoad 335 GciRtlUnLoad 337 GciSaveObis 338 in user actions 44 GciSendMsg 339 GciSessionIsRemote 341 GciSetErrJump 342 GciSetNet 344 GciSetSessionId 347 GciShutdown 350 GciSoftBreak 27, 351 GciStoreByte 352 GciStoreBytes 354 GciStoreBytesInstanceOf 356 GciStoreChars 358 GciStoreIdxOop 360 GciStoreIdxOops 362 GciStoreNamedOop 364 GciStoreNamedOops 366 GciStoreOop 368 GciStoreOops 370 GciStorePaths 373 GciStoreTrav 378 GciStoreTravDo 382 GciStrKeyValueDictAtObj 387 GciStrKeyValueDictAtObjPut 388 GciStrKeyValueDictAtPut 389 GciStrToPath 390 GciSymDictAt 393 GciSymDictAtObj 394 GciSymDictAtObjPut 395 GciSymDictAtPut 396 GciTraverseObjs 397 GciUncompress 404 GciUnsignedLongToOop 407

April 2008

GemStone Systems, Inc.

GCIUSER_ACTION_INIT_DEF 45 GCIUSER_ACTION_SHUTDOWN_DEF 46 GciUserActionInit 45, 408 GciUserActionShutdown 45, 46, 409 GciVersion 412 GCSI compiling and linking 428 connecting to shared page cache 428 data types 429 errors 446 function library 427 sample program explained 429 introduced 428 shared library 428 GcsiAllStatsForMask 432 GcsiAttachSharedCache 433 GcsiDetachSharedCache 435 GcsiFetchMaxProcessesInCache 436 GcsiInit 437 GcsiResultSType 430 GcsiResultSType (structured type) 430 GcsiShrPcMonStatAtOffset 438 GcsiStatsForGemSessionId 440 GcsiStatsForGemSessionWithName 441 GcsiStatsForPgsvrSessionId 442 GcsiStatsForProcessId 443 GcsiStatsForShrPcMon 444 GcsiStatsForStone 445 GcsiStnStatAtOffset 439 GemBuilder libraries 36, 61 library file gcilnk50.* 37 gcirpc50.* 37 loading 334, 335, 337 run-time binding 37 GemRpc, user action 54, 422 GemStone C Statistics Interface, see GCSI 427 GemStone service name 344 GemStone-defined object, making available to applications 8

gssstat.cc, sample GCSI program 428

Η

handling errors 312, 317, 342 hard break 84, 199, 229 defined 14 hidden set 200 host file access, default directory 28 password 344 username 344 host-specific C definition 74

I

implementation of an object fetching 17, 163 object report 104, 186, 232 implementing a user action 43 importing objects from GemStone 3, 16 improving application performance 22, 25, 32, 172, 226, 247, 255, 260, 322, 323, 373, 378, 382, 397 include file (GCI) gci.ht 74 gcioop.ht 413 include file (GemBuilder) flag.ht 74 gci.ht 8 gcicmn.ht 74 gcierr.ht 74 gcioc.ht 74 gcioop.ht 8, 10, 74 gcirtl.hf 74 gcirtl.ht 75 gcirtlm.hf 74 gciuser.hf 75 staticua.hf 75 version.ht 75

452

GemStone Systems, Inc.

incomplete object report 400 indexable instance variable, fetching the value of an object's 182 initializing GemBuilder 5, 202 initiating a GemStone session 216 installing a user action 206 instance GemStone-defined 413 method, compiling 3, 204 variable 18 enumerating for a class 108, 214 integer, converting to an object 222, 224, 407 interrupt GemStone (hard break) 14 handling 14, 27 issuing 14, 84, 199, 229, 351 virtual machine (soft break) 14, 116, 235, 351 invariance, object vs. class 80

J

jump buffer, error handling in GemBuilder 29, 312, 342 jump buffer, error handling in the GemBuilder 317

Κ

kernel class 265, 266 mnemonics 8, 414

L

level traversal 24, 226, 247, 260, 397 library GemBuilder 36, 61 name conflicts 425 run-time loading 47 search 38 static 421 user action 44

April 2008

linkable GemBuilder (GciLnk) GciIsRemote 210 use to enhance performance 36 linking applications 2 applications and user actions 52, 53 loading user action 47 loading GemBuilder 334, 335, 337 logging in to GemStone 6, 216, 344 logging out from GemStone 6, 220 logical access to objects 3, 12 login parameter 216 longjmp, setjmp 29, 317, 342 long-running user actions 32

Μ

macros defined 74 message GemBuilder function 13 sending 12, 249, 299, 339 method calling C functions from 206 compiling 3, 106, 204 mnemonic GemStone error 29, 74 modifying objects directly in C 3, 16 caution 16 multiple GemStone sessions 54 GciRpc 36 switching among 193, 347 multiple objects defining 268 exporting 186, 226, 247, 255, 260, 373, 378, 382, 397 importing 172, 186, 226, 247, 255, 260, 378, 382, 397

GemStone Systems, Inc.

Ν

named instance variable fetching 157, 159 number of 108, 161, 214 pointer object 18 network 344 minimizing traffic 22, 25, 172, 226, 247, 255, 260, 373, 378, 382, 397 node 344 parameter 216, 344 resource string syntax 415 traffic, minimizing 25 nil, GemStone special object 8, 9, 10, 413 node name, network 344 nonblocking functions 26 non-sequenceable collection searching 273 non-sequenceable collection (NSC) 20 adding OOPs to 20, 85, 86 fetching OOPs from 20, 168, 170 fetching the size 161, 177 implementation type 17, 20, 163 removing OOPs from 20, 325, 327 NRS (network resource string) syntax 415 number of an object's instance variables object report 104, 186, 232 number of named instance variables in a class 108 number, converting to an object 188, 222, 224, 407 numeric representation of a path 25, 172, 296, 373, 390

0

object byte implementation type 17 control function 32, 322, 323, 338 converting to boolean 282, 283 character 284, 285 floating-point number 288 integer 290, 292 creating 21, 268 identity 8 importing or exporting multiple 22 mnemonic 8 NSC implementation type 20 pointer implementation type 18 releasing 31, 220, 322, 323 report 104, 186, 226, 232, 247, 255, 260, 268, 378, 382, 397 finding in a traversal buffer 186 incomplete 400 size 277 special objects 400 structure summary 24 traversal buffer 23 word alignment 91 representation in C 3, 16 saving 31 sending messages 249, 299, 339 OOP (object-oriented pointer) adding to an NSC 20, 85, 86 defined 8 fetching from an NSC 20, 168, 170, 179, 182 removing from an NSC 20, 325, 327 searching an NSC for 273 searching for 200 OOP map bloat 32 operating system considerations 27

454

GemStone Systems, Inc.

Ρ

password

run-time loading 47

S

GemStone 216, 344 host 344 path access function, GciLnk 36 function, GciRpc 36 to objects 25, 172, 296, 373, 390 pause message 116, 118, 235, 236 performance, improving application 22, 25, 32, 172, 226, 247, 255, 260, 322, 323, 373, 378, 382, 397 persistence and user action results 43 pointer object fetching OOPs from 19, 157, 159, 179, 182 fetching the size 161, 177 implementation type 17, 18, 163 storing OOPs in 19, 360, 362, 364, 366, 368, 370 polling for GemBuilder errors 29, 135 primitive, user-defined 206 private method, compilation restrictions 106, 204

R

read set 88 transaction 88 reclaiming storage 322, 323 releasing objects 31, 220, 322, 323 remote procedure call GemBuilder (GciRpc) GcilsRemote 210 use in debugging your application 36 removing OOPs from an NSC 20, 325, 327 report, of an object 104, 186, 226, 232, 247, 255, 260, 268, 277, 378, 382, 397 re-reading objects from the database 6 reserved OOP 8 resolving symbols 14, 106, 137, 141, 143, 204, 239, 241, 243 run-time binding GemBuilder 37

saving objects 31 export set 31 scavenging temporary objects 32 schema 2 segment of an object object report 186 sending messages to GemStone objects 3, 12, 249, 299, 339 service name. GemStone 344 session control 5, 216, 220, 344 creating (logging in) 6, 216, 344 current 6 defined 5 finding the current ID number 193 setting the current ID number 347 switching among multiple 193, 347 terminating (logging out) 6, 220 session user action 51 session user actions 42 setjmp, longjmp 29, 317, 342 shared libraries GemBuilder 36 user action 41 SIGIO 27 signal (system function) 27 signal errors 310 size of an object fetching 161, 177 object report 186 size of an object report, calculating 277 SmallInteger represented as a special object 9 soft break 116, 235, 351 defined 14

April 2008

GemStone Systems, Inc.

special object implementation type 17, 163 object report 400 traversal of 400 stack clearing the call 109 starting GemBuilder 5, 202 static user actions 421 statistics, collecting directly from shared page cache 427 stopping GemBuilder 5, 350 storing bytes in a byte object 18, 352, 354, 356 objects by using paths 25, 373 OOPs in a pointer object 19, 360, 362, 364, 366, 368, 370 string as a byte object 17 fetching 17, 148, 150, 153 representation of a path 25, 296, 390 storing 18, 352, 354, 358 structural access 16, 85, 86, 108, 148, 150, 154, 157, 159, 161, 163, 168, 170, 177, 179, 182, 214, 265, 266, 268, 325, 327, 352, 354, 356, 360, 362, 364, 366, 368, 370 function 82 caution when using 82 switching among multiple GemStone sessions 193, 347 symbol as a byte object 17

Т

terminating GemStone sessions 220 testing an application use GciRpc 61 tracing a GemBuilder call while debugging 126

239, 241, 243

resolution 14, 106, 137, 139, 141, 143, 204,

transaction aborting 7, 84, 229 committing 6, 115, 234 control 84, 115, 229, 234 management 89, 98 workspace, creating 216, 344 workspace, terminating 220 traversal 22, 101, 104, 186, 226, 232, 247, 255, 260, 307, 378, 382, 397 buffer 23, 226, 247, 255, 260, 378, 382, 397 finding object reports 24, 186 word alignment 91 clamped object 211 function GciLnk 36 GciRpc 36 inability to continue 227, 401 level 24, 226, 247, 260, 397 special object 400 threshold 104, 226, 232, 247, 255, 260, 378, 382, 397 value buffer 410 word alignment 91 true, GemStone special object 8, 9, 10, 96, 413

U

uncommitted object, releasing 31, 220, 322, 323 uncompressing objects 404 underscore character, private method 106, 204 unnamed instance variable, fetching 179, 182 updating the C representation of database objects 89, 98

GemStone Systems, Inc.

user action application 42, 51 calling from GemStone 49 configurations 51 debugging 50 defined 41 executing 51 implementing 43 include file 75 installation macro defined 75 installation verified 49 installing 206 library 44 linked application 53 loading 47 making results persistent 43 name conflicts 425 **RPC** application 52 run-time loading 47 session 42, 51 static 421 userAction instance method 49 user action libraries 41 user name GemStone 216, 344 host 344 user profile, searching the symbol list in 106, 137, 141, 143, 204, 239, 241, 243 user session creating 216, 344 terminating 220 user, searching the symbol list for 14

object report 186, 226, 247, 255, 260, 268,

378, 382, 397

value of an instance variable, object report

version GemBuilder 412 virtual machine call stack 30 clearing 30, 109 control function 116, 118, 137, 141, 143, 235, 236, 239, 241, 243, 249, 299, 339

W

word alignment 91, 269

April 2008

V

value buffer

traversal 410 word alignment 91

104, 186, 232

GemStone Systems, Inc.

458

- |

GemStone Systems, Inc.